7"OUICK CHANGE STAR STOCK GAR 1 ASPR **CK CHANGE**

0

0

Winters Performance Products, Inc.

6

0

Catalog #WP2 Volume 8

There is no substitute for the best!

All Winters Rears are assembled with light pinion preload and light carrier preload. Winters uses the finest ring & pinions money can buy, assuring you optimum efficiency and reliability.

Some of our most popular options include Lightweight Ring Gears, Gundrilled Pinions, REM® Surface Finish, Soft Lip Viton Seals with Light Springs, Gundrilled Lower Shafts, Aluminum Yokes, Angular Contact Pinion and Carrier Bearings, Thermal Heat Dispersant, Lightweight Differentials and Titanium Bolt Kits just to name a few.

Over 50 years of experience has made us what we are today, the best manufacturer of Quick Change Rears in the world! Our track record speaks for itself! Thanks For Choosing Winters!

EXPORTING WINTERS GOODS CONTRARY TO U.S. EXPORT LAWS IS STRICTLY PROHIBITED.

ORDER POLICY

- Know your customer number.
- Order by part number. Winters will not be responsible for incorrect orders placed by description only.
- Specify shipping instructions otherwise use our discretion.
- Refused orders will have a \$25.00 handling charge and applicable freight charges billed to the customers account.
- Special orders cannot be cancelled after the order is in process.

RETURN POLICY

IMPORTANT: All returns must include a Return Authorization Number (RA#), The issuance of an RA# does not constitute a guarantee of credit or replacement. Credit, refund or replacement will only be issued after an inspection and determination at our discretion. No returns are accepted on special order merchandise, obsolete products, damaged, used or altered merchandise. Returns will not be accepted after six (6) months of date of purchase.

ALL RETURNED MERCHANDISE MUST INCLUDE:

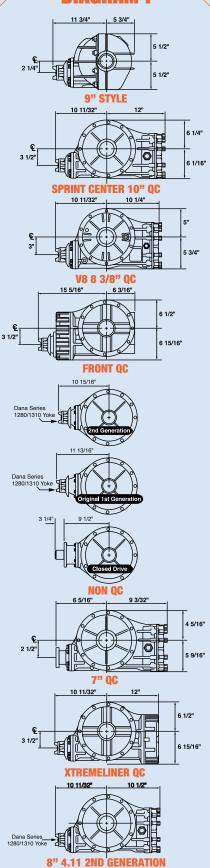
- RA# clearly written on outside of box(s) as well as:
 - Customer number, name and phone number
 - Copy of invoice
 - Written explanation for cause of return
 - Whether the return is for credit, refund or replacement
- Returned merchandise is subject to the following restocking fees (except sellers error):
 - 1 to 90 Days = 15%
 - 91 Days to Six (6) Months = 25%
 - NO RETURNS AFTER SIX (6) MONTHS
- Returns must be freight pre-paid (except sellers error)
- Returned parts must be packaged properly to avoid damage in transit
- SHIPPING DAMAGES MUST BE REPORTED IMMEDIATELY TO YOUR CARRIER
- SHORTAGE CLAIMS MUST BE REPORTED IMMEDIATELY
- SAVE YOUR CARTONS



1580 Trolley Road York, PA 17408 USA Hours 8:30 am to 5:30 pm EST Monday - Friday P 717-764-9844 F 717-764-0617 www.wintersperformance.com

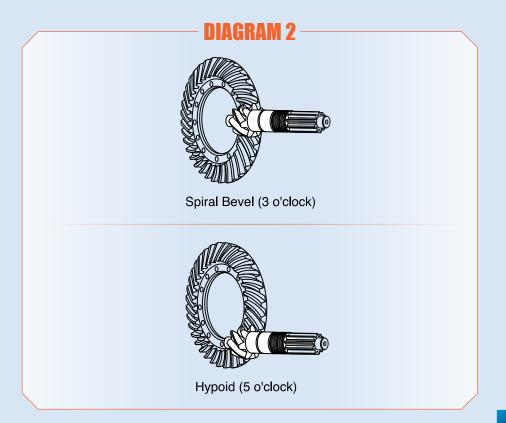
DIAGRAM 1

nge & 9"Rears



Winters manufactures a complete line of Quick Change and 9" Rears (see 9" catalog). With two minute gear changes and over 65 ratios to choose from, the Quick Change obviously has differences. All Winters' Quick Changes use spiral bevel ring & pinions It's the most efficient ring & pinion available.

Pinion placement of a spiral bevel ring & pinion (see diagram 1) uses less power, is more efficient and runs cooler than hypoid type. Hypoid ring & pinions create more sliding action, increasing heat and power loss. Hypoid ring & pinions consume more power than spiral bevel ring & pinions. However, a 9" does not use quick change gears. Adding quick change gears virtually evens these numbers. For example: If your 5:42 ratio 9" hypoid uses 14hp, your 5:42 ratio Quick Change uses 14hp. When you factor in being able to fine tune your ratio, you can see more advantage. Depending on which Quick Change you use, drive shaft height will vary (see diagram 2). However, compared to a 9" rear, these differences should only enhance drive shaft alignment and increase transmission seal life. Weights are comparable. You can expect 110-120 lbs. in a 9" depending on which housing, third member and spool are installed. A Quick Change complete with quick change gears installed varies between 100-115 lbs. A Quick Change may require more clearance than a 9" (see diagram 2). Winters manufactures several different sized Quick Changes. If clearance is a factor, consider our Front Quick Change. This option allows the use of a Quick Change without chassis modification.



Angular Contact Pinion Bearings (Option 8244S-P)

Bearing Information

As an option, Winters builds what is referred to as "low drag rears" by substituting angular contact pinion bearings in place of our standard issue tapered roller pinion bearings. Be aware, angular contact pinion bearings have approximately 20% capacity compared to Winters' tapered roller bearings. Frequent pinion bearing inspection will be required. Inspect pinion end play when changing Quick Change Gears. Grab top pinion shaft to make sure you have no in and out movement. If movement is present, make sure your pinion locknut is tight. Recheck if pinion end play exceeds .004. Replace pinion bearing pack.

Angular Contact Carrier Bearings (Option 8244S-CT)

Considering flywheel and rotating weight, this assembly is the largest moving object inside a Quick Change (standard aluminum spool w/ 10" ring gear weighs 17 lbs). Angular Contact Carrier (Differential) Bearings have similar capacity limitations. However, since the carrier rotates at much slower revolutions per minute, the bearing life is usually satisfactory in all but the highest horsepowered cars. These bearings need to be inspected every 1/2 season. Disassemble rear and inspect for excessive wear or cracking of the brass ball cage. If present, replace bearings and reassemble.

What are the benefits of using Angular Contact Bearings in your new rear?

Roughly 10 In-Lb "less" torque is required to turn the pinion on a new rear with angular contact bearings as compared to an equivalent new rear with standard issue tapered roller bearings. A new standard tapered roller bearing rear will require 30 In-Lb of torque to turn the pinion when you purchase it from the factory. When you race it one or two races, check it for drag. You will find it to be the same as an angular contact equipped rear, the difference being the roller bearings "break in" much like the rings in your engine cylinder. Because tapered roller bearings are "over kill" strength wise, they will carry load almost forever with out failure. The virtue of angular contact bearings is they have very low drag and are at their peak strength when new. In a rear end application they are being stressed to the max, well beyond their designed load carrying capability for durability. Because of the working environment in the rear end, they are over stressed and at some point will need to be replaced.

The bottom line is that durability and reliability are at stake. You decide which is best for your application.

EDM Ring Gear or Lightweight Ring Gear (Option 8202-Ratio)

Although ring and pinion life is not affected, lightweight ring gears have a tendency to work loose. Inspect every 1/2 season. Disassemble rear assembly and retorque ring gear bolts to 60 Ft-Lbs. If you find any ring gear bolts loose, remove bolts, clean and install using Red Loctite. Retorque to 60 Ft-Lbs. If you remove ring gear, make sure you mark the ring gear and carrier. Install at the same location.





WEIGHT SAVING OPTIONS

Compared to Standard 4.86 Rear

OPTION	DESCRIPTION	SAVINGS
8111	4.12 Ring & Pinion	0.65 lbs
8111-8	8" 4.11 Ring & Pinion	3.50 lbs
8111-8S	8" 4.11 Ring & Pinion, Short, 2nd Gen	3.80 lbs
8126	Titanium Thru Bolts	1.35 lbs
8130	Ultralight Aluminum Spool	0.65 lbs
8182B	Aluminum Yoke w/ Stainless Steel Sleeve	1.45 lbs
8184	Gundrilled Lower Shaft	1.30 lbs
8202-412	EDM Ring Gear, 4.12	0.85 lbs
8202-486	EDM Ring Gear, 4.86	0.75 lbs
8202-V8	8" EDM Ring Gear, 4.11	1.25 lbs
8296-412	0.D. 8 7/8" Ring Gear, 4.12	2.10 lbs
8299	Gundrilled Pinion Shaft	0.45 lbs



AAAAA

Aluminum Locker 10"	
Aluminum Locker 8 3/8"	
Angular Contact Bearings	.118
Assembly Options	.102-105
Axle Formulas	.108-112
Axles	.85
Axle Tubes	.54-56, 58
Axle Tubes & Bells	
BBBBB	
Bell Components	.50
Bell & Tube Assemblies	
Bells	
Bell & Tube Thru Bolts	
Brake Lining	
Breathers	
	.4/
CCCCC	07
Caliper Mounting Brackets	
Camber Spec Info	
Center Components	
Center Kits	
Center Sections	.39-40
Differentials	
Differential Components	.31
Dimensional Data	
Drive Flanges	.76-77
Drive Flanges, Wide 5	.70, 75
Drive Line, Dirt Modified	.47
Drive Shaft Components	
Frequently Asked Questions	120
Trequently Asked Questions	. 120
CCCC	
George Charte	97-101
Gear Charts	
Gear Charts Gear Covers	.52-53
Gear Charts Gear Covers Gear Cover Components	.52-53 .51
Gear Charts Gear Covers Gear Cover Components Grease	.52-53 .51
Gear Charts Gear Covers Gear Cover Components Grease	.52-53 .51 .95
Gear Charts Gear Covers Gear Cover Components Grease Hub Accessories, Wide 5	.52-53 .51 .95 .70-71
Gear Charts Gear Covers Gear Cover Components Grease Hub Accessories, Wide 5 Hub Assembly, 2" GN	.52-53 .51 .95 .70-71 .81-82
Gear Charts Gear Covers Gear Cover Components Grease Hub Accessories, Wide 5 Hub Assembly, 2" GN Hub Assembly, 2 1/2" GN	.52-53 .51 .95 .70-71 .81-82 .78
Gear Charts Gear Covers Gear Cover Components Grease Hub Accessories, Wide 5 Hub Assembly, 2" GN Hub Assembly, 2 1/2" GN Hub Assembly, 2 7/8" Wide 5	.52-53 .51 .95 .70-71 .81-82 .78 .73
Gear Charts Gear Covers	.52-53 .51 .95 .70-71 .81-82 .78 .73 .60
Gear Charts	.52-53 .51 .95 .70-71 .81-82 .78 .73 .60 .83
Gear Charts	.52-53 .51 .95 .70-71 .81-82 .78 .73 .60 .83 .80
Gear Charts	.52-53 .51 .95 .70-71 .81-82 .78 .73 .60 .83 .80
Gear Charts	.52-53 .51 .95 .70-71 .81-82 .78 .73 .60 .83 .80 .61
Gear Charts	.52-53 .51 .95 .70-71 .81-82 .78 .73 .60 .83 .80 .61 .79
Gear Charts	.52-53 .51 .95 .70-71 .81-82 .78 .73 .60 .83 .80 .61 .79 .62-69
Gear Charts	.52-53 .51 .95 .70-71 .81-82 .78 .73 .60 .83 .80 .61 .79 .62-69 .72
Gear Charts	.52-53 .51 .95 .70-71 .81-82 .78 .73 .60 .83 .80 .61 .79 .62-69 .72
Gear Charts Gear Covers	.52-53 .51 .95 .70-71 .81-82 .78 .73 .60 .83 .80 .61 .79 .62-69 .72
Gear Charts	.52-53 .51 .95 .70-71 .81-82 .78 .73 .60 .83 .80 .61 .79 .62-69 .72 .119
Gear Charts	.52-53 .51 .95 .70-71 .81-82 .78 .73 .60 .83 .80 .61 .79 .62-69 .72 .119 .29-30
Gear Charts	.52-53 .51 .95 .70-71 .81-82 .73 .60 .83 .80 .61 .79 .62-69 .72 .119 .29-30 .43
Gear Charts	.52-53 .51 .95 .70-71 .81-82 .78 .73 .60 .83 .80 .61 .79 .62-69 .72 .119 .29-30 .43
Gear Charts	.52-53 .51 .95 .70-71 .81-82 .78 .73 .60 .83 .80 .61 .79 .62-69 .72 .119 .29-30 .43 .84
Gear Charts	.52-53 .51 .95 .70-71 .81-82 .78 .73 .60 .83 .80 .61 .79 .62-69 .72 .119 .29-30 .43 .84
Gear Charts	.52-53 .51 .95 .70-71 .81-82 .78 .73 .60 .83 .80 .61 .79 .62-69 .72 .119 .29-30 .43 .84
Gear Charts	.52-53 .51 .95 .70-71 .81-82 .78 .73 .60 .83 .80 .61 .79 .62-69 .72 .119 .29-30 .43 .84 .91
Gear Charts	.52-53 .51 .95 .70-71 .81-82 .78 .73 .60 .83 .80 .61 .79 .62-69 .72 .119 .29-30 .43 .84 .91 .95 .32
Gear Charts	.52-53 .51 .95 .70-71 .81-82 .78 .73 .60 .83 .80 .61 .79 .62-69 .72 .119 .29-30 .43 .84 .91 .95 .32 .46
Gear Charts	.52-53 .51 .95 .70-71 .81-82 .78 .73 .60 .83 .80 .61 .79 .62-69 .72 .119 .29-30 .43 .84 .91 .95 .32 .46 .102
Gear Charts	.52-53 .51 .95 .70-71 .81-82 .78 .73 .60 .83 .80 .61 .79 .62-69 .72 .119 .29-30 .43 .84 .91 .95 .32 .46 .102 .103-105

	00.00
Pedals	
Pedal Components	
Pinion Nut Assembly	38
Pump Assembly	
00000	-
Quick Change Gears	97-101
Quick Change Gear Box, 10 Spline	100
Quick Release	94
Rear, 7" QC	
Rear, 8" 4.11 Ring & Pinion	8-9
Rear, Dirt Modified, 5 on 5" & 5 on 4 3/4"	12-13
Rear, Front 10" QC	14-15
Rear, Heavy Duty 10" QC	10-11
Rear, Mini 8 3/8" Non-QC	
Rear, 10" Non-QC	
Rear, Sprint Center 10" QC	
Rear, V8 8 3/8" QC	20-21
Rear, Xtremeliner 10" QC	
Rear Assembly Options	103-105
Ring & Pinions	
Ring & Pinion Options	102
Ring & Pinion Assemblies	33-37
Ring & Pinion Components	
Rotor Hats	
Rotors	86
SSSS	
Seal Plates	46
Set Up, Closed Tube 10" & 8"	
Set Up, Non-QC 10"	
Set Up, Mini 8 3/8", V8 & 7"	117
Side Bells	40-49
Side Bell Components	50
Side Tubes	54-56, 58
Spindles, 2 7/8" Aluminum Front	54-56, 58 74
	54-56, 58 74
Spindles, 2 7/8" Aluminum Front Spindles, Bolt On	54-56, 58 74 57
Spindles, 2 7/8" Aluminum Front Spindles, Bolt On Spools	54-56, 58 74 57 32
Spindles, 2 7/8" Aluminum Front Spindles, Bolt On Spools Studs	54-56, 58 74 57 32 84
Spindles, 2 7/8" Aluminum Front Spindles, Bolt On Spools	54-56, 58 74 57 32 84
Spindles, 2 7/8" Aluminum Front Spindles, Bolt On Spools Studs Steering Quick Release	54-56, 58 74 57 32 84 94
Spindles, 2 7/8" Aluminum Front Spindles, Bolt On Spools Studs Steering Quick Release T-Nut Kit, Rotors	54-56, 58 74 57 32 84 94 86
Spindles, 2 7/8" Aluminum Front Spindles, Bolt On Spools Studs Steering Quick Release T-Nut Kit, Rotors Technical Information	54-56, 58 74 57 32 84 94 86 108-112, 119
Spindles, 2 7/8" Aluminum Front Spindles, Bolt On Spools Studs Steering Quick Release T-Nut Kit, Rotors Technical Information Thru Bolts, Tube & Bell	54-56, 58 74 32 84 94 86 108-112, 119 59
Spindles, 2 7/8" Aluminum Front Spindles, Bolt On Spools Studs Steering Quick Release T-Nut Kit, Rotors Technical Information Thru Bolts, Tube & Bell Tools	54-56, 58 74 32 84 94 86 108-112, 119 59 95
Spindles, 2 7/8" Aluminum Front Spindles, Bolt On Spools Studs Steering Quick Release T-Nut Kit, Rotors Technical Information Thru Bolts, Tube & Bell Tools	54-56, 58 74 32 84 94 86 108-112, 119 59 95
Spindles, 2 7/8" Aluminum Front Spindles, Bolt On Spools Studs Steering Quick Release T-Nut Kit, Rotors Technical Information Thru Bolts, Tube & Bell Tools Torsion Bars	54-56, 58 74 32 84 94 86 108-112, 119 59 95 95
Spindles, 2 7/8" Aluminum Front Spindles, Bolt On Spools Studs Steering Quick Release T-Nut Kit, Rotors Technical Information Thru Bolts, Tube & Bell Tools Torsion Bars Torsion Stops	54-56, 58 74 32 84 94 86 108-112, 119 59 95 92-93 92
Spindles, 2 7/8" Aluminum Front Spindles, Bolt On Spools Studs Steering Quick Release T-Nut Kit, Rotors Technical Information Thru Bolts, Tube & Bell Tools Torsion Bars Torsion Stops Track Star 10", Differential	54-56, 58 74 32 84 94 86 108-112, 119 59 95 95 92-93 92
Spindles, 2 7/8" Aluminum Front Spindles, Bolt On Spools Studs Steering Quick Release T-Nut Kit, Rotors Technical Information Thru Bolts, Tube & Bell Tools Torsion Bars Torsion Stops Track Star 10", Differential Triple Track 10", Differential	54-56, 58 74 32 84 94 95 95 95 92-93 92 92 92
Spindles, 2 7/8" Aluminum Front Spindles, Bolt On Spools Studs Steering Quick Release T-Nut Kit, Rotors Technical Information Thru Bolts, Tube & Bell Tools Torsion Bars Torsion Bars Torsion Stops Track Star 10", Differential Triple Track 8 3/8", Differential	54-56, 58 74 32 84 94 95 95 95 92-93 92 92 26 27 30
Spindles, 2 7/8" Aluminum Front Spindles, Bolt On Spools Studs Steering Quick Release T-Nut Kit, Rotors Technical Information Thru Bolts, Tube & Bell Tools Torsion Bars Torsion Bars Torsion Stops Track Star 10", Differential Triple Track 10", Differential Triple Track 8 3/8", Differential Tubes	54-56, 58 74 32 84 94 95 95 95 92-93 92 92 26 27 30 54-56, 58
Spindles, 2 7/8" Aluminum Front Spindles, Bolt On Spools Studs Steering Quick Release T-Nut Kit, Rotors Technical Information Thru Bolts, Tube & Bell Torsion Bars Torsion Bars Torsion Stops Track Star 10", Differential Triple Track 10", Differential Triple Track 8 3/8", Differential Tubes & Bells	54-56, 58 74 32 84 94 95 95 95 92-93 92 92 26 27 30 54-56, 58
Spindles, 2 7/8" Aluminum Front Spindles, Bolt On Spools Studs	54-56, 58 74 57 32 84 94 94 95 95 95 92-93 92 26 27 30 59 59
Spindles, 2 7/8" Aluminum Front Spindles, Bolt On Spools Studs	54-56, 58 74 57 32 84 94 94 95 95 95 92-93 92 26 27 30 59 59
Spindles, 2 7/8" Aluminum Front Spindles, Bolt On Spools Studs	54-56, 58 74 57 32 84 94 94 95 95 95 92-93 92 26 27 30 59 59
Spindles, 2 7/8" Aluminum Front Spindles, Bolt On Spools Studs Steering Quick Release T-Nut Kit, Rotors Technical Information Thru Bolts, Tube & Bell Tools Torsion Bars Torsion Bars Torsion Stops Track Star 10", Differential Triple Track 10", Differential Triple Track 8 3/8", Differential Tubes & Bells U-Bolts	54-56, 58 74 32 84 94 95 95 95 92-93 92 26 27 30 54-56, 58 59 59
Spindles, 2 7/8" Aluminum Front Spindles, Bolt On Spools Studs Steering Quick Release T-Nut Kit, Rotors Technical Information Thru Bolts, Tube & Bell Tools Torsion Bars Torsion Bars Torsion Stops Track Star 10", Differential Triple Track 10", Differential Triple Track 8 3/8", Differential Ubes & Bells U-Bolts Wedgelock 8 3/8", Differential	54-56, 58 74 32 84 94 95 95 95 95 92-93 92 26 27 30 54-56, 58 59 45 30
Spindles, 2 7/8" Aluminum Front Spindles, Bolt On Spools Studs	54-56, 58 74 32 84 94 94 95 95 95 92-93 92 26 27 30 54-56, 58 59 45 45 30 84
Spindles, 2 7/8" Aluminum Front Spindles, Bolt On Spools	54-56, 58 74 32 84 94 94 95 95 95 92-93 92 26 27 30 54-56, 58 59 45 30 84 70, 75
Spindles, 2 7/8" Aluminum Front Spindles, Bolt On Spools	54-56, 58 74 32 84 94 94 95 95 95 92-93 92 26 27 30 54-56, 58 59 45 30 84 70, 75 71
Spindles, 2 7/8" Aluminum Front Spindles, Bolt On Spools	54-56, 58 74 32 84 94 94 95 95 95 92-93 92 26 27 30 54-56, 58 59 45 30 84 70, 75 71 28
Spindles, 2 7/8" Aluminum Front Spindles, Bolt On Spools	54-56, 58 74 32 84 94 94 95 95 95 92-93 92 26 27 30 54-56, 58 59 45 30 84 70, 75 71 28 28
Spindles, 2 7/8" Aluminum Front Spindles, Bolt On Spools	54-56, 58 74 32 84 94 94 95 95 95 92-93 92 26 27 30 54-56, 58 59 45 30 84 70, 75 71 28 28
Spindles, 2 7/8" Aluminum Front Spindles, Bolt On	54-56, 58 74 57 32 84 94 94 95 95 95 92-93 92 26 27 30 54-56, 58 59 45 30 84 70, 75 71 28 28 96
Spindles, 2 7/8" Aluminum Front Spindles, Bolt On Spools	54-56, 58 74 57 32 84 94 94 95 95 95 92-93 92 26 27 30 54-56, 58 59 45 30 84 70, 75 71 28 28 96



PUT HEAVY WEIGHT DIRECTLY ON YOUR WHEELS WITH THESE NEW HUBS



Add Option 9161

"Now Available" Solid Aluminum And Magnesium Hubs

Aluminum Hub weighs 19 lbs - 8 ounces Magnesium Hub

weighs 13 lbs - 4 ounces See Pages 62-63 For Hub Part Numbers

1 TON ALUMINUM WIDE 5 TUBE

See page 54 for more details.



GOT FLEX?

-- Stainless Steel Sleeve (P/N 12536) for increased tube life

The larger outside diameter of the One Ton Spindle results in a 50% increase in spindle strength. This drastically reduces spindle flex. The free rolling bearing packs fit all Wide 5 Hub Assemblies.

P/N 12313 Aluminum Wide 5, Specify Length
P/N 12313L Aluminum Wide 5, XL, For Tube Length Longer Than 29"
1 TON Tube Purchased Separately

Option 8140-1TON 1 Piece Aluminum Tubes, 1 Ton Option 1/2 8140-1TON 1 Piece Aluminum Tubes, 1 Ton, One Side Only Complete Rear Assembly Option





All 10" REARS

Will now include the Posi Lock Roller Nose Bearing, 1 peice drop in race and ARP Bolts



2-7/8 Wide 5 Hub Shown with option 9158, Thermal Coating, Lightweight with Hi-lighting See Page 73

HEAVY WALL TUBE

Option 9151-200 2" Tube I.D. (*Adds Approx. 10 lbs. per Side)


Option 9151-175 1-3/4" Tube I.D. (*Adds Approx. 13 lbs. per Side)

Option 9151-150 1-1/2" Tube I.D. (*Adds Approx. 16 lbs. per Side)

Available for Wide 5, 2-1/2" GN and 2" GN Tubes.

When ordering, add option number to tube P/N.

Example: 5145-XXX (Specify Tube Length) + 9151-XXX (Specify Tube I.D.)



*Based off 24" end to end axle tube. Weights will vary depending on length of tube & application.



---- P/N 12751 Spindle Sleeve, 1 Ton Spindle, Wide 5

----- P/N 8434 O'Ring, 1 Ton Spindle Sleeve

----- *P/N 5151-1TON 1 Ton Spindle, Wide 5* 1-31/32-16 Threads

P/N 5145-1TON

Steel Wide 5, Specify Length

Option 9152

1 Piece Steel Tubes, 1 Ton

Option 1/2 9152

1 Piece Steel Tubes,

1 Ton, One Side Only

ARP® RING GEAR BOLT KIT KIT P/N 9381 Option 9147 Installed in Rear



COMING SOON! P/N 9381S P/N 9147S Call for details



2-7/8" 5 ON 5" STEEL TUBE & SPINDLE ASSEMBLY

P/N 3916

2-7/8"- 16 Pitch Thread



(See Page 61)

THE MOST ADVAN ошск сн I ARI F AVAL **GEAR - 12 BO**I

10" Sprint Center


Often imitated, never duplicated! Winters 10" Sprint Center Quick Change is the best of the best! Factory built with the finest materials inside and out. This go to rear is the standard of the industry. Dollar for dollar, pound for pound, no other rear comes close!

Available options provide combinations to suit many applications. Available in magnesium and aluminum. Order closed tube assembly part number with Option 8133 to specify Sprint Center. Every Sprint Center rear is built with Option 8104 Posi-Lock, Option 8143 Pinion Nose Roller Bearing, and Option 8115 31 Spline Aluminum Spool.

ASSEMBLIES

P/N 5063 - 2 1/2" GN P/N 5270 - Wide 5 P/N 6960 - Short Wide 5 P/N 5260 - Baby Grand P/N 5280* - 8 Bolt P/N 6790 - 2" GN P/N 2810 - Super Speedway

DIMENSIONAL DATA



being as friction free.

(Bearings)

OPTIC	Options highlighte are Low Drag Opti	
8106 8110 8111 8126 8133 8133-10-6 8137 8168 81828 8184 8199 81486R 81457 8202-XXX 8208 8218-RP 8218-BRG 8244S-P 8252 8252B 8254-TIM 8264	CENTER OPTIONS Heat Treated Lower Shaft Pump Assembly 4.12 Ring & Pinion Titanium Thrubolts Sprint Center, 10 Bolt Sprint Center, 6 Bolt Heavy Duty Gear Cover Big Bearing Gear Cover Aluminum Drive Yoke HT Gundrilled Lower Shaft Viton Seal, Seal Plate Reverse Rotation 4.86 Ring & Pinion 4.57 Ring & Pinion EDM Ring Gear (specify ratio) Thermal Dispersant Coating REM® Ring & Pinion REM® Bearing (# is per Bearing) Low Drag Brgs, Pinion, Steel Big Brg. Gear Cover w/ Retainers Billet BB Gear Cover w/ Retainers Bearing, Timken [®] , Cup & Cones Gear Cover w/ Pump	811 812 812 812 812 812 812 811 812 811 812 811 811
8268 8275 8298 8299	Solid Seal Plate 1350 Series Yoke Low Drag Carrier Seals Gundrilled Pinion Shaft DIFFERENTIAL OPTIONS	82 82 82 82 82 82 82
8115 8121W 8130	Aluminum Spool (pg. 32) Winters Track (pg. 28) Ultralight Alum. Spool (pg. 32) Spindles not included. See page 57	91 91

*Spindles not included. See page 57.

n Yellow

REARS

Will now include the Posi Lock Roller Nose Bearing, 1 peice drop in race and ARP Bolts

> Options shown in Blue are **Popular Options**

6 BOLT COVER Option 8133-10-6

es not included in rear ass

"ix 'K' to the P/N (Example K5270

171 171L 183 231-01	Aluminum Locker (pg. 29) L. W. Alum. Locker (pg. 29) Aluminum Triple Track (pg. 27) Track Star (pg. 26)
44S-CT	Low Drag Brgs, Differential, Steel
136P 155P 155PM 155PMHD 86P	BELL OPTIONS (pgs. 48-49) Lightweight 4 Rib Bell w/ Insp. Plug Heavy Duty 8 Rib Bell w/ Insp. Plug Lightweight 8 Rib Bell w/ Insp. Plug Heavy Duty 8 Rib Bell, Perm. Mold
253	L. W. 6 Rib Bell w/ Insp. Plug 6 Rib Bell w/ Insp. Plug (for pump use)
	TUBE OPTIONS
31 32* 38	Alum. 8 Bolt Tubes (Thick Flg/Modified) Alum. 8 Bolt Tubes (Thick Flg/Modified) Aluminum Tubes w/ Steel Spindles
<mark>40</mark> 140-1TON 181L 181R 190* 190A*	One Piece Aluminum Tubes Wide 5 Aluminum Tubes, 1 Ton Camber, Specify Up or Down Camber, Specify Up or Down Thin Flanged 8 Bolt Tubes Thin Flanged Aluminum 8 Bolt Tubes
01 213 237 237-8 239** 239** 263** 117 119**	Internal Aluminum Tube Seal 2-1/2" Wide 5 Tubes Tube & Bell Locknut Assy., 4 & 6 Rib Tube & Bell Locknut Assy., 8 Rib 2 7/8" Aluminum Tubes 2 7/8" Steel Tubes 2 7/8" Tubes with Spacers 2 7/8" Tetrad Tubes
**	Order Option 9117 (2-7/8" Spacers)

4.86 Ring & Pinion Standard

Shown with Option 8208, 8252B & 8186P

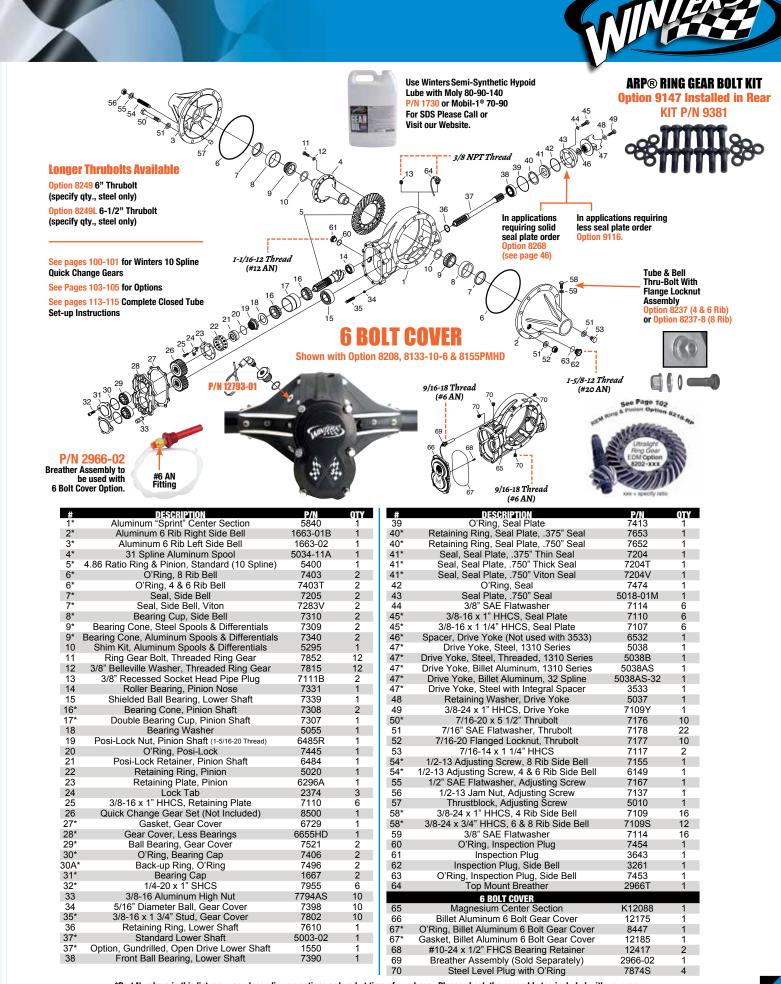
ENHANCED SURFACE FINISH

Rem[®] Process

P/N 8218-RP (Ring & Pinion) P/N 8218-BRG (Bearings)

oks Like Chrome But Better!

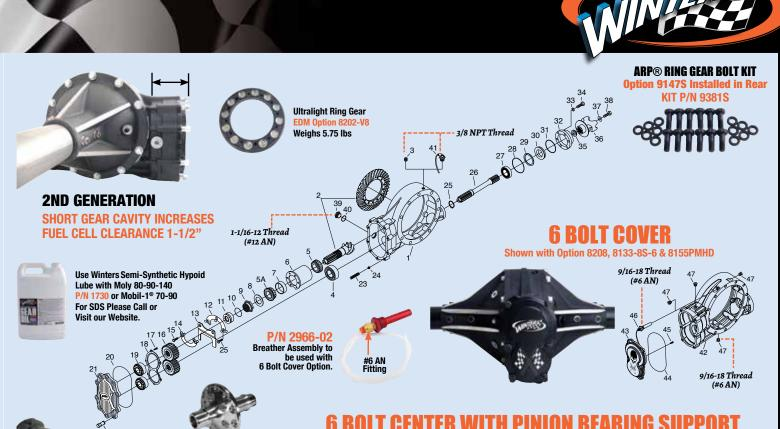
Order Option 9117 (2-7/8" Spacers)



*Part Numbers in this list may vary depending on options ordered at time of purchase. Please check the assembly tag included with your rear.

©2019 Winters Performance Products, Inc. See inside rear cover of catalog or visit web site for limited warranty and venue provision.





n 8299 **Gundrilled Pinion Shaft**



NOTE: Aluminum spool shown is not included in center section kit.

P/N 6170 Aluminum P/N K6170 Magnesium

P/N 5034-11UL on 8130

. Ultralight

Aluminum Spool

The center kit retrofits into all existing full size quick change rears. Use your tubes, side bells and quick change gears and replace your 10" ring gear with our new 8" ring gear, which bolts to your carrier (spool, Trackstar, Locker, etc.). See page 41 for more details.

NION BEARING SUPPORT



Option 9139

The new Full Size Rear with 8" Ring Gear is no longer just for limited horsepower cars! The addition of a Pinion Bearing Support takes this rear to a whole new level. This dedicated Dirt & Asphalt Rear is only available for use with a 31 Spline A luminum Spool. The 6 Bolt Billet Cover is a standard option on this new model. With the exception of being able to use a Differential in this rear, all current options are available. Add option 9145 for No Logo Cover.

#	DESCRIPTION	P/N	ОТУ	#	DESCRIPTION	<u>P/N</u>	ОТУ
1	Aluminum "Sprint" Center Section	4949	1	29*	Retaining Ring, Seal Plate, .375" Seal	7653	1
2*	4.11 Ratio Ring & Pinion, Standard (10 Spline)	65411S	1	29*	Retaining Ring, Seal Plate, .750" Seal	7652	1
3	3/8" Recessed Socket Head Pipe Plug	7111B	2	30*	Seal, Seal Plate, .375" Thin Seal	7204	1
4	Shielded Ball Bearing, Lower Shaft	7339	1	30*	Seal, Seal Plate, .750" Thick Seal	7204T	1
5	Bearing Cone, Pinion Shaft	7308	1	30*	Seal, Seal Plate, .750" Viton Seal	7204V	1
5A	Bearing Cone, Pinion Shaft	7527	1	31	O'Ring, Seal	7474	1
6	Double Bearing Cup, Pinion Shaft	4871-01	1	32	Seal Plate, .750" Seal	5018-01ML	1
(Bearing Race, Pinion	8622	1	33	3/8" SAE Flatwasher	7114	6
8	Bearing Washer	5055	1	34*	3/8-16 x 1" HHCS, Seal Plate	7110	6
9	Posi-Lock Nut, Pinion Shaft (1-5/16-20-2B Thread)	1806	1	34*	3/8-16 x 1-1/4" HHCS, Seal Plate	7107	6
10	O'Ring, Posi-Lock	7455	1	35*	Spacer, Drive Yoke (Not Used with 3533)	6532	1
11	Posi-Lock Retainer, Pinion Shaft	1807	1	36*	Drive Yoke, Steel, 1310 Series	5038	1
12	Lock Tab	12042	1	36*	Drive Yoke, Steel, Threaded, 1310 Series	5038B	1
13	Bearing Retainer	12026	1	36*	Drive Yoke, Billet Aluminum, 1310 Series	5038AS	1
14	Lock Tab	12043	1	36*	Drive Yoke, Billet Aluminum, 32 Spline	5038AS-32	1
15	3/8-16 x 1 1/4" HHCS	7107	6	36*	Drive Yoke, Steel with Integral Spacer	3533	1
16	Quick Change Gear Set (Not Included)	8500	1	37	Retaining Washer, Drive Yoke	5037	1
17	1/4-20 x 1/2" BHCS	8087	6	38	3/8-24 x 1" HHCS, Drive Yoke	7109Y	1
18	Bearing Retainer	3258	1	39	Inspection Plug	3643	1
19	Ball Bearing, Gear Cover	8659	2	40	O'Ring, Inspection Plug	7454	1
20	O'Ring, Gear Cover	8478	1	41	Top Mount Breather	2966T	1
21	Billet Aluminum Gear Cover	4873	1		6 BOLT COVER		
22	3/8-16 Aluminum High Nut	7794AS	10	42	Magnesium Center Section	K12068	1
23*	3/8-16 x 1-3/4" Stud, Gear Cover	7802	10	43	Billet Aluminum 6 Bolt Gear Cover	12070	1
24	5/16" Diameter Steel Ball, Gear Cover	7398	10	44	O'Ring, Billet Aluminum 6 Bolt Gear Cover	8446	1
25	Retaining Ring, Lower Shaft	7610	1	45	#10-24 x 1/2" FHCS, Bearing Retainer	12417	2
26	Standard Lower Shaft	4951	1	46	Breather Assembly (Sold Separately)	2966-02	1
27	Front Ball Bearing, Lower Shaft	7390	1	47	Steel Level Plug with O'Ring	7874S	4
28	O'Ring, Seal Plate	7413	1		6 6		

FIRST RATE QUALITY & RELIABILITY

Heavy Duty

10" RING GEAR - 12 BOLT

Winters Heavy Duty 10" Quick Change assembly consists of Heavy Duty 8 Rib Side Bells and the Finned "Deep" Style Gear Cover. The Heavy Duty Center Section is standard in this package.

Every Heavy Duty rear is built with Option 8104 Posi-Lock, Option 8143 Pinion Nose Roller Bearing, and Option 8115 31 Spline Aluminum Spool unless otherwise specified.

4.86 Rina & Pinion Standard

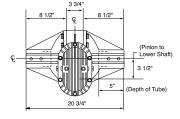
All 10" REARS

Will now include the Posi Lock Roller Nose Bearing, 1 peice drop in race and ARP Bolts

ASSEMBLIES -

P/N 5063 - 2-1/2" GN P/N 5270 - Wide 5 P/N 6960 - Short Wide 5 P/N 2810 - Super Speedway P/N 5260 - Baby Grand P/N 5280* - 8 Bolt P/N 6790 - 2" GN

DIMENSIONAL DATA





Option 8254-TIM **Timken® Pinion Cup & Cones**

OPTIONS

Options highlighted in Yellow are Low Drag Options

Options shown in Blue are Popular Options

L. W. Alum. Locker (pg. 29)

Track Star (pg. 26)

8155PMHD Heavy Duty 8 Rib Bell, Perm. Mold L. W. 6 Rib Bell w/ Insp. Plug

Turned Down Side Tubes

One Piece Aluminum Tubes

Camber, Specify Up or Down

Camber, Specify Up or Down

Thin Flanged 8 Bolt Tubes

2-7/8" Tubes with Spacers

2-7/8" Steel Tubes

2-7/8" Tetrad Tubes

Aluminum Triple Track (pg. 27)

Low Drag Brgs, Differential, Steel

BELL OPTIONS (ngs. 48-49) Lightweight 4 Rib Bell w/ Insp. Plug

Heavy Duty 8 Rib Bell w/ Insp. Plug Lightweight 8 Rib Bell w/ Insp. Plug

Alum. 8 Bolt Tubes (Thick Flg/Modified)

Thin Flanged Aluminum 8 Bolt Tubes

Internal Aluminum Tube Seal 2-1/2" Wide 5 Tubes Tube & Bell Locknut Assy., 4 & 6 Rib

Tube & Bell Locknut Assy., 8 Rib 2-7/8" Aluminum Tubes

Aluminum Tubes w/ Steel Spindles

		1
	CENTER OPTIONS	8171L
<mark>8106</mark> 8110	Heat Treated Lower Shaft Pump Assembly	8183 8231-01
8111	4.12 Ring & Pinion	8244S-CT
8126	Titanium Thrubolts	04005
8182B	Aluminum Drive Yoke	8136P
8184 8199	HT Gundrilled Lower Shaft Viton Seal, Seal Plate	8155P 8155PM 8155PM
81486 81486R	Spread Bearing 4.86 Ring & Pinion	8186P
81457	Reverse Rotation 4.86 Ring & Pinion 4.57 Ring & Pinion	01001
8202-XXX		8131
8208	EDM Ring Gear (specify ratio) Thermal Dispersant Coating	8132*
8218-RP	REM® Ring & Pinion	8138
8218-BRG	REM® Bearing (# is per Bearing)	8140
8225	Gear Cover w/ Int. Brg. Retainers	8181L
8244S-P	Low Drag Brgs, Pinion, Steel	8181R
8254-TIM	Low Drag Brgs, Pinion, Steel Bearing, Timken [®] , Cup & Cones	8190*
8268	Solid Seal Plate	8190A*
8275	1350 Series Yoke	8201
<mark>8298</mark>	Low Drag Carrier Seals	8213 8237
8299	Gundrilled Pinion Shaft	8237-8
8115	DIFFERENTIAL OPTIONS	8239**
8121W	Aluminum Spool (pg. 32) Winters Track (pg. 28)	8263**
8130	Ultralight Alum. Spool (pg. 32)	9117
	o i ((o))	9119**
8171	Aluminum Locker (pg. 29)	9125

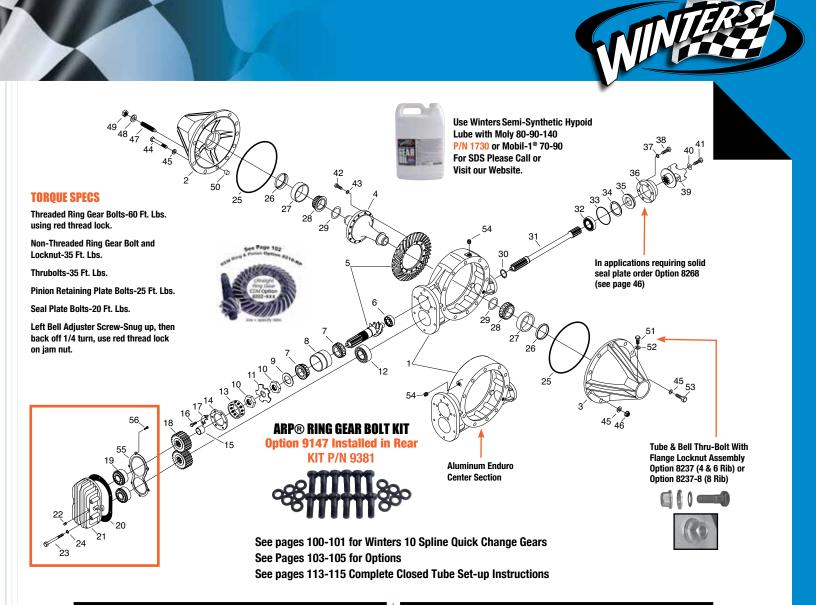
*Spindles not included. See page 57.

**Order Option 9117 (2-7/8" Spacers)

One Piece Aluminum Tubes, 1 Ton (pg. 54)

Pump Assembly P/N 5305 • Option 8110 (See page 32)

In applications requiring solid seal plate order Option 8268 (see page 46). In applications requiring less seal plate order Option 9116.



#	DESCRIPTION	P/N	QTY	#	DESCRIPTION	P/N	ОТҮ
1*	Aluminum Center Section	5012	1	31*	Gundrilled Lower Shaft	1550	1
1*	Aluminum Enduro Center Section	5012M	1	32	Double Row Ball Bearing, Lower Shaft	7311	1
2*	Aluminum Heavy Duty 8 Rib Left Side Bell	5016-02	1	33	O'Ring, Seal Plate	7413	1
3*	Aluminum Heavy Duty 8 Rib Right Side Bell	5016-03	1	34*	Retaining Ring, Seal Plate, .375" Seal	7653	1
4*	31 Spline Aluminum Spool	5034-11A	1	34*	Retaining Ring, Seal Plate, .750" Seal	7652	1
5*	4.86 Ratio Ring & Pinion, Standard (10 Spline)	5400	1	35*	Seal, Seal Plate, .375" Thin Seal	7204	1
6*	Ball Bearing, Pinion Nose	7312	1	35*	Seal, Seal Plate, .750" Thick Seal	7204T	1
7*	Bearing Cone, Pinion Shaft	7308	2	35*	Seal, Seal Plate, .750" Viton Seal	7204V	1
8*	Double Bearing Cup, Pinion Shaft	7307	1	36*	Seal Plate, .750" Seal	5018-01ML	1
9	Bearing Washer	5055	1	37	3/8" SAE Flatwasher	7114	6
10	Jam Nut, Pinion Shaft (1-5/16-20-2B Thread)	5032R	2	38*	3/8-16 x 1" HHCS, Seal Plate	7110	6
11	Bearing Lockwasher	5056	1	38*	3/8-16 x 1 1/4" HHCS, Seal Plate	7107	6
12	Shielded Ball Bearing, Lower Shaft	7339	1	39*	Drive Yoke, Steel, 1310 Series	5038	1
13	Retaining Ring, Pinion	5020	1	39*	Drive Yoke, Steel, Threaded, 1310 Series	5038B	1
14	Retaining Plate, Pinion	6296A	1	39*	Drive Yoke, Aluminum, 1310 Series	5038AS	1
15	Quick Change Gear Spacer	5021	1	39*	Drive Yoke, Billet Aluminum, 32 Spline	5038AS-32	1
16	3/8-16 x 1" HHCS, Retainer Plate	7110	6	40	Retaining Washer, Drive Yoke	5037	1
17	Lock Tab	2374	3	41	3/8-24 x 1" HHCS, Drive Yoke	7109Y	1
18	Quick Change Gear Set (Not Included)	8500	1	42	Ring Gear Bolt, Threaded Ring Gear	7852	12
19*	Ball Bearing, Gear Cover	8659	2	43	3/8" Bellville Washer	7815	12
20	Gasket, Gear Cover	1764	1	44*	7/16-20 x 5 1/2" Thrubolt	7176	10
21*	Aluminum Gear Cover, Less Bearings	5017HD	1	45	7/16" SAE Flatwasher	7178	22
22	3/8" SHCS Pipe Plug	7111AL	4	46	7/16-20 Flanged Locknut	7177	10
23*	3/8-16 x 4" HHCS, Gear Cover	7108	6	47	1/2-13 Adjusting Screw	7155	1
24	3/8" Flatwasher	7114	6	48	1/2" SAE Flatwasher	7167	1
25*	O'Ring, Side Bell	7403	2	49	1/2-13 Jam Nut, Adjusting Screw	7137	1
26	Seal, Side Bell	7205	2	50	Thrustblock, Adjusting Screw	5010	1
27*	Bearing Cup, Side Bell	7310	2	51	3/8-24 x 1" HHCS, Side Bell	7109	16
28*	Bearing Cone, Steel Spools & Differentials	7309	2	52	3/8" SAE Flatwasher	7114	16
28*	Bearing Cone, Aluminum Spools & Differentials	7340	2	53	7/16-14 x 1 1/4" HHCS	7117	2
29	Shim Kit, Aluminum Spools & Differentials	5295	2	54	3/8" Hex Head Pipe Plug	7111	2
30	Retaining Ring, Lower Shaft	7610	1	55	Bearing Retainer	3258	1
31*	Standard Lower Shaft	5003-02	1	56	1/4-20 x 1/2" BHCS	8087	6



Complete Assembly Weighs 97 lbs. 3.2 oz.

> TO COMPLETE YOUR ASSEMBLY ADD: *(1) 8270: 5 x 5" Hubs, Rotors & Solid Axles *(1) 8270-4750: 5 x 4-3/4" Hubs, Rotors & Solid Axles *(2) 9120: Platinum Series Upgrade Only (1) 8270-2875: 2-7/8" Hubs, Available in Black Only Rotors & Solid Axles (1) 8228: Gundrilled Axle Upgrade See Page 60 & 61 for more information

10" RING GEAR - 12 BOLT

Dirt Modified Quick Change

Pro-Mod Assembly includes 4.86 Ring & Pinion, standard, 8104 Aluminum Pinion Posi-Lock Assembly, 8130 Ultralight 31 Spline Aluminum Spool, 8133-10-6 Sprint Center, 6 Bolt, 8143 Pinion Nose Roller Bearing, 8186P 6 Rib Bell with Inspection Plug, 8199 Seal Plate, Low Drag Viton, 8208 Thermal Dispersant Coating, 8218-BRG Low Drag REM[®] Bearings, and 8298 Low Drag Viton Seals. Specify tread width and offset when ordering. Add Option 9145 for Bare, No Logo O'Ringed Billet Gear Cover.

PRO-MOD 10", 6 BOLT COVER ASSEMBLY P/N 5063-PROMOD - Aluminum P/N K5063-PROMOD - Magnesium

•These assemblies are also available with magnesium castings. When ordering a magnesium assembly, add prefix 'K' to the P/N (Example K6790)

ADDITIONAL WEIGHT SAVING OPTIONS

Compared to a Standard 4.86 Rear

OPTION	DESCRIPTION	SAVINGS
8111	4.12 Ring & Pinion	0.65 lbs.
8130	Ultralight Aluminum Spool	0.65 lbs.
8182B	Aluminum Yoke w/ Stainless Steel Sleeve	1.45 lbs.
8184	Gundrilled Lower Shaft	1.30 lbs.
8263-55	2-7/8" Tubes/Hubs, 5 on 5"	5.00 lbs./Rear
8265	0.156" Wall Tubing	4.00 lbs./Rear
8299	Gundrilled Pinion Shaft	0.45 lbs.
9143	Scalloped 5 on 5" Drive Flange	1.00 lb.

Assembly shown with Option 8155PMHD Heavy Duty Permanent Mold 8 Rib Side Bells.

MODIFIED 10", 10 BOLT COVER ASSEMBLY P/N 5063-MOD - Aluminum P/N K5063-MOD - Magnesium

'Spindles not included in rear assembly. See page 57. •These assemblies are also available with magnesium castings. When ordering a magnesium assembly, add prefix 'K' to the P/N (Example K6790)

10" RING GEAR - 12 BOLT

Mod Assembly includes 4.86 Ring & Pinion, standard, 8104 Aluminum Pinion Posi-Lock Assembly, 8115 31 Spline Aluminum Spool, 8133 Sprint Center, 10 Bolt, 8143 Pinion Nose Roller Bearing and 8186P 6 Rib Bell with Inspection Plug. Specify tread width and offset when ordering.

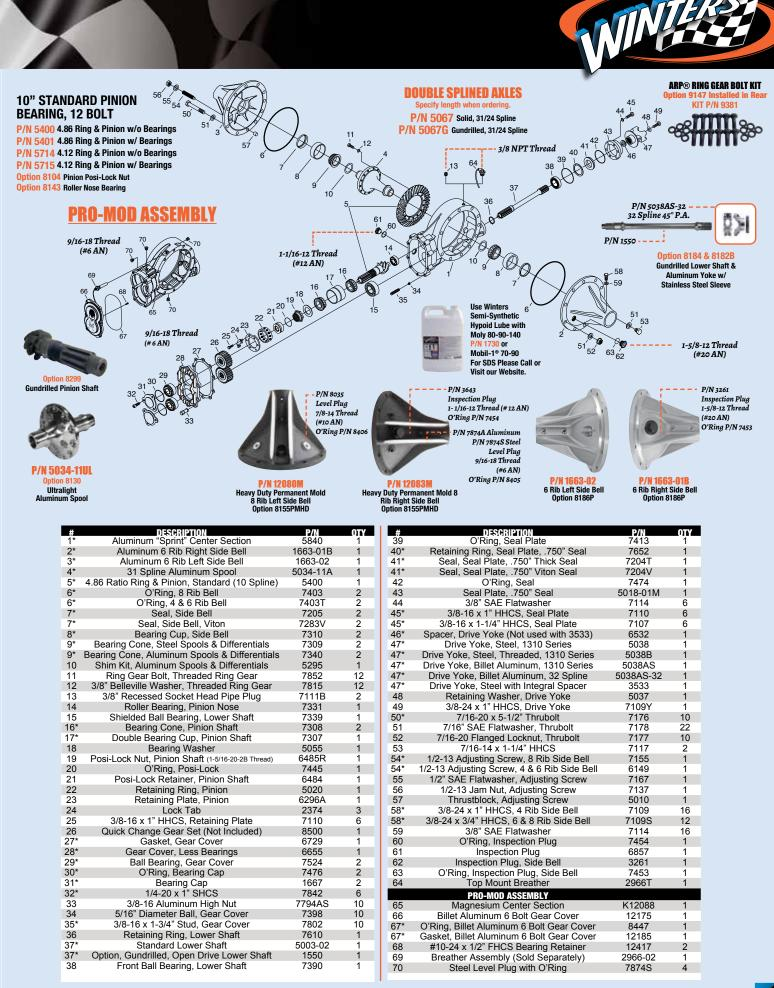


Will now include the Posi Lock Roller Nose Bearing, 1 peice drop in race and ARP Bolts 4.86 Ring & Pinion Standard

Complete Assembly Weighs 110 lbs. 6.4 oz.

TO COMPLETE YOUR ASSEMBLY ADD:

*(1) 8270: 5 x 5" Hubs, Rotors & Solid Axles *(1) 8270-4750: 5 x 4-3/4" Hubs, Rotors & Solid Axles *(2) 9120: Platinum Series Upgrade Only (1) 8270-2875: 2-7/8" Hubs, Available in Black Only Rotors & Solid Axles (1) 8228: Gundrilled Axle Upgrade See Page 60 & 61 for more information



WINTERS **A HISTORY OF FIRSTS** 10" RING GEAR - 12 BOLT

Front Quick Change

In some applications, quick change rear ends can compromise placement of the fuel cell. Consider the advantages of moving the fuel cell 6"-8" forward in your chassis. Rear end overhang weight is shifted from the rear side of the axle to the front. This option allows quick change rears to replace Ford® 9" rears without extensive chassis modification. Center section and gear cover assembly for this unit are only available in magnesium. Please Note: When ordering, right becomes left and left becomes right.

4.86 Ring & Pinion Standard

AII 10" REARS

Will now include the Posi Lock Roller Nose Bearing, 1 peice drop in race and ARP Bolts

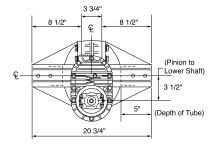
P/N K5063+8232 - 2-1/2" GN P/N K5260+8232 - Baby Grand

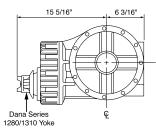
ISSEMBLES P/N K5270+8232 - Wide 5 P/N K5280+8232* - 8 Bolt P/N K2810+8232 - Super Speedway

P/N K6960+8232 - Short Wide 5 P/N K6790+8232 - 2" GN

IMPORTANT When ordering, Option 8232 MUST BE ADDED TO P/N in order for your Quick Change to become a Front Quick Change. 'Spindles not included in rear assembly. See page 57.

DIMENSIONAL DATA







Option 8254-TIM Timken[®] Pinion Cup & Cones

OPTIONS

	CENTER OPTIONS
8110FQC	Pump Assembly
8111R	Reverse Rotation 4.12 Ring & Pinion
8126	Titanium Thrubolts
8202-XXX	EDM Ring Gear (specify ratio)
8208	Thermal Dispersant Coating
8218-RP	REM® Ring & Pinion
8218-BRG	REM® Bearing (# is per Bearing)
8244S-P	Low Drag Brgs, Pinion, Steel Bearing, Timken [®] , Cup & Cones
8254-TIM	
8267	Solid Lower Shaft Assembly
<mark>8298</mark>	Low Drag Carrier Seals
8299	Gundrilled Pinion Shaft
0115	DIFFERENTIAL OPTIONS
8115	DIFFERENTIAL OPTIONS Aluminum Spool (pg. 32)
8121W	DIFFERENTIAL OPTIONS Aluminum Spool (pg. 32) Winters Track (pg. 28)
8121W 8130	DIFFERENTIAL OPTIONS Aluminum Spool (pg. 32) Winters Track (pg. 28) Ultralight Alum. Spool (pg. 32)
8121W 8130 8171	DIFFERENTIAL OPTIONS Aluminum Spool (pg. 32) Winters Track (pg. 28) Ultralight Alum. Spool (pg. 32)
8121W 8130 8171 8171L	DIFFERENTIAL OPTIONS Aluminum Spool (pg. 32) Winters Track (pg. 28) Ultralight Alum. Spool (pg. 32) Aluminum Locker (pg. 29) L. W. Alum. Locker (pg. 29)
8121W 8130 8171 8171L 8183	DIFFERENTIAL OPTIONS Aluminum Spool (pg. 32) Winters Track (pg. 28) Ultralight Alum. Spool (pg. 32) Aluminum Locker (pg. 29) L. W. Alum. Locker (pg. 29) Aluminum Triple Track (pg. 27)
8121W 8130 8171 8171L	DIFFERENTIAL OPTIONS Aluminum Spool (pg. 32) Winters Track (pg. 28) Ultralight Alum. Spool (pg. 32) Aluminum Locker (pg. 29) L. W. Alum. Locker (pg. 29)

Options highlighted in Yellow are Low Drag Options

Options shown in Blue are Popular Options

BELL OPTIONS (ngs. 48-49) Lightweight 4 Rib Bell w/ Insp. Plug

	CENTER OPTIONS	
FQC	Pump Assembly	8136P
R	Reverse Rotation 4.12 Ring & Pinion	8155P
	Titanium Thrubolts	8155P
ХХХ	EDM Ring Gear (specify ratio)	8155F
	Thermal Dispersant Coating	8186P
RP	REM® Ring & Pinion	
BRG	REM® Bearing (# is per Bearing)	8131
S-P.	Low Drag Brgs, Pinion, Steel Bearing, Timken [®] , Cup & Cones	8132*
-TIM		8138
	Solid Lower Shaft Assembly	8140
	Low Drag Carrier Seals	8181L
	Gundrilled Pinion Shaft	8181R
	DIFFERENTIAL OPTIONS	8190*
14/	Aluminum Spool (pg. 32)	8190A
W	Winters Track (pg. 28)	8201
	Ultralight Alum. Spool (pg. 32)	8213 8237
L	Aluminum Locker (pg. 29)	8237-8
L	L. W. Alum. Locker (pg. 29) Aluminum Triple Track (pg. 27)	8239**
-01R	Track Star (pg. 26)	8263*
		9117
S-CT	Low Drag Brgs, Differential, Steel	9119**
		0110

*Spindles not included. See page 57.

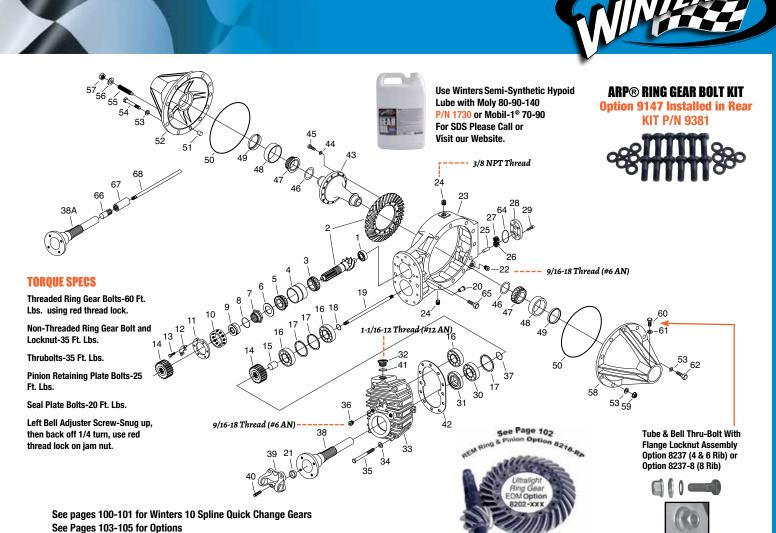


Pump Option Option 8110FQC

Heavy Duty 8 Rib Bell w/ Insp. Plug Lightweight 8 Rib Bell w/ Insp. Plug ΡМ PMHD Heavy Duty 8 Rib Bell, Perm. Mold L. W. 6 Rib Bell w/ Insp. Plug TUBE OPTIONS Turned Down Side Tubes Alum, 8 Bolt Tubes (Thick Flg/Modified) Aluminum Tubes w/ Steel Spindles One Piece Aluminum Tubes Camber, Specify Up or Down R Camber, Specify Up or Down Thin Flanged 8 Bolt Tubes 4× Thin Flanged Aluminum 8 Bolt Tubes Internal Aluminum Tube Seal 2-1/2" Wide 5 Tubes Tube & Bell Locknut Assy., 4 & 6 Rib -8 Tube & Bell Locknut Assy., 8 Rib 2-7/8" Aluminum Tubes 2-7/8" Steel Tubes 2-7/8" Tubes with Spacers 2-7/8" Tetrad Tubes 9125 One Piece Aluminum Tubes, 1 Ton (pg. 54) **Order Option 9117 (2 7/8" Spacers)

Thermal Dispersant Coating Option 8208

While being 1/3 lighter than aluminum, magnesium acts as an insulator and holds in heat resulting in higher temperatures inside your rear. This very effective corrosion resistant coating helps cool your rear assembly by dispersing the heat, therefore resulting in cooler operating temperatures!



See pages 113-115 Complete Closed Tube Set-up Instructions

12 4.86 Ratio Ring & Pinion, Reverse Rotation (10 Spline) 5400R 1 38* Drilled Lower Shaft, For use with Pump 3421 1 3* Bearing 7308 1 38A* Solid Lower Shaft, For use with Pump 3421 1 4* Phinion Double Cup 7307 1 39 Plange Yoke, Dana #2-2-329 5856 1 5* Bearing 7308 1 40 12Pt. Screw 7152 4 6 Pinion Washer 5055 1 41 O'Ring 7454 1 7 Pinion Retainer, Posi-Lock 7445 1 43* 31 Spline Aluminum Spool 5034-11A 1 9 Pinion Retainer, Posi-Lock 6484 1 45* Ring Gear Bolt, Non-Threaded Ring Gear 7852 12 12 Lock Tab 2374 3 46 Ring Gear Bolt, Non-Threaded Ring Gear 7300 2 13 Screw 7116 6 Bearing Cone, Steel Spools & Differentials 5295 2 12 14 Quick Change Gear Set (Not Included) 8500 1 48* Bearing C	#	DESCRIPTION	P/N	QTY	#	DESCRIPTION	P/N	QTY
3* Bearing 7308 1 38A* Solid Lower Shaft 3421S 1 4* Pinion Double Cup 7307 1 39 Flange Yoke, Dana #2-2-329 5856 1 5* Bearing 7308 1 40 12PL Screw 7152 4 6 Prinion Washer 5055 1 41 O'Ring 7454 1 7 Pinion Netainer, Posi-Lock 7445 1 43* 31 Spline Aluminum Spool 5034-11A 1 9 Pinion Retainer, Posi-Lock 6445R 1 43* 31 Spline Aluminum Spool 5034-11A 1 10 Pinion Retainer, Posi-Lock 6448 1 44* 33'8' Beliville Washer 7815 12 12 Lock Tab 237 3 46* Shim Kit, Aluminum Spools & Differentials 7309 2 14 Quick Change Gear Set (Not Included) 8500 1 47* Bearing Cone, Steel Spools & Differentials 7309 2 15 Spacer	1	Pinion Nose Bearing	7331	1			8332	1
4* Pinion Double Cup 7307 1 39 Flange Yoke, Dana #2-2-329 5856 1 5* Bearing 7308 1 40 12Pt. Screw 7152 4 6 Pinion Washer 5055 1 41 O'Ring 7454 1 7 Pinion Rut, Posi-Lock 7445 1 43* 31 Spline Aluminum Spool 5034-11A 1 9 Pinion Retainer, Posi-Lock 6445 1 43* 31 Spline Aluminum Spool 5034-11A 1 10 Pinion Retainer, Posi-Lock 6445 1 44 378' Bellwille Washer 7815 12 11 Pinion Retainer Plate 6296A 1 45* Ring Gear Bolt, Non-Threaded Ring Gear 5124 12 12 Lock Tab 2374 3 46 Shim Kit, Aluminum Spools & Differentials 7300 2 14 Quick Change Gear Set (Not Included) 8500 1 47* Bearing Cone, Side Bell 7310 2 15 Spacer <td></td> <td></td> <td></td> <td></td> <td></td> <td></td> <td></td> <td>1</td>								1
5* Bearing 7308 1 40 12Pt. Screw 7152 4 6 Pinion Wusher 5055 1 41 O'Ring 7454 1 7 Pinion Nut, Posi-Lock (15/16-20-28 Thread) 6485R 1 42 Heavy Duty Gasket 1764-FQC 1 8 O'Ring, Posi-Lock 6484 1 43* 31 Spline Aluminum Spool 5034.11A 1 9 Pinion Retainer, Posi-Lock 6484 1 44* 3/8* Bellville Washer 7815 12 10 Pinion Retainer, Posi-Lock 6484 1 44* 3/8* Bellville Washer 7815 12 12 Lock Tab 2374 3 45* Ring Gear Bolt, Non-Threaded Ring Gear 5124 12 13 Screw 7110 6 47* Bearing Cone, Steel Spools & Differentials 7309 2 14 Quick Change Gear Set (Not Included) 8500 1 47* Bearing Cone, Steel Spools & Differentials 7340 2 16 Bearing 3333 <t< td=""><td></td><td></td><td></td><td></td><td></td><td></td><td></td><td>1</td></t<>								1
6 Pinion Washer 5055 1 41 O'Ring 7454 1 7 Pinion Nut, Posi-Lock (15/16-20-28 Thread) 6485R 1 42 Heavy Duty Gasket 1764-FQC 1 8 O'Ring, Posi-Lock 64481 43 31 Spline Aluminum Spool 5034-11A 1 9 Pinion Retainer, Posi-Lock 64484 1 44 3/8" Bellville Washer 7815 12 10 Pinion Retainer Plate 6296A 1 45" Ring Gear Boit, Non-Threaded Ring Gear 5124 12 12 Lock Tab 2374 3 46 Shim Kit, Aluminum Spools & Differentials 5309 2 14 Quick Change Gear Set (Not Included) 8500 1 47" Bearing Cone, Aluminum Spools & Differentials 7309 2 16 Bearing 7332 3 49" Seal, Side Bell 7003 2 17 Snap Ring 8331 3 50 O'Ring, Side Bell 7403 2 18 Snap Ring <td></td> <td></td> <td></td> <td>1</td> <td></td> <td>- J</td> <td></td> <td>-</td>				1		- J		-
7 Pinion Nut, Posi-Lock (1:5/16:20:28 Thread) 6485R 1 42 Heavy Duty Gasket 1764-FQC 1 8 O'Ring, Posi-Lock 64454 1 43* 31 Spline Aluminum Spool 5034-11A 1 9 Pinion Retainer, Posi-Lock 6484 1 44* 3/8* Belville Washer 7815 12 10 Pinion Retainer, Posi-Lock 6484 1 45* Ring Gear Bolt, Threaded Ring Gear 7852 12 12 Lock Tab 2374 3 45* Ring Gear Bolt, Non-Threaded Ring Gear 5124 12 14 Quick Change Gear Set (Not Included) 8500 1 47* Bearing Cone, Steel Spools & Differentials 7340 2 16 Bearing 7332 3 49* Seal, Side Bell 7340 2 19* Pump Shaft 3423 1 Thrustlock, Adjusting Screw 5010 1 21 11/16* Core Plug 8709 1 52* Magnesium H.D. 8 Rib Left Side Bell K5016-02 1				1				
8 O'Ring, Posi-Lock 7445 1 43* 31 Spliné Aluminum Spool 5034-11A 1 9 Pinion Retainer, Posi-Lock 6484 1 43* 31 Spliné Aluminum Spool 5034-11A 1 10 Pinion Spacer 5020 1 45* Ring Gear Bolt, Increaded Ring Gear 7815 12 11 Pinion Retainer Plate 6296A 1 45* Ring Gear Bolt, Non-Threaded Ring Gear 5124 12 12 Lock Tab 2374 3 46 Shim Kit, Aluminum Spools & Differentials 7309 2 13 Spacer 3425 1 46* Bearing Cone, Steel Spools & Differentials 7340 2 16 Bearing 7332 3 49* Seal, Side Bell 7403 2 17 Snap Ring 8333 1 50 O'Ring, Side Bell 7403 2 18 Snap Ring 3422 2 52* Magnesium H.D. 8 Rib Left Side Bell K5016-02 1 20 Bus								
9 Pinion Retainer, Posi-Lock 6484 1 44 3/8" Bellville Washer 7815 12 10 Pinion Spacer 5020 1 45" Ring Gear Bolt, Non-Threaded Ring Gear 7882 12 11 Pinion Retainer Plate 6296A 1 45" Ring Gear Bolt, Non-Threaded Ring Gear 7882 12 12 Lock Tab 2374 3 46 Shim Kit, Aluminum Spools & Differentials 5295 2 13 Screw 7110 6 47" Bearing Cone, Steel Spools & Differentials 7309 2 14 Quick Change Gear Set (Not Included) 8500 1 47" Bearing Cue, Side Bell 7310 2 15 Spacer 3425 1 48" Bearing Cue, Side Bell 7400 2 16 Bearing 8331 3 49" Seal, Side Bell 7403 2 18 Snap Ring 8333 1 50 O'Ring, Side Bell 7403 2 19" Pump Shaft <td></td> <td></td> <td></td> <td></td> <td></td> <td></td> <td></td> <td></td>								
10 Pinion Spacer 5020 1 45* Ring Gear Bolt, Threaded Ring Gear 7852 12 11 Pinion Retainer Plate 6296A 1 45* Ring Gear Bolt, Non-Threaded Ring Gear 5124 12 12 Lock Tab 2374 3 Screw 7110 6 Shim Kit, Aluminum Spools & Differentials 5295 2 13 Screw 7110 6 Shim Kit, Aluminum Spools & Differentials 7309 2 14 Quick Change Gear Set (Not Included) 8500 1 47* Bearing Cone, Steel Spools & Differentials 7309 2 16 Bearing 7332 3 49* Seal, Side Bell 7300 2 17 Snap Ring 8333 1 50 O'Ring, Side Bell 7403 2 19* Pump Shaft 3422 2 Magnesium Center Section K5012-FQC 1 53 7116* SAE Flatwasher 7117 22 23 Magnesium Center Section K5012-FQC 1 55 1					-			
11 Pinion Retainer Plate 6296A 1 45* Ring Gear Bolt, Non-Threaded Ring Gear 5124 12 12 Lock Tab 2374 3 46 Shim Kit, Aluminum Spools & Differentials 5295 2 14 Quick Change Gear Set (Not Included) 8500 1 47* Bearing Cone, Aluminum Spools & Differentials 7309 2 15 Spacer 3425 1 48* Bearing Cone, Aluminum Spools & Differentials 7340 2 16 Bearing 7332 3 49* Seal, Side Bell 7710 2 17 Snap Ring 8331 3 49* Seal, Side Bell 7403 2 18 Snap Ring 3423 1 51 Thrustolock, Adjusting Screw 5010 1 20 Bushing 3422 2 52* Magnesium H.D. 8 Rib Left Side Bell K5016-02 1 21 11/1/16* Core Plug 7111 2 52 1/2-13 Adjusting Screw 7178 22 23		,						
12 Lock Tab 2374 3 46 Shim Kit, Aluminum Spools & Differentials 5295 2 13 Screw 7110 6 47* Bearing Cone, Steel Spools & Differentials 7309 2 14 Quick Change Gear Set (Not Included) 8500 1 47* Bearing Cone, Steel Spools & Differentials 7309 2 15 Spacer 3425 1 48* Bearing Cup, Side Bell 7310 2 16 Bearing 7332 3 49* Seal, Side Bell 7205 2 17 Snap Ring 8331 3 49* Seal, Side Bell 7205 2 19* Pump Shaft 3423 1 51 Thrustblock, Adjusting Screw 5010 1 20 Bushing 3422 2 53 7/16* SAE Flatwasher 7178 22 21 11/16* Core Plug 7874 2 54* 7/16-20 x 5-1/2* Thrubolt 7176 10 23 Magnesium Center Section								
13 Screw 7110 6 47* Bearing Cone, Steel Spools & Differentials 7309 2 14 Quick Change Gear Set (Not Included) 8500 1 47* Bearing Cone, Steel Spools & Differentials 7309 2 15 Spacer 3425 1 47* Bearing Cup, Side Bell 7310 2 16 Bearing 7332 3 49* Seal, Side Bell 7205 2 17 Snap Ring 8331 3 49* Seal, Side Bell 7205 2 18 Snap Ring 8333 1 50 O'Ring, Side Bell 7203 2 19* Pump Shaft 3422 1 51 Thrustblock, Adjusting Screw 5010 1 20 Bushing 8422 2 54* 7/16-20 x 5-1/2* Thrustblock, Adjusting Screw 7178 22 23 Magnesium Center Section K5012-FQC 1 55 1/2-13 Adjusting Screw 7155 1 26* Pump Shaft, Fixed<								
14 Quick Change Gear Set (Not Included) 8500 1 47* Bearing Cone, Aluminum Spools & Differentials 7340 2 15 Spacer 3425 1 48* Bearing Cup, Side Bell 7310 2 16 Bearing 7332 3 49* Seal, Side Bell 7205 2 18 Snap Ring 8333 1 50 O'Ring, Side Bell 7403 2 19* Pump Shaft 3422 1 51 Thrustblock, Adjusting Screw 5010 1 20 Bushing 3422 2 52* Magnesium H.D. 8 Rib Left Side Bell K5016-02 1 21 11/16" Core Plug 8709 1 53 7/16-20 x 5-1/2" Thrubolt 7178 22 22 AN Fitting 7874 2 54* 7/16-20 x 5-1/2" Thrubolt 7176 10 23 Magnesium Center Section K5012-FQC 1 55 1/2-13 Adjusting Screw 7137 1 26* Pump Gear, Lower 3424 1 57 1/2-13 Jam Nut, Adjusting Screw 7137 1 27* Pump Gear, Lower				-				
15 Spacer 3425 1 48* Bearing Cup, Side Bell 7310 2 16 Bearing 7332 3 49* Seal, Side Bell 7205 2 17 Snap Ring 8331 3 49* Seal, Side Bell 7403 2 19* Pump Shaft 3423 1 50 O'Ring, Side Bell 7403 2 20 Bushing 3422 2 52* Magnesium LD. 8 Rib Left Side Bell K5016-02 1 21 11/16" Core Plug 8709 1 53 7/16" 2AE Flatwasher 7178 22 23 Magnesium Center Section K5012-FQC 1 55 1/2-13 Adjusting Screw 7167 1 25* Pump Shaft, Fixed 3424 1 57 1/2-13 Jam Nut, Adjusting Screw 7137 1 26* Pump Gear, Lower 3427 1 58* Magnesium H.D. 8 Rib Right Side Bell K5016-03 1 27* Pump Gear, Lower 3428 59				-		u u		
16 Bearing 7332 3 49* Seal, Side Bell 7205 2 17 Snap Ring 8331 3 49* Seal, Side Bell, Viton 7283V 2 18 Snap Ring 8333 1 50 O'Ring, Side Bell 7403 2 19* Pump Shaft 3423 1 51 Thrustblock, Adjusting Screw 5010 1 20 Bushing 3422 2 52* Magnesium H.D. 8 Rib Left Side Bell K5016-02 1 21 11/16* Core Plug 8709 1 53 7/16* SAE Flatwasher 7/178 22 23 Magnesium Center Section K5012-FQC 1 55 1/2-13 Adjusting Screw 7/167 10 24 Pipe Plug 7/111 2 56 1/2*13 Jam Nut, Adjusting Screw 7/137 1 26* Pump Gear, Uower 3424 1 57 1/2-13 Jam Nut, Adjusting Screw 7/137 1 27* Pump Gear, Upper 3428 1 </td <td></td> <td></td> <td></td> <td>-</td> <td></td> <td></td> <td></td> <td></td>				-				
17 Snap Ring 8331 3 49* Seal, Side Bell, Viton 7283V 2 18 Snap Ring 8333 1 50 O'Ring, Side Bell 7403 2 19* Pump Shaft 3423 1 51 Thrustblock, Adjusting Screw 5010 1 20 Bushing 3422 2 53 7/16' SAE Flatwasher 7/178 22 21 11/16' Core Plug 8709 1 53 7/16' SAE Flatwasher 7/178 22 23 Magnesium Center Section K5012-FQC 1 25 1/2' 13 Adjusting Screw 7/16' 1 24 Pipe Plug 7/11 2 56 1/2' 13 Adjusting Screw 7/16' 1 26* Pump Gear, Lower 3424 1 57 1/2-13 Adjusting Screw 7/13' 1 28* Pump Cavity Cover 3428 1 59 7/16-20 Flanged Locknut 7/17' 10 28* Pump Cavity Cover 3426 1 60 3/8' SAE Flatwasher 7/114								
18 Snap Ring 8333 1 50 O'Ring, Side Bell 7403 2 19* Pump Shaft 3423 1 51 Thrustblock, Adjusting Screw 5010 1 20 Bushing 3422 2 52* Magnesium H.D. 8 Rib Left Side Bell K5016-02 1 21 11/16* Core Plug 8709 1 53 7/16* SAE Flatwasher 7178 22 23 Magnesium Center Section K5012-FQC 1 55 1/2-13 Adjusting Screw 7167 1 24 Pipe Plug 7111 2 56 1/2* SAE Flatwasher 7137 1 26* Pump Gear, Lower 3427 1 58* Magnesium H.D. 8 Rib Right Side Bell K5016-03 1 27* Pump Gear, Upper 3428 1 59 7/16-20 Flanged Locknut 7177 10 28* Pump Cavity Cover 3426 1 60 3/8* SAE Flatwasher 7114 16 30 Bearing <td></td> <td></td> <td></td> <td></td> <td></td> <td></td> <td></td> <td></td>								
19* Pump Shaft 3423 1 51 Thrustblock, Adjusting Screw 5010 1 20 Bushing 3422 2 52* Magnesium H.D. 8 Rib Left Side Bell K5016-02 1 21 11/16" Core Plug 8709 1 53 7/16" SAE Flatwasher 7178 22 AN Fitting 7874 2 54* 7/16" SAE Flatwasher 7176 10 23 Magnesium Center Section K5012-FQC 1 55 1/2-13 Adjusting Screw 7155 1 24 Pipe Plug 7111 2 56 1/2" SAE Flatwasher 7167 1 25* Pump Gear, Lower 3427 1 58* Magnesium Nut, Adjusting Screw 7137 1 26* Pump Gear, Upper 3428 1 59 7/16-20 Flanged Locknut 7177 10 28* Pump Cavity Cover 3426 1 60 3/8" SAE Flatwasher 7114 16 30 Bearing 7390 1 62<				-				
20 Bushing 3422 2 52* Magnesium H.D. 8 Rib Left Side Bell K5016-02 1 21 11/16" Core Plug 8709 1 53 7/16" SAE Flatwasher 7178 22 22 AN Fitting 7874 2 54* 7/16-20 x 5-1/2" Thrubolt 7176 10 23 Magnesium Center Section K5012-FQC 1 55 1/2-13 Adjusting Screw 7155 1 24 Pipe Plug 7111 2 56 1/2" SAE Flatwasher 7167 1 25* Pump Shaft, Fixed 3424 1 57 1/2-13 Jam Nut, Adjusting Screw 7137 1 26* Pump Gear, Lower 3427 1 58* Magnesium H.D. 8 Rib Right Side Bell K5016-03 1 27* Pump Cavity Cover 3428 1 59 7/16-20 Flanged Locknut 7177 10 28* Pump Cavity Cover 3426 1 60 3/8-24 x 1" HHCS Side Bell 7109 16 30 <td< td=""><td></td><td></td><td></td><td>-</td><td></td><td></td><td></td><td></td></td<>				-				
21 11/16" Core Plug 8709 1 53 7/16" SAE Flatwasher 7178 22 22 AN Fitting 7874 2 54* 7/16" SAE Flatwasher 7176 10 23 Magnesium Center Section K5012-FQC 1 55 1/2-13 Adjusting Screw 7155 1 24 Pipe Plug 7111 2 56 1/2" SAE Flatwasher 7167 1 25* Pump Shaft, Fixed 3424 1 57 1/2-13 Jam Nut, Adjusting Screw 7137 1 26* Pump Gear, Lower 3427 1 58* Magnesium H.D. 8 Rib Right Side Bell K5016-03 1 27* Pump Gear, Upper 3428 1 59 7/16-20 Flanged Locknut 7177 10 28* Pump Cavity Cover 3426 1 60 3/8-24 x 1" HHCS, Side Bell 7109 16 29* Screw 8009 6 61 3/8" SAE Flatwasher 7117 12 30 Bearing 7390 1 62 7/16-14 x 1-1/4" HHCS 7117 2 32								
22 AN Fitting 7874 2 54* 7/16-20 x 5-1/2" Thrubolt 7176 10 23 Magnesium Center Section K5012-FQC 1 55 1/2-13 Adjusting Screw 7155 1 24 Pipe Plug 7111 2 56 1/2" SAE Flatwasher 7167 1 25* Pump Shaft, Fixed 3424 1 57 1/2-13 Jam Nut, Adjusting Screw 7137 1 26* Pump Gear, Lower 3427 1 58* Magnesium H.D. 8 Rib Right Side Bell K5016-03 1 27* Pump Cavity Cover 3426 1 60 3/8-24 x 1" HHCS, Side Bell 7109 16 29* Screw 8009 6 61 3/8" SAE Flatwasher 7114 16 30 Bearing 7390 1 62 7/16-14 x 1-1/4" HHCS 7117 2 31 Front Seal 7204T 1 63* 3/8-24 Locknut, Non-Threaded Ring Gear 7908 12 32 Inspection Plug 685								
23 Magnesium Center Section K5012-FQC 1 55 1/2-13 Adjusting Screw 7155 1 24 Pipe Plug 7111 2 56 1/2" SAE Flatwasher 7167 1 25* Pump Shaft, Fixed 3424 1 57 1/2-13 Jam Nut, Adjusting Screw 7137 1 26* Pump Gear, Upper 3427 1 58* Magnesium H.D. 8 Rib Right Side Bell K5016-03 1 27* Pump Gear, Upper 3426 1 60 3/8-24 x 1" HHCS, Side Bell 7109 16 29* Screw 8009 6 61 3/8" SAE Flatwasher 7114 16 30 Bearing 7390 1 62 7/16-14 x 1.1" HHCS 7117 12 31 Front Seal 7204T 1 63* 3/8-24 Locknut, Non-Threaded Ring Gear 7908 12 32 Inspection Plug 6857 1 64* O'Ring, Pump Cavity Cover 7464 1 33 Magnesium Gear Cover								
24 Pipe Plug 7111 2 56 1/2" SAE Flatwasher 7167 1 25* Pump Shaft, Fixed 3424 1 57 1/2" SAE Flatwasher 7167 1 26* Pump Gear, Lower 3427 1 58* Magnesium H.D. 8 Rib Right Side Bell K5016-03 1 27* Pump Gear, Upper 3428 1 59 7/16-20 Flanged Locknut 7177 10 28* Pump Cavity Cover 3426 1 60 3/8-24 x 1" HHCS, Side Bell 7109 16 30 Bearing 7390 1 62 7/16-14 x 1-1/4" HHCS 7117 2 31 Front Seal 7204T 1 63* 3/8-24 Locknut, Non-Threaded Ring Gear 7908 12 32 Inspection Plug 6857 1 64* O'Ring, Pump Cavity Cover 7464 1 33 Magnesium Gear Cover K3420-0 1 65 7/16-14 x 1" HHCS 7787 1 34 Flatwasher, Gear Cover				2				10
25* Pump Shaft, Fixed 3424 1 57 1/2-13 Jam Nut, Adjusting Screw 7137 1 26* Pump Gear, Lower 3427 1 58* Magnesium H.D. 8 Rib Right Side Bell K5016-03 1 27* Pump Cear, Upper 3428 1 59 7/16-20 Flanged Locknut 7/177 10 28* Pump Cavity Cover 3426 1 60 3/8-24 x 1" HHCS, Side Bell 7/109 16 29* Screw 8009 6 61 3/8" SAE Flatwasher 7/117 2 30 Bearing 7390 1 62 7/16-14 x 1-1/4" HHCS 7/117 2 31 Front Seal 7204T 1 63* 3/8-24 Locknut, Non-Threaded Ring Gear 7908 12 32 Inspection Plug 6857 1 64* O'Ring, Pump Cavity Cover 7464 1 33 Magnesium Gear Cover K13420-0 1 65 7/16-14 x 1" HHCS 7787 1 34 Flatwasher, Gear Cover <td></td> <td>Magnesium Center Section</td> <td></td> <td></td> <td></td> <td></td> <td></td> <td>1</td>		Magnesium Center Section						1
26* Pump Gear, Lower 3427 1 58* Magnesium H.D. 8 Rib Right Side Bell K5016-03 1 27* Pump Gear, Upper 3428 1 59 7/16-20 Flanged Locknut 7177 10 28* Pump Cavity Cover 3426 1 60 3/8-24 x 1" HHCS, Side Bell 7109 16 29* Screw 8009 6 1 3/8" SAE Flatwasher 7114 16 30 Bearing 7390 1 62 7/16-14 x 1-1/4" HHCS 7114 16 31 Front Seal 7204T 1 63* 3/8-24 Locknut, Non-Threaded Ring Gear 7908 12 32 Inspection Plug 6857 1 64* O'Ring, Pump Cavity Cover 7464 1 33 Magnesium Gear Cover K13420-0 1 65 7/16-14 x 1" HHCS 7787 1 34 Flatwasher, Gear Cover 7114HD 12 66 Press In Coupler 3594 1 35 HHCS, Gear Cover 710				2				1
27* Pump Gear, Upper 3428 1 59 7/16-20 Flanged Locknut 7177 10 28* Pump Cavity Cover 3426 1 60 3/8-24 x 1" HHCS, Side Bell 7109 16 29* Screw 8009 6 61 3/8" SAE Flatwasher 7114 16 30 Bearing 7390 1 62 7/16-14 x 1-14" HHCS 7117 2 31 Front Seal 7204T 1 63* 3/8-24 Locknut, Non-Threaded Ring Gear 7908 12 32 Inspection Plug 6857 1 64* O'Ring, Pump Cavity Cover 7464 1 33 Magnesium Gear Cover K3420-0 1 65 7/16-14 x 1" HHCS 7787 1 34 Flatwasher, Gear Cover 7114HD 12 66 Press In Coupler 3592 1 35 HHCS, Gear Cover 7108 12 67 Pump Coupler 3592 1		Pump Shaft, Fixed		1				1
28* Pump Cavity Cover 3426 1 60 3/8-24 x 1" HHCS, Side Bell 7109 16 29* Screw 8009 6 1 3/8" SAE Flatwasher 7114 16 30 Bearing 7390 1 62 7/16-14 x 1-1/4" HHCS 7117 2 31 Front Seal 7204T 1 63* 3/8-24 Locknut, Non-Threaded Ring Gear 7908 12 32 Inspection Plug 6857 1 64* O'Ring, Pump Cavity Cover 7464 1 33 Magnesium Gear Cover K3420-0 1 65 7/16-14 x 1" HHCS 7787 1 34 Flatwasher, Gear Cover 71108 12 67 Pump Coupler 3594 1		Pump Gear, Lower	3427	1	58	Magnesium H.D. 8 Rib Right Side Bell	K5016-03	
29* Screw 8009 6 61 3/8" SAE Flatwasher 7114 16 30 Bearing 7390 1 62 7/16-14 x 1-1/4" HHCS 7117 2 31 Front Seal 7204T 1 63* 3/8-24 Locknut, Non-Threaded Ring Gear 7908 12 32 Inspection Plug 6857 1 64* O'Ring, Pump Cavity Cover 7464 1 33 Magnesium Gear Cover K3420-0 1 65 7/16-14 x 1" HHCS 7787 1 34 Flatwasher, Gear Cover 7114HD 12 66 Press In Coupler 3592 1 35 HHCS, Gear Cover 7108 12 67 Pump Coupler 3594 1				1				10
30 Bearing 7390 1 62 7/16-14 x 1-1/4" HHCS 7117 2 31 Front Seal 7204T 1 63* 3/8-24 Locknut, Non-Threaded Ring Gear 7908 12 32 Inspection Plug 6857 1 64* O'Ring, Pump Cavity Cover 7464 1 33 Magnesium Gear Cover K3420-0 1 65 7/16-14 x 1" HHCS 7787 1 34 Flatwasher, Gear Cover 7114HD 12 66 Press In Coupler 3592 1 35 HHCS, Gear Cover 7108 12 67 Pump Coupler 3594 1	28*	Pump Cavity Cover	3426	1	60	3/8-24 x 1" HHCS, Side Bell	7109	16
31 Front Seal 7204T 1 63* 3/8-24 Locknut, Non-Threaded Ring Gear 7908 12 32 Inspection Plug 6857 1 64* O'Ring, Pump Cavity Cover 7464 1 33 Magnesium Gear Cover K3420-0 1 65 7/16-14 x 1" HHCS 7787 1 34 Flatwasher, Gear Cover 7114HD 12 66 Press In Coupler 3592 1 35 HHCS, Gear Cover 7108 12 67 Pump Coupler 3594 1	29*	Screw	8009	6				16
32 Inspection Plug 6857 1 64* O'Ring, Pump Cavity Cover 7464 1 33 Magnesium Gear Cover K3420-0 1 65 7/16-14 x 1" HHCS 7787 1 34 Flatwasher, Gear Cover 7114HD 12 66 Press In Coupler 3592 1 35 HHCS, Gear Cover 7108 12 67 Pump Coupler 3594 1		Bearing	7390	1				
33 Magnesium Gear Cover K3420-0 1 65 7/16-14 x 1" HHCS 7787 1 34 Flatwasher, Gear Cover 7114HD 12 66 Press In Coupler 3592 1 35 HHCS, Gear Cover 7108 12 67 Pump Coupler 3594 1				1				12
34 Flatwasher, Gear Cover 7114HD 12 66 Press In Coupler 3592 1 35 HHCS, Gear Cover 7108 12 67 Pump Coupler 3594 1	32	Inspection Plug	6857	1	64	O'Ring, Pump Cavity Cover	7464	1
35 HHCS, Gear Cover 7108 12 67 Pump Coupler 3594 1	33	Magnesium Gear Cover	K3420-0	1	65	7/16-14 x 1" HHCS	7787	1
	34	Flatwasher, Gear Cover	7114HD	12	66	Press In Coupler	3592	1
36 #6 Port Plug 7874S 2 68 Pump Shaft 3593 1	35	HHCS, Gear Cover	7108	12	67	Pump Coupler	3594	1
	36	#6 Port Plug	7874S	2	68	Pump Shaft	3593	1



in 4.12. 4.57 & 4.86 Ratios

4.86 Ring & Pinion Standard

HIGH-TECH & HIGH RELIABILITY **10" RING GEAR - 12 BOLT**

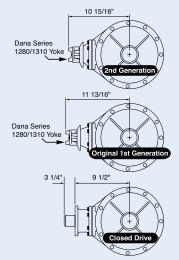
The Non-Quick Change is the lightest full size rear end assembly that Winters offers. There are 20 plus ring and pinion ratios to choose from (see below). Under extreme conditions a circulator and cooler may be required.

Please Note: This assembly uses the same side bells as the conventional quick change, however, the side bells are rotated 180° forward. This will affect mounting brackets, etc., that are welded to tubes if changing tubes over from a Quick Change to a Non-Quick Change.

ASSEMBLIES P/N 4063 - 2-1/2" GN P/N 4060 - Baby Grand P/N 4270 - Wide 5 P/N 4280 - 8 Bolt P/N 4790 - 2" GN

Spindles not included in rear assembly. See page 57. •These assemblies are also available with magnesium castings. When ordering a magnesium assembly, add prefix 'K' to the P/N (Example K4270)

DIMENSIONAL DATA



Drive shaft needs to be 7/8" longer when switching from original 1st generation to 2nd generation.



4.12 Ring & Pinion, 1st Generation 8111 **Pinion Nose Roller Bearing** 8143 8202-XXX EDM Ring Gear (specify ratio) 8208 **Thermal Dispersant Coating** 8218-RP REM® Ring & Pinion 8218-BRG **REM® Bearing** (# is per Bearing) **8298** Low Drag Carrier Seals Aluminum Spool (pg. 32) 8115 8121W Winters Track (pg. 28) Ultralight Alum. Spool (pg. 32) Aluminum Locker (pg. 29) 8130 8171 8171L L. W. Alum. Locker (pg. 29) 8183 Aluminum Triple Track (pg. 27) 10-10 Coupler Su 8198 8231-01 Track Star (pg. 26) Low Drag Brgs, Differential, Steel BELL OPTIONS (pgs. 48-49) 8244S-CT 8136P Lightweight 4 Rib Bell w/ Insp. Plug Heavy Duty 8 Rib Bell w/ Insp. Plug 8155P *Spindles not included. See page 57.

Ball Bearing Support

ASSEMBLY P/N 1265 **Option 8198**

Available for closed drive applications, Winters offers an optional 10-10 coupler support in a heavy duty ball bearing. Bolted on the front end of the Non-Quick Change center section, the housing will accept a standard torque tube and drive shaft. For 10 spline pinion. Available in 4.86, 4.12, and 4.57 only.

Options highlighted in Yellow are Low Drag Options

Options shown in Blue are Popular Options

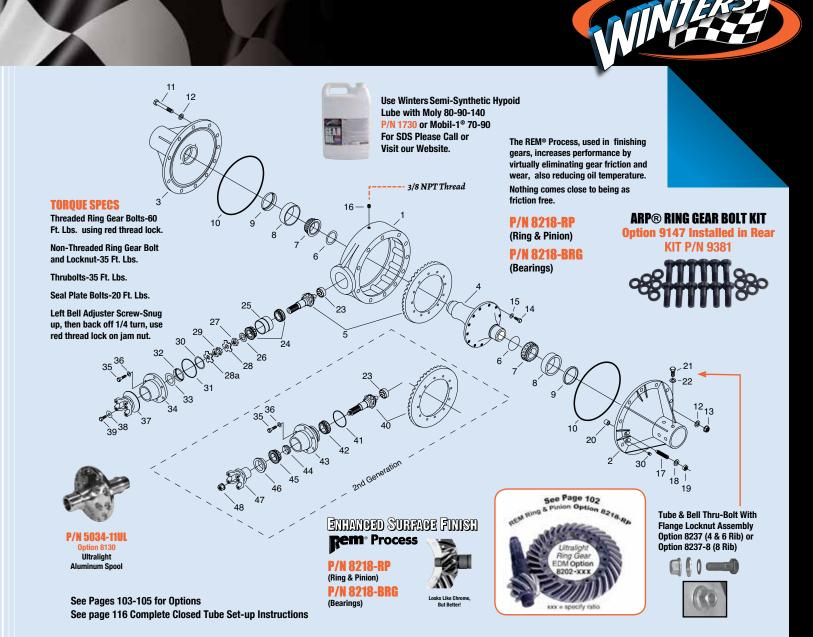
8155PM	Lightweight 8 Rib Bell w/ Insp. Plug
8155PMHD	Heavy Duty 8 Rib Bell, Perm. Mold
8186P	L. W. 6 Rib Bell w/ Insp. Plug
	TUBE OPTIONS
8131	Turned Down Side Tubes
8132*	Alum. 8 Bolt Tubes (Thick Flg/Modified)
8138	Aluminum Tubes w/ Steel Spindles
8140	One Piece Aluminum Tubes
8181L	Camber, Specify Up or Down
8181R	Camber, Specify Up or Down
8190*	Thin Flanged 8 Bolt Tubes
8190A*	Thin Flanged Aluminum 8 Bolt Tubes
8201	Internal Aluminum Tube Seal
8213	2-1/2" Wide 5 Tubes
8237	Tube & Bell Locknut Assy., 4 & 6 Rib
8237-8	Tube & Bell Locknut Assy., 8 Rib
8239**	2-7/8" Aluminum Tubes
8263**	2-7/8" Steel Tubes
9117	2-7/8" Tubes with Spacers
9119**	2-7/8" Tetrad Tubes
9125	One Piece Aluminum Tubes, 1 Ton (pg. 54)

**Order Option 9117 (2 7/8" Spacers)

RING & PINION OPTIONS

81412	4.12 Ratio	81533*	5.33 Ratio
81422	4.22 Ratio	81542*	5.42 Ratio
81428	4.28 Ratio	81550*	5.50 Ratio
81442	4.42 Ratio	81566*	5.66 Ratio
81457	4.57 Ratio	81583*	5.83 Ratio
81462*	4.62 Ratio	81600*	6.00 Ratio
81471*	4.71 Ratio	81617*	6.17 Ratio
81486	4.86 Ratio	81633*	6.33 Ratio
81500*	5.00 Ratio	81650*	6.50 Ratio
81514*	5.14 Ratio	81667*	6.67 Ratio
81528*	5.28 Ratio		

*Available with Integral Flange Pinion Bearing (2nd Generation). Please Note: Option 8143 is not available on ratios 6.00 and higher.



#	DESCRIPTION	P/N	QTY	#	DESCRIPTION	P/N	QTY
1*	Aluminum Non- Quick Change Center Section	6559	1	23*	Roller Bearing, Pinion Nose	7331	1
1*	Magnesium Non- Quick Change Center Section	K6559	1	24*	Bearing Cone, Pinion Shaft	7308	2
2*	Aluminum 4 Rib Left Side Bell	6697-02	1	25*	Bearing Double Cup, Pinion Shaft	7307	1
2*	Magnesium 4 Rib Left Side Bell	K6697-02	1	26	Bearing Washer, Pinion Shaft	5055	1
3*	Aluminum 4 Rib Right Side Bell	6697-01B	1	27	Jam Nut, Pinion Shaft (1-5/16-20 Thread)	5032R	2
3*	Magnesium 4 Rib Right Side Bell	K6697-01B	1	28	Bearing Lockwasher, Pinion Shaft	5056	1
4*	31 Spline Aluminum Spool	5034-11A	1	28a	Bearing Lockwasher, Double Tab	1136	1
5*	4.86 Ratio Ring & Pinion, Standard	5400M**	1	29	Top Nut (1-5/16-20 Thread)	1137	1
6	Shim Kit, Aluminum Spool	5295	1	30	Internal Snap Ring, Seal Plate	7653	1
7	Carrier Bearing Cone, Aluminum Spool	7340	2	31	O'Ring, Seal Plate	7448	1
8*	Bearing Cup, Side Bell	7310	2	32*	Seal, Seal Plate	7204	1
9	Carrier Seal	7205	2	33	.065" Thick Shim	6115-065	1
10*	O'Ring, 4 & 6 Rib Side Bell	7403T	2	34	Seal Plate	K6554	1
10*	O'Ring, 8 Rib Side Bell	7403	2	35	3/8-16 x 1-1/4" HHCS	7107	6
11*	7/16-20 x 5-1/2" HHCS	7176	11	36	3/8" SAE Flatwasher	7114	6
12	7/16" SAE Flatwasher	7178	22	37*	Drive Yoke, Steel, 1310 Series	5038	1
13	7/16-20 Flanged Locknut	7177	11	37*	Drive Yoke, Steel, Threaded, 1310 Series	5038B	1
14	Ring Gear Bolt, Threaded Ring Gear	7852	12	38	Retaining Washer, Drive Yoke	5037	1
15	3/8" Bellville Washer, Threaded Ring Gear	7815	12	39	3/8-24 x 1" HHCS	7109Y	1
16	3/8" Socket Head Pipe Plug	7111B	3		2nd Generation Ring & Pinion		
17*	1/2-13 Adjusting Screw, 4 & 6 Rib Side Bell	6149	1	40*	Ring & Pinion	35XXX**	1
17*	1/2-13 Adjusting Screw, 8 Rib Side Bell	7155	1	41	O'Ring	7490	1
18	1/2" SAE Flatwasher	7167A	1	42	Inner Bearing Cone	7554	1
19	1/2-13 Jam Nut	7137	1	43	Pinion Bearing	7569	1
20	Thrust Block, Adjusting Screw	5010	1	44	Crush Sleeve	2276	1
21	3/8-24 x 3/4" HHCS, 6 Rib Side Bell	7109S	12	45	Outer Bearing Cone	7553	1
21	3/8-24 x 3/4" HHCS, 4 & 8 Rib Side Bell	7109	16	46	Seal	7260	1
22	3/8" SAE Flatwasher	7114	16	47	Drive Yoke	2216	1
23*	Ball Bearing, Pinion Nose	7312	1	48	Pinion Nut	2222	1

*Part Numbers in this list may vary depending on options ordered at time of purchase. Please check the assembly tag included with your rear. **When ordering 2nd Generation Ring & Pinion add prefix 35 to gear ratio. Example P/N 35500 for 5.00 Ratio. See pages 33 & 37.

©2019 Winters Performance Products, Inc. See inside rear cover of catalog or visit web site for limited warranty and venue provision.

INSPIRED BY OUR PASSION FOR DESIGN 10" RING GEAR - 12 BOLT

Ktremeliner

We had the Bonneville Salt Flats in mind when we created this center section and side bells for our 10", 3.08 Ratio Ring & Pinion. Whether you are going for a land speed record or want a different ratio for the track, you will benefit from this Beefed-Up Center Section, Heavy Duty 8 Rib Side Bells with Inspection Plug, Heat Treated Lower Shaft, 22 Spline Change Gears, Heavy Duty Super Cover and the Largest Size Pinion Gear ever in a Quick Change.

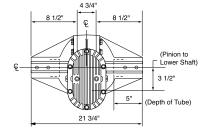
3.08 Ring & Pinion Standard

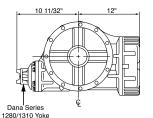
ASSEMBLIES

P/N 4810 - Super Speedway P/N 4825* - Ford® Big Bearing Style (Torino®) P/N 4863 - 2-1/2" GN P/N 4820* - Ford® Big Bearing

[•]Big Bearing Rears accommodate stock Ford[®] 3.150 O.D. Axle Bearings.

DIMENSIONAL DATA







Dana Series 1350 Yoke

OPTIONS

81 **CENTER OPTIONS** 81 Viton Seal, Seal Plate 2.00 Ring & Pinion 8199 81200† 82 81308 3.08 Ring & Pinion 824 81308RR 3.08 Ring & Pinion, Reverse Rotation 81 8208 Thermal Dispersant Coating 81 8218-RP **REM® Ring & Pinion** 81 8218-BRG **REM® Bearing** (# is per Bearing) 81 8298 Low Drag Carrier Seals 81 <mark>8299</mark> **Gundrilled Pinion Shaft** 81 8106-308V VascoMax[®] Lower Shaft 81 8114-35 Steel 35 Spline Spool 81 8115Aluminum Spool (pg. 32)8115-31-200Aluminum Spool, 31 Spline, 2.00 Ratio <mark>820</mark> 82 82 8115-35-200 Aluminum Spool, 35 Spline, 2.00 Ratio 82 8121W 8121W-200 Winters Track (pg. 28) Winters Track, 2.00 Ratio Only 82 91 8130 Ultralight Alum. Spool (pg. 32) 91 8171 Aluminum Locker (pg. 29) 91

Options highlighted in Yellow are Low Drag Options

Options shown in Blue are Popular Options

71L 83-01 31	L. W. Alum. Locker (pg. 29) Aluminum Triple Track (pg. 27) Track Star (pg. 26)
44S-CT	Low Drag Brgs, Differential, Steel
31 32* 38 40 81L 81R 90* 90A*	TIRE OPTIONS Turned Down Side Tubes Alum. 8 Bolt Tubes (Thick Flg/Modified) Aluminum Tubes v/ Steel Spindles One Piece Aluminum Tubes Camber, Specify Up or Down Camber, Specify Up or Down Thin Flanged 8 Bolt Tubes Thin Flanged Aluminum 8 Bolt Tubes
01 213 237 239** 263** 17 19** 25	Internal Aluminum Tube Seal 2-1/2" Wide 5 Tubes Tube & Bell Locknut Assy., 4 & 6 Rib 2-7/8" Aluminum Tubes 2-7/8" Steel Tubes 2-7/8" Tubes with Spacers 2-7/8" Tubes with Spacers 2-7/8" Tetrad Tubes One Piece Aluminum Tubes, 1 Ton (pg. 54)

*Spindles not included. See page 57. **Order Option 9117 (2-7/8" Spacers) †Must use with Differential P/N 8121W-200, 8115-31-200 or 8115-35-200

Thermal Dispersant Coating Option 8208

Aluminum acts as an insulator and holds in heat resulting in higher temperatures inside your rear. This very effective corrosion resistant coating helps cool your rear assembly by dispersing the heat, therefore resulting in cooler operating temperatures!

18



DESCRIPTION	P/N	ΟΤΥ	#
		1	29
		-	30
			31
			31
			32
			- 33
			34
Pinion Bearing Carrier	3440	1	35
3/8-16 x 1" 12pt	7735	6	35
Rear Cone	7308	1	36
Pinion Nut (1-1/2-20-3B Thread)	3179	1	37
Roller Bearing, Lower Shaft	7329	1	38
10-24 x 1/2" BHCS	7869	1	38
Pinion Nut Retainer	3178	1	39
Quick Change Gear Spacer	3194	1	40
Washer	3308	1	41
Quick Change Gear Set (Not Included)	308	1	42
Ball Bearing, Gear Cover	8659	2	44
Gasket, Gear Cover	1764-308	1	45
Aluminum Gear Cover, Less Bearings	5017HD	1	46
3/8" SHCS Pipe Plug	7111AL	4	47
3/8-16 x 4" HHCS, Gear Cover	7108	6	48
	7114HD	6	49
	7403	2	50
Seal, Side Bell	7205	2	51
Bearing Cup, Side Bell	7310	2	52
	7309	2	53
	7340	2	54
			55
	Aluminum Center Section Aluminum Heavy Duty 8 Rib Left Side Bell Aluminum Heavy Duty 8 Rib Right Side Bell 31 Spline Aluminum Steel Spool 3.08 Ratio Ring & Pinion, Standard Front Cone Cup Pinion Bearing Carrier 3/8-16 x 1" 12pt Rear Cone Pinion Nut (1-1/2-20-38 Thread) Roller Bearing, Lower Shaft 10-24 x 1/2" BHCS Pinion Nut Retainer Quick Change Gear Set (Not Included) Ball Bearing, Gear Cover Gasket, Gear Cover Aluminum Gear Cover, Less Bearings 3/8" SHCS Pipe Plug 3/8-16 x 4" HHCS, Gear Cover 3/8" Heavy Duty Flatwasher O'Ring, Side Bell	Aluminum Center Section5012-308Aluminum Heavy Duty 8 Rib Left Side Bell5016-02Aluminum Heavy Duty 8 Rib Right Side Bell5016-0231 Spline Aluminum Steel Spool5034-11A3.08 Ratio Ring & Pinion, Standard25308Front Cone8633Cup86633Pinion Bearing Carrier34403/8-16 x 1" 12pt7735Rear Cone7308Pinion Nut (1-1/2-20-38 Thread)3179Roller Bearing, Lower Shaft732910-24 x 1/2" BHCS7869Pinion Nut Retainer3178Quick Change Gear Spacer3194Washer3308Quick Change Gear Cover8659Gasket, Gear Cover1764-308Aluminum Gear Cover, Less Bearings50171HD3/8-16 x 4" HHCS, Gear Cover71083/8" Heavy Duty Flatwasher7114HDO'Ring, Side Bell7403Seal, Side Bell7403Bearing Cup, Side Bell7310Bearing Cone, Steel Spools & Differentials7309	Aluminum Center Section 5012-308 1 Aluminum Heavy Duty 8 Rib Left Side Bell 5016-02 1 Aluminum Heavy Duty 8 Rib Light Side Bell 5016-308 1 31 Spline Aluminum Steel Spool 5034-11A 1 3.08 Ratio Ring & Pinion, Standard 25308 1 Front Cone 8633 2 Pinion Bearing Carrier 3440 1 3/8-16 x 1" 12pt 7735 6 Rear Cone 7308 1 Pinion Bearing, Lower Shaft 7329 1 10-24 x 1/2" BHCS 7869 1 Pinion Nut (1-1/2-20-38 Thread) 308 1 Quick Change Gear Spacer 3194 1 Quick Change Gear Spacer 3194 1 Washer 3308 1 Quick Change Gear Cover 8659 2 Gasket, Gear Cover 1764-308 1 Aluminum Gear Cover, Less Bearings 5017HD 1 3/8-16 x 4" HHCS, Gear Cover 7104-308 1 Aluminum Gear Cover, Less Bearings 5017HD<

,	but better:		
#	DESCRIPTION	P/N	QTY
29	Shim Kit, Aluminum Spools & Differentials	5295	2
30	Retaining Ring, Lower Shaft	8332	2
31*	Lower Shaft	5003-308	1
31*	Lower Shaft, VascoMax [®]	5003-308V	1
32	Ball Bearing, Lower Shaft	7390	1
33	O'Ring, Seal Plate	7413	1
34	Retaining Ring, Seal Plate, .750" Seal	7652	1
35*	Seal, Seal Plate, .750" Thick Seal	7204T	1
35*	Seal, Seal Plate, .750" Viton Seal	7204V	1
36*	Seal Plate, .750" Seal	5018L	1
37	3/8" SAE Flatwasher	7114	6
38*	3/8-16 x 1" HHCS, Seal Plate	7110	6
38*	3/8-16 x 1-1/4" HHCS, Seal Plate	7107	6
39	Drive Yoke, Steel	3436	1
40	Retaining Washer, Drive Yoke	5037	1
41	3/8-24 x 1" HHCS, Drive Yoke	7109Y	1
42	Ring Gear Bolt, Threaded Ring Gear	8077	12
44	Stud	7863	22
45	7/16" SAE Flatwasher	7178	22
46	7/16-20 Flanged Locknut	7177N	22
47	1/2-13 Adjusting Screw	7155	1
48	1/2" SAE Flatwasher	7167	1
49	1/2-13 Jam Nut, Adjusting Screw	7137	1
50	Thrustblock, Adjusting Screw	5010	1
51	3/8-24 x 1" HHCS, Side Bell	7109	16
52	3/8" SAE Flatwasher	7114	16
53	3/8" Hex Head Pipe Plug	7111	2
54	Bearing Retainer	3258	1
55	Snap Ring Retainer	3193	1
56	1/4-20 x 1/2" BHCS	8087	6



THE DIFFERENCE **IS IN THE DETAILS** 8-3/8" RING GEAR - 10 BOLT

Winters Crate Engine V8 Quick Change gives a new meaning to low drag. Cast from 206 Aluminum (50,000 Ibs tensile, 40,000 lbs yield, 10% elongation), this assembly features a 3.78 Ratio Ring & Pinion standard and an 8-3/8" Ring Gear which reduces flywheel and rotating weight.

Max Rating: 500 HP, 3000 lbs

ASSEMBLIES

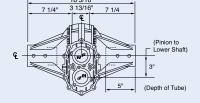
P/N V8-5063 - 2-1/2" GN P/N V8-5260 - Baby Grand

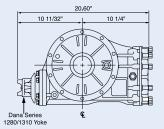
P/N V8-5270 - Wide 5 P/N V8-5280* - 8 Bolt P/N V8-2810 - Super Speedway

P/N V8-6790 - 2" GN **P/N V8-6960 - Short Wide 5**

Spindles not included in rear assembly. See page 57.

DIMENSIONAL DATA







Dana Series 1280/1310 Yoke

OPTIONS

Options highlighted in Yellow are Low Drag Options

Options shown in Blue are Popular Options

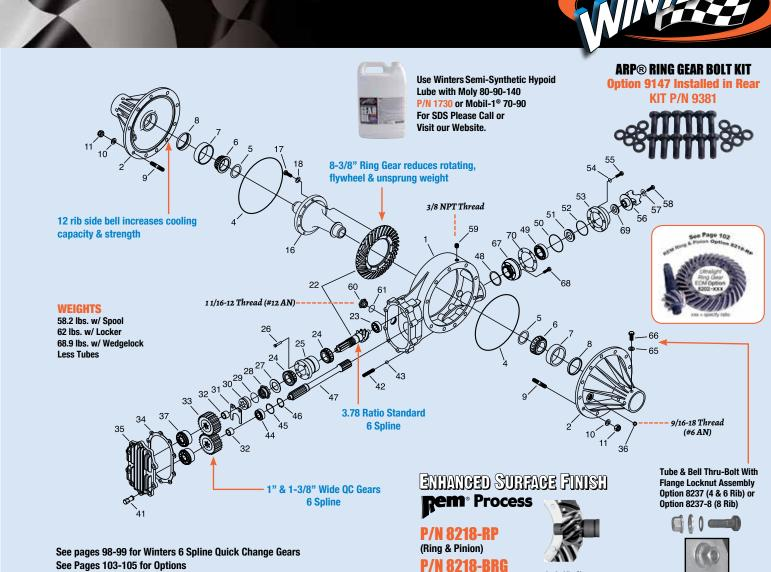
	CENTER OPTIONS
8106	Heat Treated Lower Shaft
8164	4.33 Ratio Ring & Pinion
8165	4.88 Ratio Ring & Pinion
8166	5.13 Ratio Ring & Pinion
8167	5.38 Ratio Ring & Pinion
8169	4.11 Ratio Ring & Pinion
8182B	Aluminum Drive Yoke
8202-XXX	EDM Ring Gear (specify ratio)
8208	Thermal Dispersant Coating
8218-RP	REM® Ring & Pinion
8218-BRG	REM® Bearing (# is per Bearing) Gear Cover w/ Internal Bearings
8225	
8298	Low Drag Carrier Seals
0445	DIFFERENTIAL OPTIONS
8115 8115-28	Aluminum 31 Spline Spool
8171M-28	Aluminum 28 Spline Spool (not for 4.11) Billet Aluminum 28 Spline Locker
8171M-31	Billet Aluminum 31 Spline Locker
8183M	Aluminum Triple Track (4.11 Only)
8183M 8194M-28	Aluminum Triple Track (4.11 Only) Wedgelock, 28 Spline (pg. 30) Spindles not included. See page 57.

8194M-31 Wedgelock, 31 Spline (pg. 30) 8244S-CT Low Drag Brgs, Differential, Steel Turned Down Side Tubes 8131 Alum, 8 Bolt Tubes (Thick Flg/Modified) 8132* 8138 Aluminum Tubes w/ Steel Spindles 8140 One Piece Aluminum Tubes 8181L Camber, Specify Up or Down Camber, Specify Up or Down Thin Flanged 8 Bolt Tubes 8181R 8190* 8190A* Thin Flanged Aluminum 8 Bolt Tubes 8201 8213 Internal Aluminum Tube Seal 2-1/2" Wide 5 Tubes 8237-8 Tube & Bell Locknut Assembly, 8 Rib 8238 Splined Tube 8239** 2-7/8" Aluminum Tubes 8263** 2-7/8" Steel Tubes .156" Wall Thickness 8265-156 2-7/8" Tubes with Spacers 2-7/8" Tetrad Tubes 9117 9119** 9125 One Piece Aluminum Tubes, 1 Ton (pg. 54) **Order Option 9117 (2 7/8" Spacers)



Option 8171M-XX

This locker is a fully automatic locking differential. It delivers spool type traction on the straightaways yet automatically unlocks in corners. Available in 28 or 31 Spline. 58 Lb. springs standard. Other spring rates are available installed in your locker. See Page 29



See page 117 Complete Closed Tube Set-up Instructions

#	DESCRIPTION	P/N	ОТҮ	#	DESCRIPTION	P/N	ОТУ
1	Aluminum Center Section	V8-2524HD	1	37	Bearing, Gear Cover	7532-01	2
2	Aluminum Right Side Bell	V8-3180-01	1	41	3/8-16 Steel High Nut	7794AS	10
3	Aluminum Left Side Bell	V8-3180-01	1	42	3/8-16 x 1-3/4" Stud	7802	10
4	O'Ring, Side Bell	7451	2	43	5/16" Diameter Steel Ball	7398	10
5	Shim Kit, Aluminum Spool	5295	2	44	Bearing, Lower Shaft (Rear)	7534	1
6	Bearing Cone, Aluminum Spool	7340	2	45	Retaining Ring, Rear Bearing	7655	1
7	Bearing Cup, Side Bell	7310	2	46	Retaining Ring, Lower Shaft	7658	1
8*	Seal, Side Bell	7205	2	47*	Lower Shaft	V8-3886	1
8*	Seal, Side Bell, Viton	7283V	2	48	O'Ring	7471	1
9	3/8-16 x 2" Stud	7905	20	49	Bearing, Lower Shaft	7390	1
10	3/8" Belleville Washer	7916	20	50	O'Ring, Seal Plate	7413	1
11	3/8-16 Nylon Locknut	7885	20	51	Seal, Seal Plate, .750" Thick Seal	7204T	1
16*	31 Spline Aluminum Spool	6839-31	1	51	Seal, Seal Plate, .750" Viton Seal	7204V	1
17*	3/8-24 Ring Gear Bolt	7852	10	52	Internal O'Ring, Seal Plate	7474	1
18*	3/8" Belleville Washer	7815	10	53	Seal Plate	5018	1
22*	3.78 Ratio Ring & Pinion, Standard	6811	1	54	3/8" Flatwasher	7114	6
23*	Ball Bearing, Pinion Nose	7392	1	55	3/8-16 x 1" HHCS	7110	6
24	Bearing Cone, Pinion Shaft	7527	2	56*	Drive Yoke, Steel, 1310 Series	3533	1
25	Flanged Double Cup, Pinion Shaft	7525	1	56*	Drive Yoke, Aluminum, 1310 Series	5038A	1
26	3/8-16 x 1" BHCS (Torx®)	9308	5	57	Retaining Washer, Drive Yoke	5037	1
27	Bearing Washer, Pinion	6824	1	58	3/8-24 x 1" HHCS	7109Y	1
28	Pinion Nut (1-1/4-20-2B Thread)	6821	1	59	3/8" Socket Pipe Plug	7111B	3
29	O'Ring, Pinion Nut	7455	1	60	Small Inspection Plug with O'Ring	6857	1
30	Pinion Nut Retainer	6822	1	61	O'Ring, Small Inspection Plug	7454	1
31	Bearing Retainer	6751	1	65	3/8" SAE Flatwasher	7114	16
32	Gear Spacer (1" Gears Only)	1372	2	66	3/8-24 x 3/4" HHCS	7109S	16
33	1" Wide Quick Change Gear Set (Not Included)	4400	1	67	Seal Plate Adapter	3887	1
33	1-3/8" Wide Quick Change Gear Set (Not Included)	4500	1	68	3/8-16 x 1-3/4" 12pt	7861	6
34	Gasket, Gear Cover	6703	1	69*	Spacer, Drive Yoke (Not Used w/3533)	6532	1
35	Gear Cover	3056	1	70	Gasket, Seal Plate	4814	1
36	#6 AN Port Plug	7874S	3				

(Bearings)

Looks Like Chrome

But Better!

Mini Non-Quick Change

QUALITY.... **PLAIN & SIMPLE**

8-3/8" RING GEAR - 10 BOLT

The Mini Non-Quick Change features an 8-3/8", 3.78 Ratio Ring & Pinion, 28 or 31 Splined Aluminum Spool and 4 Rib Side Bells. Better for cars under 2600 lbs and 550 HP.

Center Section is available in aluminum only. Order Option 8117 for magnesium Side Bells.



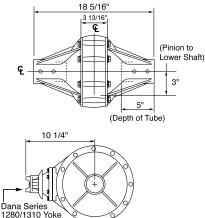
3.78 Ring & Pinion Standard

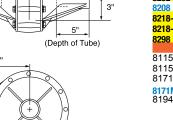
ASSEMBLIES

P/N 4063M - 2-1/2" GN P/N 4260M - Baby Grand P/N 4270M - Wide 5 P/N 4790M - 2" GN

OPTIONS

DIMENSIONAL DATA







Options highlighted in Yellow
are Low Drag Options

Options shown in Blue are Popular Options

3194M-31	Wedgelock, 31 Spline (pg. 30)
3244S-CT	Low Drag Brgs, Differential, Steel
	THRE OPTIONS
3131	Turned Down Side Tubes
3132*	Alum. 8 Bolt Tubes (Thick Flg/Modified)
3138	Aluminum Tubes w/ Steel Spindles
3140	One Piece Aluminum Tubes
3181L	Camber, Specify Up or Down
3181R	Camber, Specify Up or Down
3190*	Thin Flanged 8 Bolt Tubes
3190A*	Thin Flanged Aluminum 8 Bolt Tubes
3201	Internal Aluminum Tube Seal
3213	2-1/2" Wide 5 Tubes
3237	Tube & Bell Locknut Assembly
9125	One Piece Aluminum Tubes, 1 Ton (pg. 54)

*Spindles not included. See page 57.



12 Rib Bells Standard

Thermal Dispersant Coating Option 8208

While being 1/3 lighter than aluminum, magnesium acts as an insulator and holds in heat resulting in higher temperatures inside your rear. This very effective corrosion resistant coating helps cool your rear assembly by dispersing the heat, therefore resulting in cooler operating temperatures!



The REM® Process, used in finishing gears, increases performance by virtually eliminating gear friction and wear, also reducing oil temperature. Nothing comes close to being as friction free.

g

10

P/N 8218-RP (Ring & Pinion)

P/N 8218-BRG (Bearings)

ARP® RING GEAR BOLT KIT Option 9147 Installed in Rear



13

2 31 32 33 31 32 33 31 32 33

(#6 AN) 33
Tube & Bell Thru-Bolt With

Flange Locknut Assembly Option 8237 (4 & 6 Rib) or Option 8237-8 (8 Rib)



32

ЗÓ

10

16

6

Use Winters Semi-Synthetic Hypoid Lube with Moly 80-90-140 P/N 1730 or Mobil-1[®] 70-90 For SDS Please Call or Visit our Website. See pages 98-99 for Winters 6 Spline Quick Change Gears See Pages 103-105 for Options See page 117 Complete Closed Tube Set-up Instructions

ee Page 102

in Or

ion 8218.RP

Aluminum Non-Quick Change Center Section ESCRIPTIO Spacer P/ ΡΛ ΤY V8-2518 18 295 2* 3* Aluminum 12 Rib Left Side Bell V8-3180-01 19 Bearing Cup 2519 Aluminum 12 Rib Right Side Bell V8-3180-01 1 20 Washer 7114 6 4' 5' 31 Spline Aluminum Spool 6839 21 22 3/8-16x1 HHCS 7110 6 3.78 Ratio Ring & Pinion, Standard (6 Spline) 6811 1 Pinion Nut 2892 6* 7* Shim Kit, Aluminum Spool 23 5295 Seal 7204 1 7340 Snap Ring Bearing Cone, Aluminum Spool 24 2 7652 1 8* 9 Output Flange Retaining Washer, Drive Yoke 3/8-24 x 1" HHCS 25 26 Bearing Cup, Side Bell 7310 2 2 2521 5037 Carrier Seal 7205 O'Ring, 4 Rib Side Bell Ring Gear Bolt, Threaded Ring Gear 3/8" Belleville Washer, Threaded Ring Gear 3/8-24 x 3/4" HHCS, 4 Rib Side Bell 3/6" SAE Flatwasher 2 27 10* 7451 7109Y 5856 11 7852 10 28 Yoke 1 3/8-16x1 Ferry Head Screw 7735 12 13 7815 10 29 4 7109S 30 Stud 7905 20 16 31 3/8" Belleville Washer 14 7114 16 7916 20 Ball Bearing, Pinion Nose Bearing Cone, Pinion Shaft 15' 32 20 7392 3/8-16 Nylon Locknut 7885 1 16 17 33 #6 AN Port Plug 2 7527 7874S O'Ring 8404



HIGH PERFORMANCE REAR ENDS 7" RING GEAR - 10 BOLT

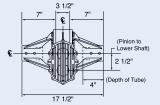
Who else but Winters. Quick Change Rear too big?.... Not anymore! Completely designed from the ground up, Winters 7" Quick Change is compact and strong. This assembly uses efficient Spiral Bevel Ring & Pinion, 31 Spline Aluminum Spool and 2-1/2" Steel Side Tubes. To you, it's more than just a race car, so get more than just a rear end.

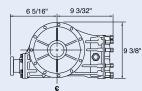
P/N 72790 - 2" GN P/N 73265 - Toyota® Style Tube Ends P/N 72270 - Wide 5 P/N 72063 - 2-1/2" GN P/N 72260 - Baby Grand

ASSEMBLIES

•These assemblies are also available with magnesium castings. When ordering a magnesium assembly, add prefix 'K' to the P/N (Example K72260)

DIMENSIONAL DATA





D	P 1	DI	NS	5
-				

Options highlighted in Yellow are Low Drag Options Options shown in Blue are Popular Options

	CENTER OPTIONS	
81378-7	3.78 Ratio Ring & Pinion, Standard	
81457-7	4.57 Ratio Ring & Pinion	
81513-7	5.13 Ratio Ring & Pinion	
8208	Thermal Dispersant Coating	
8202-7-378	EDM Ring Gear Magnesium Center	
8216	Magnesium Center	
8218-RP	REM® Ring & Pinion	
8218-BRG	REM® Bearing (# is per Bearing) Yoke, 1310 Series	
8227	Yoke, 1310 Series	
<mark>8298</mark>	Low Drag Carrier Seals	
	DIFFERENTIAL OPTIONS	
8115	Aluminum 31 Spline Spool	
8115-28	Aluminum 28 Spline Spool (not for 4.11)	
8171M-28	Billet Aluminum 28 Spline Locker	

<mark>8171M-31</mark>	Billet Aluminum 31 Spline Locker
8194M-28	Wedgelock, 28 Spline (pg. 30)
8194M-31	Wedgelock, 31 Spline (pg. 30)
8244S-CT	Low Drag Brgs, Differential, Steel
	TUBE OPTIONS
8181L	Camber, Specify Up or Down
8181R	Camber, Specify Up or Down
<mark>8201</mark>	Internal Aluminum Tube Seal
8237	Tube & Bell Locknut Assembly
8140	One Piece Aluminum Tube
	RING & PINION OPTIONS
81378-7	3.78 Ratio, Standard
81457-7	4.57 Ratio
81513-7	5.13 Ratio

Thermal Dispersant Coating - Option 8208

While being 1/3 lighter than aluminum, magnesium acts as an insulator and holds in heat resulting in higher temperatures inside your rear. This very effective corrosion resistant coating helps cool your rear assembly by dispersing the heat, therefore resulting in cooler operating temperatures!






4 lbs 9 oz

Lightweight Gundrilled Axles

Made from preheat treated ETD-150 with a 15/16" gundrilled hole. Recommended for light duty applications, these axles are super light. Popular lengths available are 16" and 29-1/2", featuring a 3-1/2", 31 spline end that may be cut down 1-1/2" for shorter applications.



Axle Adapter P/N 3665

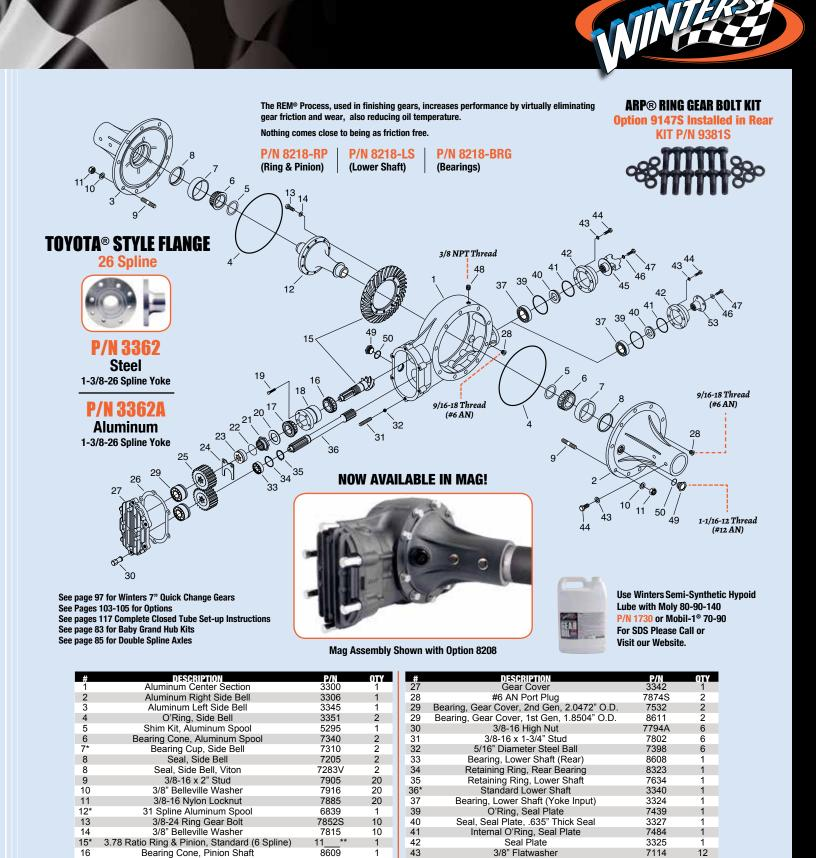
Allows use of stock Toyota® axles with 31 spline aluminum spool.



Option 8227 1310 Series Yoke



2-1/2" Baby Grand Tube & Spindle Assembly P/N 3363A



*Part Numbers in this list may vary depending on options ordered at time of purchase. Please check the assembly tag included with your rear. **Last 3 digits depict ratio. Example: 11378 = 3.78:1

45'

3/8-16 x 1" HHCS

Drive Yoke, Steel

Retaining Washer, Drive Yoke

3/8-24 x 1" HHCS

3/8" Socket Pipe Plug

Inspection Plug

O'Ring, Inspection Plug Drive Yoke, Toyota[®], Standard Steel

Drive Yoke, Toyota®, Standard Aluminum

6821-03

Bearing Cone, Pinion Shaft

Flanged Double Cup, Pinion Shaft

3/8-16 x 1" BHCS (Torx®)

Bearing Washer, Pinion Pinion Nut (1-1/8-18 Thread)

O'Ring, Pinion Nut

Pinion Nut Retainer

Bearing Retainer

Quick Change Gear Set (Not Included)

Gasket, Gear Cover

21 22

24

7109Y

7111B

3362A

10" Differentials | Trackstar



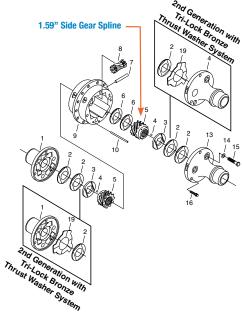
A DIFFERENTIAL OF RESEARCH, HIGH-TECH & HIGH PERFORMANCE MORE FORWARD BITE THAN ANY OTHER DIFFERENTIAL EVER BUILT!

The Trackstar is the only crossed axis gear assembly where both worm and side gears are completely encased in a heat treated 4140 Center Housing. This design eliminates housing flex, maintaining close tolerance gear meshing under load conditions. This increases traction on virtually all track surfaces. During operation, oil is scooped (oil level must be maintained) and gears are automatically lubricated. 7075-T6 End Cap reduces rotating weight to 21 lbs 3 oz. It offers a level of refinement that other differentials will be measured against for years. Winters Trackstar is unparalled! Note: Axle lengths may vary when changing from a spool to a differential. Refer to pages 108-112.

P/N 3224-01

2nd Generation with Tri-Lock Bronze Thrust Washer System Option 8231-01 Installed In Rear | 2.031" Bearing Diameter 21 lbs 3 oz P/N 3224-01R For use with Reverse Rotation Only Option 8231-01R Reverse Rotation Trackstar Installed In Rear

Application - Open | Max. Power - Open | Race Length - Open Stagger - 1-1/4 - 1-3/4" (Best Results) | Oil - Mobil 1[®] 70-90



PLEASE NOTE:

When ordering differential replacement or components, please specify Serial # and P/N of differential when placing order.

2ND GENERATION

The 2nd Generation Trackstar differential is a torque multiplier that works through the use of friction, generated by thrust forces from the internal gearing, as well as the Tri-Lock Bronze Thrust Washer System. This helps multiply what torque is available from the wheel that is starting to spin up or lose traction and sends that available torque to the slower turning wheel with the better traction.

Assembly Includes

		400	
#	DESCRIPTION	P/N	QTY
1	Side Housing	3185	1
2	Grooved Thrust Washer	7547-03	4
3	Keyed Thrust Washer	3205	2
4	Steel Ball	7399	2
5	Side Gears	3204	2
6	Grooved Thrust Washer	7570-03	2
7	Axle Pin	3214	6
8	Pinion Gear	1709	6
9	Center Housing	3158	1
10	Retainer Pin	3216	6
13	Side Housing	3184	1
14	Washer	8719	6
15	1/2-20 x 1-1/2" HHCS	8058	6
16	5/16-18 x 1-1/4" 12pt	7162	6
17*	Oil Scoop	3206	3
18*	Screws, Oil Scoop	7938	6
	2ND GEN SET-UP		
1	Side Housing	3185	1
2	Grooved Thrust Washer	7547-03	2
4	Side Housing	3184	1
19	Tri-Lock Bronze Thrust Washer	12367	1

Worm & Side Gears Completely Encased

Heat Treated 4140 Center Housing

Benefits Of Running A Trackstar Assembly

- Increased straight-a-way speed due to decreased stagger.
- Since torque is applied with reference to the difference in inside and outside wheel speeds, corner entry and exit speeds increase.
- Tire life improved due to limited wheel slippage.
- Adapts well to changing track conditions.
- Gear design allows instant torque sensing and transfers the power to the wheel with the most traction.



Triple Track

Option 8183 Installed In Rear 2.031" Bearing Diameter 13 lbs 10 oz

Application - Circle Track Max. Power - 550-600 HP Race Length - 35-125 Laps **Stagger** - 1-1/4 - 1-3/4" (Best Results) **Oil** - Mobil 1[®] 70-90

The Triple Track Traction Control Differential: Race Tested and Improved! This assembly uses crossed axis worm drive gearing with a one piece 7075-T6 Billet Aluminum Housing. Pound for pound nothing comes close. In low horsepower race cars the major disadvantage of other crossed axis worm drive gear units is its mass and weight involved. The result is a high amount of rotational inertia (flywheel effect). This is relieved by using a one piece 7075-T6 Billet Aluminum Housing. This unit will bolt in any full size quick change with a 10" ring gear, as well as the full size rear with 8" ring gear.

Note: Axle lengths may vary when changing from a spool to a differential. Refer to pages 108-112. Too much lube can cause problems as well as too little. Check your level! See the Frequently Asked Questions page for proper fill and level instructions.



Shown With Option 8218-DG **REM Differential Gears** See page 102

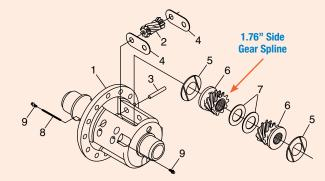
Benefits Of Running A Triple Track Assembly

- Increased straight-a-way speed due to decreased stagger.
- Since torgue is applied with reference to the difference in inside and outside wheel speeds, corner entry and exit speeds increase.
- Tire life improved due to limited wheel slippage.
- · Adapts well to changing track conditions.
- · Gear design allows instant torque sensing and transfers the power to the wheel with the most traction.

PLEASE NOTE:

When ordering differential replacement or components, please specify Serial # and P/N of differential when placing order.

#



Assembly Includes

#	DESCRIPTION	P/N	QTY
1	Main Housing	1679	1
2	Pinion Gear	1709	6
3	Axle Pin	2298	6
4	Wear Plate	1586	6
5	Grooved Thrust Washer	1718	2
6	Side Gear	2238	2
7	Thrust Washer	7570-03	2
8	Retainer Pin	1608	3
9	1/4-20 x 5/8" 12pt	8009	6



P/N 6513-31 Option 8121W Installed In Rear P/N 6513P-31 Option 8121P Installed In Rear

2.031" Bearing Diameter 20 lbs 11 oz

CNC machined to exacting tolerances. This virtually unbreakable, parallel design automatically senses wheel spin and delivers positive traction.

Torque Specs: Torque to 120 ft lbs with Red Loctite®.



<u>Assembly Includes</u>

12.2			
	#	DESCRIPTION	
	1	1/2-20 x 2" HHCS	7
(10 2.31 " Side	2	Spring Washer	7
	3*	Left Side Housing	6
Bear Spline	4	Bushing	1
e f	5	Wear Plates	6
🍽 (🗐 🖉 🖕 🕺	6	Left Side Gear	63
			*Mu:
4 600		When ordering di	ffere

DESCRIPTION	P/N	ОТУ	#	DESCRIPTION	P/N	QTY
1/2-20 x 2" HHCS	7113	4	7	Left Pinion Gear	6329-01	4
Spring Washer	7773	8	8*	Center Housing	6361	1
Left Side Housing	6359	1	9	Right Pinion Gear	6329-02	4
Bushing	1459	4	10	Right Side Gear	6330-01	1
Wear Plates	6315	2	11*	Right Side Housing	6360	1
Left Side Gear	6330-02	1	12	1/2-20 x 1-1/2" HHCS	8058	4

*Must be purchased as a complete unit.

PLEASE NOTE:

en ordering differential replacement or components, please specify Serial # and P/N of differential when placing order.

<u>WINTERS OFFSET TRACK</u>

P/N 3090

Option 8121WOT Installed In Rear

2.031" Bearing Diameter 19 lbs 3 oz

What separates this assembly from all others? The ring gear bolts directly to the center housing, not the end cap. Eliminating end cap deflection, this design increases structural strength and assures consistent operation. The left and right oil scoop system maintains proper internal lubrication. Offset design may require different axle lengths.





LIGHTWEIGHT BILLET **ALUMINUM LOCKER**

P/N 5114-01L **Option 8171L Installed In Rear** 2.031" Bearing Diameter 10 lbs 13 oz

Winters Lightweight Aluminum Locker reduces rotating and unsprung weight. At 10 lbs 13 oz... nothing comes close! This assembly requires a 1" longer right axle and a 1" shorter left axle than the standard locker assembly. Comes standard with 78 lb factory calibrated springs installed. Locker spring rates are laser etched on the housing. Other spring rates are available (see options below).

Torque Specs: Torque to 25 ft lbs with Red Loctite®.

FACT: Locker assemblies are speed sensitive, not torque sensitive. Whichever wheel travels faster is going to unlock.

BILLET ALUMINUM LOCKER

P/N 5114-01

Option 8171 Installed In Rear 2.031" Bearing Diameter

13 lbs 8 oz

This locker is a full automatic locking differential. It delivers spool-type traction on the straightaways yet automatically unlocks in the corners. Comes standard with 78 lb factory calibrated springs installed. Other spring rates are available (see options below).

Torque Specs: Torque to 30 ft lbs. Backoff. **Re-torque to 20 ft lbs.**

Note: Axle lengths may vary when changing from a spool to a differential. Refer to pages 108-112.

LOCKER INTERNAL ASSEMBLY

P/N 1390

See page 31 for individual internal parts.



Option 8218-LIA **REM® Finish Locker** Internal Assembly.

LOCKER SPRINGS

All Winters springs are tested to ensure accuracy within 2 lbs of rated category.

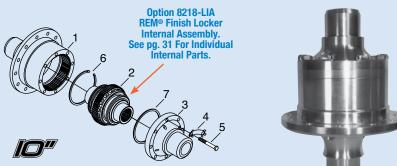
DESCRIPTION	APPLICATION	P/N	OPTION
Side Gear Spring, Orange, 58 lb	10" QC, 8-3/8" QC	1280O	8214-58
Side Gear Spring, Blue, 68 lb	10" QC, 8-3/8" QC	1280B	8214-68
Side Gear Spring, Yellow, 78 lb	10" QC, 8-3/8" QC	1280Y	Standard
Side Gear Spring, Red, 90 lb	10" QC, 8-3/8" QC	1280R	8214-90



Retaining rings sandwich locker assembly eliminating housing wear and inconsistent locker function.

	Accounting monated											
#	DESCRIPTION	P/N	QTY	#	DESCRIPTION	P/N	QTY					
1*	Main Housing	2880	1	5	3/8-16 x 1-1/4" 12pt	7713	12					
2	Locker Internal Assembly	1390	1	6	Retaining Ring	3066	1					
3*	Cover	2881	1	7	Retaining Ring	8329	1					
4	Washer	7151	12									

*Must be purchased as a set.



2.33" Side Gear Spline

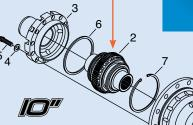
Too much lube can cause problems as well as too little. Check your level! See the Frequently Asked Questions page for proper fill and level instructions.

Assembly Includes

#	DESCRIPTION	P/N	OTY		#	DESCRIPTION	P/N	QTY
1*	Main Housing	6910	1	1	5	3/8-16 x 3-1/4" HHCS	7823	8
2	Locker Internal Assembly	1390	1		6	Retaining Ring	8329	1
3*	Cover	6911	1	L -	7	Retaining Ring	3066	1
4	Lock Tab	1589	4					

*Must be purchased as a set.

Option 8218-LIA **REM®** Finish Locker **Internal Assembly.** See pg. 31 For Individual Internal Parts.



2.33" Side Gear Spline

Assembly Includes



BILLET ALUMINUM LOCKER

P/N 1791-28 (28 SPLINE) Option 8171M-28 Installed In Rear P/N 1791-31 (31 SPLINE) Option 8171M-31 Installed In Rear 2.031" Bearing Diameter 7 lbs 12 oz

This locker is a full automatic locking differential. It delivers spool type traction on the straightaways yet automatically unlocks in the corners. Available in 28 or 31 Spline. Comes standard with 58 lb factory calibrated springs installed. Other spring rates options are available (see pg. 29).





IMPORTANT

A clearance chamfer must be applied to the ring gear in order for this locker to seat properly.

<u>Assembly Includes</u>

#	DESCRIPTION	P/N	QTY	#	DESCRIPTION	P/N	QTY
1*	Main Housing	1786	1	4	Locker Internal Assembly	1774**	1
2*	Cover	1785	1	5	1/4-20 x 1/2" FHCS	7996	5
3	Spacer	1789	1				
	*Must be purchased a	is a set.		**Specify 28 or 31 Spline (Ex.	1774-31)		

WEDGELOCK

P/N 1792-28 (28 SPLINE) Option 8194M-28 Installed In Rear

P/N 1792-31 (31 SPLINE)

Option 8194M-31 Installed In Rear

2.031" Bearing Diameter

14 lbs 8 oz

The Wedgelock features a parallel gear design which automatically senses wheel spin and delivers positive traction.

PLEASE NOTE:

When ordering differential replacement or components, please specify Serial # and P/N of differential when placing order.



1.50" Side Gear Spline VS 6 5 4 1.75" Side Gear Spline 1.75" Side Gear Spline 9. 2

Assembly Includes

#	DESCRIPTION	P/N	QTY	#	DESCRIPTION	P/N	QTY
1*	Main Housing	1687	1	6	Pinion Gear, Long	1692-02	5
2*	Cover	1688	1	7	Scalloped Spacer	1996	1
3†	Side Gear, Right	1693-xxA	1	8	1/4-28 x 1" 12pt	8796	5
4†	Side Gear, Left	1693-xxB	1	9	Belleville Washer	2113**	1
5	Pinion Gear, Short	1692-01	5				

*Must be purchased as a set.

†Specify 28 or 31 Spline (Ex. 1693-31A) **Washer is used in preload application only.

ALUMINUM TRIPLE TRACK

P/N 2297M

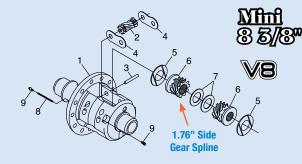
Option 8183M Installed In Rear

2.031" Bearing Diameter 13 lbs 8 oz

The 31 Spline Aluminum Triple Track assembly features crossed axis worm drive gearing with a one piece, 7075-T6 Billet Aluminum Housing. Available for 4.11 Ratio Ring & Pinion Only.

Note: Axle lengths may vary when changing from a spool to a differential. Refer to pages 108-112.





Assembly Includes

#	DESCRIPTION	P/N	ОТҮ	#	DESCRIPTION	P/N	ОТУ
1	Main Housing, Mini	1679M	1	6	Side Gear	2238	2
2	Pinion Gears	1709	6	7	Thrust Washer	7570-03	2
3	Axle Pin	2298	6	8	Retainer Pin	1608	3
4	Wear Plate	1586	6	9	1/4-20 x 5/8" 12pt	8009	6
5	Grooved Thrust Washer	1718	2				



DIFFERENTIAL COMPONENTS

STEEL SPOOLS AND DIFFERENTIALS

2.000" JOURNAL

# DESCRIPTION P/N 1 Carrier Bearing Race 7310 2 Carrier Bearing Cone (2.000") 7309 3 Checking Bearing Cone (2.000") 5138 LOW DRAG! P/N 7309ACS Angular Contact Bearings w/ Steel Balls Refer to page 118 for individual bearings.	1 2 2 1 2 COEVERT			3
ALUMINU	M SPOOLS AND DIFFERENTIALS			
	2.031" JOURNAL			4
Purchase Separately P/N 7340ACS Angular Contact Bearings w/ Steel Balls Refer to page 118 for individual bearings.				
	LOCKER PARTS			
All Winters springs are tested	5 6 7 0 0 0 0 0 0 0 0 0 0 0 0 0 0 0 0 0 0 0	8 9 0 0 0 0 0 0		
	# DESCRIPTION	APPLICATION	P/N	OPTION
DIFFERENTIAL LOCK UP PLUG KITS	1 31 Spline Side Gear (Original Locker) 1 12 Spline Side Gear (Original Locker) 2 Stainless Steel Side Gear Spring (Original Locker) 3 31 Spline Side Gear (Pre '99 Late Model Locker) 2 Scher Gear (Pre '99 Late Model Locker)	10" QC 10" QC 10" QC 10" QC 10" QC	5519-01 5519-02 5520 1120	
31 Spline P/N 6789L	 3 28 Spline Side Gear (Pre '99 Late Model Locker) 4 Spring Retainer 5 31 Spline Side Gear (Pre '99 Late Model Locker) 5 28 Spline Side Gear (Pre '99 Late Model Locker) 6 Spring Retainer 7 Locker Spring, Orange, 58 lb 	10" QC 10" QC, 8-3/8" QC 8-3/8" QC 8-3/8" QC 10" QC, 8-3/8" QC 10" QC, 8-3/8" QC 10" QC, 8-3/8" QC	1122 2279 2064 1968 2313 12800	 8214-58
31 Spline P/N 6789	7Locker Spring, Blue, 68 lb7Locker Spring, Yellow, 78 lb7Locker Spring, Red, 90 lb7Locker Spring, 100 lb8Splined Disc Spring Retainer9Center Cam10Retaining Ring11Center Gear, 15 Tooth	10" QC, 8-3/8" QC 10" QC, 8-3/8" QC	1280B 1280Y 1280R 1280-100 2312 2311 8343 2310	8214-68 Standard 8214-90 8214-100

SPOOLS



Gtreulators

#	DESCRIPTION	WEIGHT	BRG DIA	P/N	OPTION
1	31 Spline Aluminum Spool, 10"	5 lbs 12 oz	2.031"	5034-11A	8115
2	31 Spline Ultralight Aluminum Spool, 10"	5 lbs 2 oz	2.031"	5034-11UL	8130
3	31 Spline Aluminum Spool, Mini 8-3/8", V8	3 lbs 11 oz	2.031"	6839-31	8115
3	28 Spline Aluminum Spool, Mini 8-3/8", V8	3 lbs 14 oz	2.031"	6839-28	8115-28
3	31 Spline Aluminum Spool, Mini 4.11 Only	5 lbs 1 oz	2.031"	1513-31	8195-31

SPRINT GEAR COVER PUMP ASSEM

P/N 3792 Gear Cover Assembly & Lower Shaft (10") P/N 3792-02 Gear Cover Assembly & Lower Shaft (8")

P/N 3792-01 Gear Cover Assembly Only

Option 8264

By far the trickest rear end pump assembly ever! This cover installs in minutes and fits all 10" rear ends. Extends no further than existing cover nuts.

#6 AN Inlet & Outlet Port

See page 46 for Oil Screen Assembly P/N 3720

RIFE		Assembly Includes							
	#	DESCRIPTION	P/N	QTY	#	DESCRIPTION	P/N	QTY	
	1	Aluminum Gear Cover	2959	1	6	Bearing Retainer	3258	1	
	2	Aluminum Pump Cover	2965	1	7	1/4-20 x 1/16" BHCS	8083	6	
	3	Rubber Gasket	2960	1	8	10-24 x 3/8" SHCS	7938	16	
	4	Pump Gear	2961	2	9*	Lower Shaft, 10"	2963	1	
SCREEN FILTER (DESIRABLE)	5	Bearing	8659	2	9*	Lower Shaft, 8"	4951P	1	
SHOWN USING CONVENTIONAL ENGINE ROTATION (CLOCKWISE FROM FRONT, COUNTER CLOCKWISE FROM REAR)		C C							

*P/N may vary depending on options ordered. See page 43 for Lower Shaft Options.

6

PUMP ASSEMBLY P/N 5305 **Option 8110**

This pump assembly fits all Winters 10" rear ends. This is a practical way to lower the oil temperature during long races by circulating lube through a cooler (cooler not included).

For Heat Treated Lower Shaft add Option 8106 when ordering.


Please Note: This pump assembly requires a shorter (1-3/8") drive shaft.



	noooning more		
#	DESCRIPTION	P/N	QTY
1	O'Ring, Seal Plate	7413	1
2	Pump Housing	5306	1
3	Rotor Assembly for Pump	5303	1
4	Driver Spacer	5304	1
5	Sealing Ring	2318	1
6	Spacer	2309	1
7	O'Ring, Pump Housing	7412	1
8	Pump Housing	5299-01	1
9	O'Ring	7489	1
10*	Seal, Seal Plate	7204T	1
10*	Seal, Viton, Seal Plate	7204V	1
11	Roll Pin	8028	1
12	O'Ring	7488	1
13	Seal Retainer	2267	1
14	Retaining Ring, Seal Plate	8300	1
15	5/16-18 x 1" Screw	7193	2
16	3/8" SAE Flatwasher	7114	6
17	3/8-16 x 2-1/4" HHCS	7192	6
18	Standard Lower Shaft, Pump	5003-03	1

Assembly Includes

*P/N may vary depending on options ordered.



Straight Mounting Bracket

3397

1



RING & PINION NON-QUICK CHANGE ASSEMBLIES

INTEGRAL FLANGE PINION BEARING



2N	
Pinion Nose Roller Bearing	

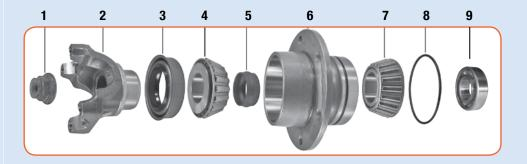
lo"

10" NON-QUICK CHANGE D GENERATION

Available Ratios												
RATIO	P/N w/o BRGS	P/N w/ BRGS	RATIO	P/N w/o BRGS	P/N w/ BRGS							
4.12	35412	36412	5.42	35542	36542							
4.22	35422	36422	5.50	35550	36550							
4.28	35428	36428	5.66	35566	36566							
4.42	35442	36442	5.83	35583	36583							
4.62	35462	36462	6.00	35600	36600							
4.71	35471	36471	6.17	35617	36617							
5.00	35500	36500	6.33	35633	36633							
5.14	35514	36514	6.50	35650	36650							
5.28	35528	36528	6.67	35667	36667							
5.33	35533	36533										

P/N 7331 **Option P/N 8143** (not available on ratios 6.00 and higher)

Our Flanged Pinion Bearing Assembly is designed for all Heavy Duty Non-Quick Change applications. Extend ring and pinion life with this spread bearing assembly that bolts in place for added pinion support. An integral seal and o'ring are incorporated into the bearing race.



Assembly Includes

#	DESCRIPTION	P/N	QTY
1	3/4-20 Flanged Pinion Nut	2222	1
2	Drive Yoke, 1310 Series	2216	1
3	Seal, Buna "N"	7260	1
4	Outer Bearing Cone	7553	1
5	Crush Sleeve	2276	1
6	Flanged Bearing Race	7569	1
7	Inner Bearing Cone	7554	1
8	O'Ring	7490	1
9	Ball Bearing	7312	1

STANDARD PINION BEARING



Pinion Nose Roller Bearing P/N 7331

10" NON-QUICK CHANGE

1ST GENERATION M (4.86 RING AND PINION W/ BEARINGS)

1 86 RING AND PINION W/O REARINGS)

M (4.12 RING AND PINION W/ BEARINGS) (4.12 RING AND PINION W/O BEARINGS)

P/N 42457 (4.57 RING AND PINION W/ BEARINGS) Option P/N 8143 (not available on ratios 6.00 and higher) P/N 41457 (4.57 RING AND PINION W/O BEARINGS)

ENHANGED SURFACE FINISH

em[®] Process P/N 8218-RP (Ring & Pinion) P/N 8218-BRG (Bearings)



Our Standard Pinion Bearing Assembly is designed for use with a 10 Spline Pinion. This assembly is only available in 4.12, 4.86 & 4.57 ratios.

	1	2	3	4	5	6	7	8	9		Assembly Include	} S	
(\square									#	DESCRIPTION Lockwasher	P/N 1136	ОТУ 1
						AB		GE		2	Non QC Pinion Nut (1-5/16-20-2B Thread) Bearing Lockwasher	1137 5056	1
	7		7				Contract Contraction			4	Jam Nut (1-5/16-20-2B Thread)	5032R	1
			1 1				ALL DE DESERVENT			5	Washer	5055	1
		A COLOR OF A					and a second sec			6	Bearing	7308	1
	-									7	Race	7307	1
						1.000				8	Bearing	7308	1
									J	9	Ball Bearing	7312	1

Ring & Pinion Quick Change Assemblies

ARP® RING GEAR BOLT KIT Option 9147S KIT P/N 9381S

<u>8" RING AND PINION</u>

10" QUICK CHANGE **P/N 65411B** (4.11 Ring and Pinion W/ Bearings) **P/N 65411** (4.11 Ring and Pinion W/O Bearings)

1ST GENERATION

To order any 10" Quick Change or Center Kit with an 8" Ring Gear add the following Options:

> Option 8111-8 4.11 Ring & Pinion Option 8133-8 Sprint Center

WANT REAL LOW DRAG? STICK THIS IN YOUR REAR!

Our brand new 8" Ring Gear is 20% smaller and 20% lighter than a 10" Ring Gear, reducing flywheel weight and unsprung weight. From a performance standpoint, this 8" Ring Gear will accelerate and de-accelerate quicker than a 10" Ring Gear. All cars will benefit, lower horsepower cars can expect more gain than higher horsepower cars.




All Low Drag Bearing & Seal Options Available!

EDM 8" Ring Gear Bolts Directly To All Full Size Spools, Differentials, Lockers, Etc.



Weighs 5.75 lbs



Assembly Includes

#	DESCRIPTION	P/N	QTY
1	Posi-Lock Retainer	1807	1
2	O'Ring	7455	1
3	Posi-Lock Nut (1-5/16-20-2B Thread)	1806	1
4	Washer	5055	1
5	Outer Roller Bearing	7527	1
6	Race	8622	2
7	Pinion Cup	4682	1
8	Inner Roller Bearing	8902	1

ARP® RING GEAR BOLT KIT Option 9147S KIT P/N 9381S

<u>8" RING AND PINION</u>

2ND GENERATION 10" QUICK CHANGE **P/N 65411SB-CT** (4.11 Ring and Pinion W/ Bearings) **P/N 65411S** (4.11 Ring and Pinion W/O Bearings)

To order any 10" Quick Change or Center Kit with an 8" Ring Gear add the following Options: Option 8111-8S 4.11 Ring & Pinion Option 8133-8S Sprint Center



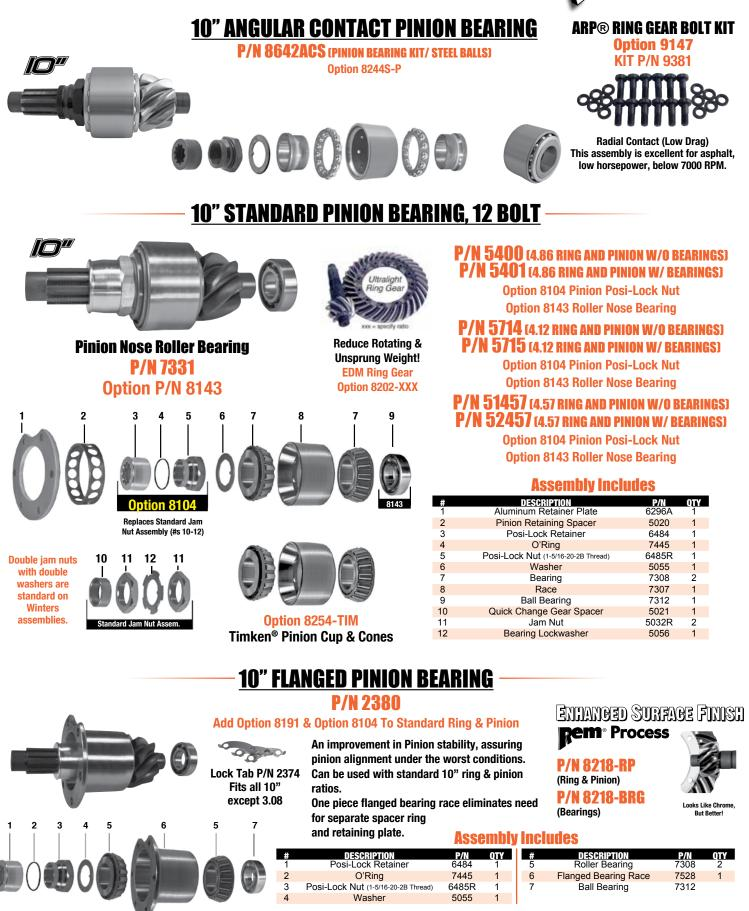


For Pinion Nose Support add Option 8143-8S when ordering

Assembly Includes

#	DESCRIPTION	P/N	QTY
1	Posi-Lock Retainer	1807	1
2	O'Ring	7455	1
3	Posi-Lock Nut (1-5/16-20-2B Thread)	1806	1
4	Washer	5055	1
5	Outer Roller Bearing	7527	1
6	Race	8622	1
7	Pinion Cup	4871-01	1
8	Inner Roller Bearing	7308	1





8-3/8" FLANGED PINION BEARING

on Quick Change Assemblies

MINI 8-3/8" & V8 10 BOLT QUICK CHANGE



Assembly includes

P/N

6822 7455

6821 6824 7527

7525

2

1

Available Assemblies

						#	DESCRIPTION	
RATIO	P/N w/o BRGS	P/N w/ BRGS	RATIO	P/N w/o BRGS	P/N w/ BRGS	_	1	Posi-Lock Retainer
3.78*	6811R*	6812R*	4.88	6815	6816		2	O'Ring
3.78	6811	6812	5.13	6817	6818		3	Posi-Lock Nut (1-1/4-20-2B Thread)
4.11	21411	22411	5.38	6819	6820		4	Washer
4.33	6813	6814					5	Roller Bearing
4.55	0013	0014	*R = Revers	e Rotation			6	Flanged Bearing Race

8-3/8" NON-QUICK CHANGE PINION BEARING

MINI 8-3/8" 10 BOLT QUICK CHANGE



Available Assemblies

BATIO	P/N w/o BBGS	P/N w/ BRGS	RATIO	P/N w/o BRGS	P/N w/ BRGS	
3.78*	6811R*	6812R*	4.88	6815	6816	
3.78	6811	6812	5.13	6817	6818	
4.33	6813	6814	5.38	6819	6820	
*R = Reverse Rotation						



Assembly Includes

#	DESCRIPTION	P/N	QTY
1	Output Flange	2521	1
2	Retaining Ring	7653	1
3	Seal	7204	1
4	Pinion Nut (1-1/4-20-2B Thread)	2892	1
5	Roller Bearing	7527	2
6	Bearing Cup	2519	1
7	Spacer	2951	1
8	O'Ring	8404	1
9	Pinion Nose Bearing	7392	1



ARP® RING GEAR BOLT KIT Option 9147 KIT P/N 9381

RING & PINION ASSEMBLIES

4.11 has a 9 tooth pinion. 4.12 has an 8 tooth pinion. The root of the tooth is dramatically increased on a 4.12. So is the strength! Be smart - insist on Winters 4.12 Ring and Pinion!

10" OUICK CHANGE STANDARD PINION BEARING, 12 BOLT

10" QUICK CHANGE, 12 BOLT

RATIO	P/N w/o BRGS	P/N w/ BRGS
4.12	5714	5715
*4.12R	5714R	5715R
4.86	5400	5401
*4.86R	5400R	5401R
4.87	51487	52487
4.57	51457	52457

**Spread Bearing Pack *R = Reverse Rotation

10" NON-QUICK CHANGE, 12 BOLT

RATIO	P/N w/o BRGS	P/N w/ BRGS
†4.12	5714M	5715M
†*4.12R	5714MR	5715MR
4.12	35412	36412
★ 4.28	35428	36428
★4.42	35442	36442
†4.57	41457	42457
★4.62	35462	36462
★4.71	35471	36471
† 4.86	5400M	5401M
†*4.86R	5400MR	5401MR
4.86	35486	36486
★5.00	35500	36500
★5.14	35514	36514
★5.28	35528	36528
★5.33	35533	36533
★5.42	35542	36542
★5.50	35550	36550
★5.66	35566	36566
★5.83	35583	36583
★6.00	35600	36600
★6.17	35617	36617
★6.33	35633	36633
★6.50	35650	36650
★6.67	35667	36667

★ Ratios marked with a 'star' are only available with Integral Flange Pinion Bearing (2nd Generation). See page 33 for a complete list of parts included with Ring & Pinion. * Reverse Rotation † 1st Generation Only

10" XTREMELINER QUICK CHANGE, 12 BOLT

RATIO	P/N w/o BRGS	P/N w/ BRGS			
2.00	25200	26200			
3.08	25308	26308			
*3.08R	25308R	26308R			
*R = Reverse Rotation					

P/N 5400 (4.86 RING & PINION W/O BEARINGS)

P/N 5401 (4.86 RING & PINION W/ BEARINGS) ENHANGED SURFAGE FINISH

Rem[®] Process

P/N 8218-RP (Ring & Pinion) P/N 8218-BRG (Bearings)



Looks Like Chrome,

But Better!

P/N 5714 (4.12 RING & PINION W/O BEARINGS) P/N 5715 (4.12 RING & PINION W/ BEARINGS)

> **Option 8104 Pinion Posi-Lock Nut Option 8143 Roller Nose Bearing**

> **Option 8104 Pinion Posi-Lock Nut Option 8143 Roller Nose Bearing**

N 51457 (4.57 RING & PINION W/O BEARINGS) N 52457 (4.57 RING & PINION W/ BEARINGS)

Option 8104 Pinion Posi-Lock Nut Option 8143 Roller Nose Bearing

MINI 8-3/8" AND V8, 10 BOLT

RATIO	P/N w/o BRGS	P/N w/o BRGS	P/N w/ BRGS	P/N w/ BRGS
*3.78	*6811R	*6811RM	*6812R	*6812RM
3.78	6811	6811M	6812	6812M
4.11	21411	21411M	22411	22411M
4.33	6813	6813M	6814	6814M
4.88	6815	6815M	6816	6816M
5.13	6817	6817M	6818	6818M
5.38	6819	6819M	6820	6820M
		*D - Dovorco Dot	ation M - Non-(wick Change

^{*}R = Reverse Rotation M = Non-Quick Change

8" 4.11 RING & PINION IN A 10" HOUSING QUICK CHANGE, **12 BOLT**

RATIO	P/N w/o BRGS	P/N w/ BRGS
4.11	65411	65411B-CT
*4.11	65411S	65411SB-CT

*2nd Generation Assembly

7" QUICK CHANGE, 10 BOLT

RATIO	P/N w/o BRGS	P/N w/ BRGS
3.78	11378	12378
4.57	11457	12457
5.13	11513	12513



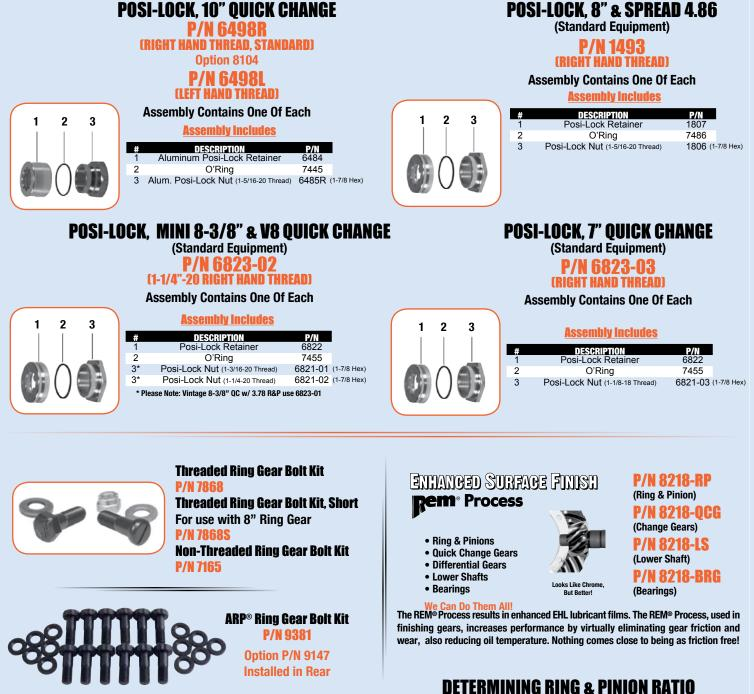
"Insist on Winters replacement parts for proper fit and exact replacement. There is no other choice!"

©2019 Winters Performance Products, Inc. See inside rear cover of catalog or visit web site for limited warranty and venue provision.





The Posi-Lock Option greatly simplifies pinion installation and bearing preload maintenance adjustment, eliminating the need for special adjustment tools. Required on 'Sprint' Center.



Lock Tab P/N 2374

0000

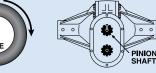
Trouble with pinion retainer plate bolts coming loose? Try this. Lock Tab fits all Winters 10" Rear Ends (Except 3.08).

P/N 7331

Pinion Nose Roller Bearing

Important: Shut Off Power

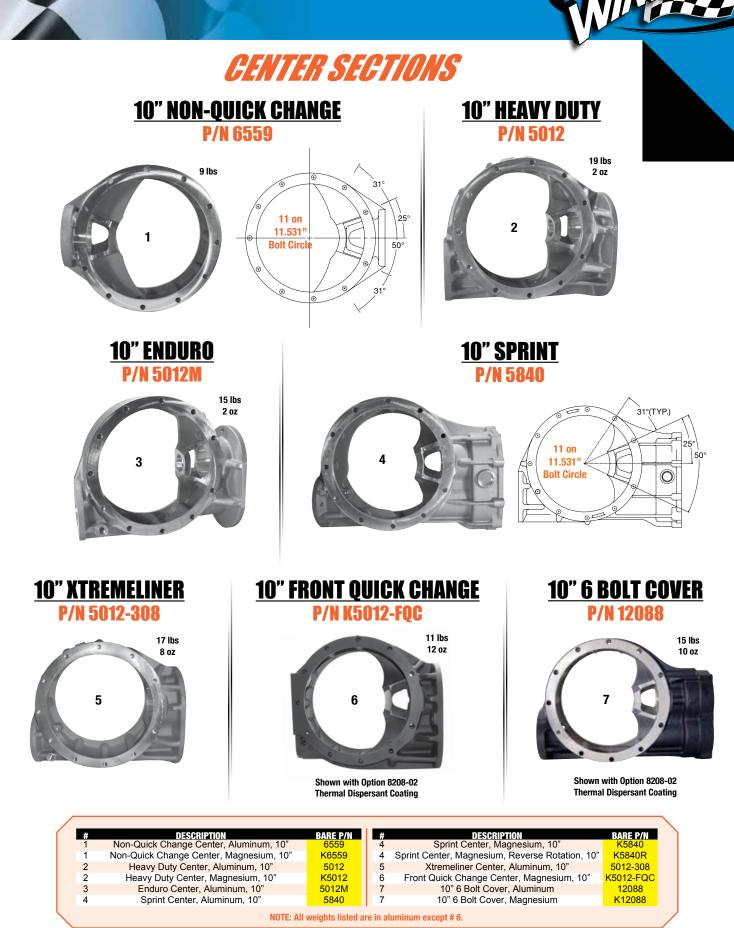
- 1. Elevate car 2. Remove quick change gears
- 3. Chalk mark the tire at 12 o'clock position
- 4. Chalk mark the pinion at 12 o'clock position
- 5. Rotate tire one complete 6. Count pinion revolution as tire is rotated



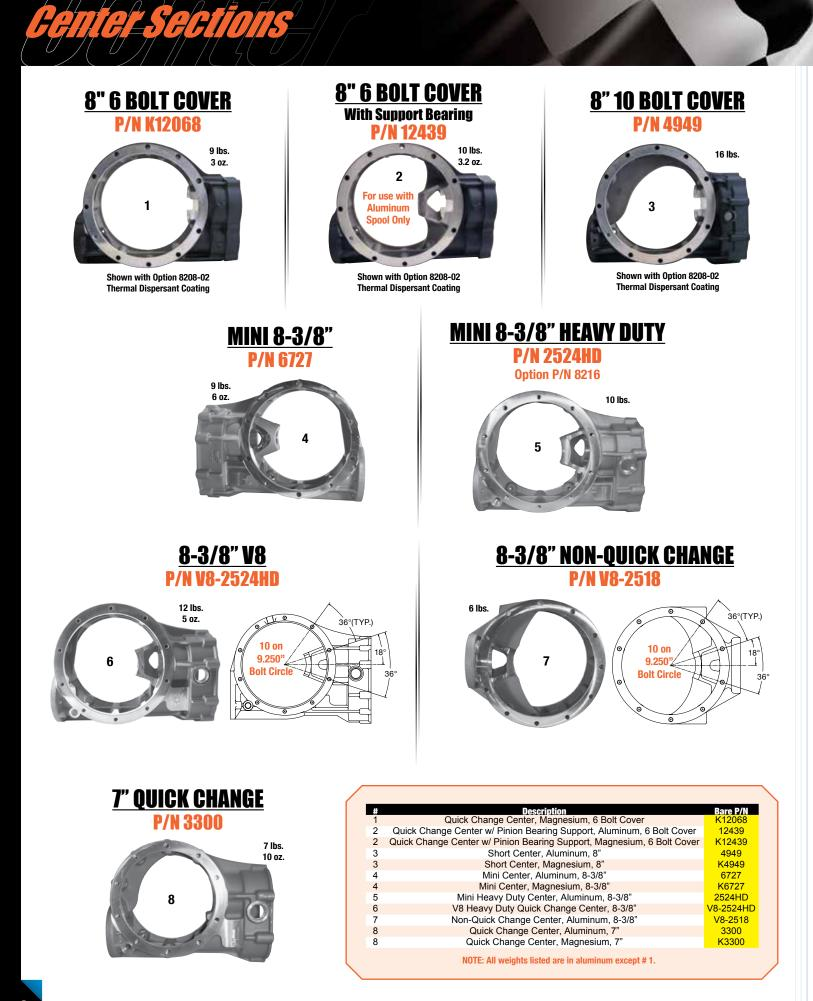
Just past 4 revolutions = 4.12 4-1/2 revolutions = 4.57 Almost 5 revolutions = 4.86

©2019 Winters Performance Products, Inc. See inside rear cover of catalog or visit web site for limited warranty and venue provision.





Fact: Magnesium is 66% the weight of aluminum. Example: 6559 Aluminum Non-Quick Change Center weighs 9 lbs. The same center in magnesium P/N K6559 weighs 6 lbs.





To order any Full Size 10" Center Kit with an 8" Ring Gear add the following Options:

1ST GENERATION

Option 8111-8 4.11 Ring & Pinion Option 8133-8 Sprint Center

2ND GENERATION

Option 8111-8S 4.11 Ring & Pinion Short Option 8133-8S Sprint Center Short Option 8133-8S-6 with 6 Bolt Cover For Nose Support Add Option 9139

TORQUE SPECS

Threaded Ring Gear Bolts-60 Ft. Lbs. using red thread lock. Non-Threaded Ring Gear Bolt and Locknut-35 Ft. Lbs. Thrubolts-35 Ft. Lbs.

DESCRIPTION	KIT P/N	KIT w/ BELLS
Non-Quick Change Center Aluminum (10")	4058	4127
Non-Quick Change Center Magnesium (10")	K4058	K4127
Heavy Duty Aluminum Center (10" Quick Change)	5058	5127
Heavy Duty Magnesium Center (10" Quick Change)	K5058	K5127
Enduro Aluminum Center (10" Quick Change)	5058M	5127M
Sprint Center Kit, Aluminum (10" Quick Change)	6170	2745
Sprint Center Kit, Magnesium (10" Quick Change)	K6170	K2745
Sprint Center Magnesium-Reverse Rotation (10" QC)	K6170R	K2745R
Mini Quick Change Aluminum Center (8 3/8" Quick Change)	2096	2097**
Mini Quick Change Magnesium Center (8 3/8" Quick Change)	K2096	K2097
Mini Non-Quick Change, Aluminum (8 3/8")	2410	2415
7" Quick Change, Aluminum	3742	3743
Front Quick Change, Magnesium (10" Quick Change)	K3744	K3745
Xtremeliner Quick Change, Aluminum (10" Quick Change)	3746	3747
V8 Quick Change, Aluminum (8 3/8" Quick Change)	4601	4602
**For Heavy Duty Center add Ontion 8216M		

**For Heavy Duty Center add Option 8216M

Winters manufactures all centers to exacting tolerances. However, when replacing your center, check the side bell preload and backlash making sure that it is an exact replacement. See pages 113-117 for applicable instructions.

KIT WITH BELLS

Includes items above plus Bells, Seals, O' Rings, Bearings, Shim Kit, Tube and Bell Bolts and Adjuster (where applicable).

Bell Options

OPTION #	DESCRIPTION
8136P	Lightweight 4 Rib Side Bell w/ Inspection Plug
8155P	Heavy Duty 8 Rib Side Bell w/ Inspection Plug
8155PM	Lightweight 8 Rib Bells with Inspection Plug
8155PMHD	HD Permanent Mold 8 Rib Bells with Inspection Plug, Contoured
8186P	Lightweight 6 Rib Side Bell w/ Inspection Plug





Overhaul Kits

Overhaul kits include all bearings, seals and o'rings needed to rebuild your rear end.

IMPORTANT

Refer to pages 52-53 to identify gear cover.

APPLICATION	BELL	COVER	P/N
Heavy Duty & Enduro Center	4 or 6 Rib	Deep Cover	5057-02A
Heavy Duty & Enduro Center	8 Rib	Deep Cover	5057-01A
Heavy Duty & Enduro Center	4 or 6 Rib	Super Cover	5510-02A
Heavy Duty & Enduro Center	8 Rib	Super Cover	5510-01A
Hawk Center	4 or 6 Rib	Deep Cover	3057-02A
Hawk Center	8 Rib	Deep Cover	3057-01A
Hawk Center	4 or 6 Rib	Super Cover	3510-02A
Hawk Center	8 Rib	Super Cover	3510-01A
Sprint Center	4 or 6 Rib	Tumbled Cover	1209-02A
Sprint Center	8 Rib	Tumbled Cover	1209-01A
Sprint Center	4 or 6 Rib	Heavy Duty Cover	1209HD-02A
Sprint Center	8 Rib	Heavy Duty Cover	1209HD-01A
Sprint Center	4 or 6 Rib	Small Brg Cover	1209SC-02A
Sprint Center	8 Rib	Small Brg Cover	1209SC-01A
Sprint Center	4 or 6 Rib	Big Brg Cover	1209BC-02A
Sprint Center	8 Rib	Big Brg Cover	1209BC-01A
8" Ring & Pinion, 2nd Generation	4, 6, or 8 Rib	Big Brg Cover	12756
8" Ring & Pinion w/Pinion Support, 2nd Generation	4, 6, or 8 Rib	Big Brg Cover	12757
Non-Quick Change Center (1st Generation)	4 or 6 Rib	N/A	2424-46A
Non-Quick Change Center (1st Generation)	8 Rib	N/A	2424-08A
Non-Quick Change Center (2nd Generation)	4 or 6 Rib	N/A	2425-46A
Non-Quick Change Center (2nd Generation)	8 Rib	N/A	2425-08A
Mini Quick Change Center	4 Rib	Mini Cover	2257A
7" Center	6 Rib	Small Brg Cover	3793-02A
Front Quick Change	4 or 6 Rib	Front QC Cover	5057FQC-02A
Front Quick Change	8 Rib	Front QC Cover	5057FQC-01A
Xtremeliner Center	8 Rib	Deep Cover	3794-01A
Xtremeliner Center	8 Rib	Super Cover	3794-01B
Mini Non-Quick Change Center	4 Rib	Mini Cover	2257A-NQ
V8 Quick Change Center	12 Rib	Straight Finned	4399

The above P/N's are for assemblies with an aluminum carrier with 2.031" brg. journals. If a steel carrier with 2.000" brg. journals is to be used, delete suffix 'A' from P/N. (EXAMPLE 1209-02)

INTER CONTRACTOR
LOWER SHAFTS
<u>10" FRONT QUICK CHANGE</u>
1 2
<u>10" FULL SIZE QUICK CHANGE</u>
1 2 Retaining Ring P/N 7610 19.69" End To End 2 Retaining Ring P/N 7610 (2 needed) 19.69" End To End 3 Retaining Ring P/N 7610 19.69" End To End 19.69" End To End 3 Retaining Ring P/N 7610
4 Retaining Ring P/N 7610 21.05" End To End Retaining Ring P/N 7610 19.48" End To End Retaining Ring P/N 7610 19.48" End To End
22 Spline 30° G.E. 19.47" End To End 8 Contraction of the second
#DESCRIPTIONGEYEP/N#DESCRIPTIONGEYEP/N1Standard Shaft, Open DriveAD5003-025Gundrilled Shaft, Open DriveAE15501Heat Treated Shaft, Open DriveAD50036Yoke (for P/N 1550 Gundrilled Shaft)
B" SHORT QUICK CHANGE 32 Spline 45° P.A. 1 1 18.59" End To End 2 18.59" End To End 18.59" End To End 19.34" End To End
#DESCRIPTIONGEYEP/N#DESCRIPTIONGEYEP/N1Standard ShaftAD49513Gundrilled ShaftAE4951GD2Heat Treated ShaftAD4951HT4Standard Shaft, PumpAD4951P
1 Retaining Ring P/N 7658 16.06" End To End
DESCRIPTION E YE P/N # DESCRIPTION P/N 1 Standard Shaft, Mini QC (Yoke Application) C D 6881-01 4 Drive Yoke, 1310 Series 5038 1 Heat Treated Shaft, Mini QC (Yoke Application) C D 6881-01 4 Drive Yoke, 1310 Series, Aluminum, Stainless Steel Sleeve 5038AS 2 Standard Shaft, V8 QC (Yoke Application) C D V8-3886 4 Drive Yoke, 32 Spline 45° P.A., Aluminum, Stainless Steel Sleeve 5038AS-32 3 Bearing 7390 7390 7390 7390 7390
<u>7" QUICK CHANGE</u> SPLINE SIZE IDENTIFICATION
P/N 3340 GE = C YE = F ID GEAR END (GE) ID YOKE END (YE) A 1.250-10 Spline D 1.250-10 Spline B 1.437-22 Spline E 1.375-32 Spline C 1.089-6 Spline F 1.125-26 Spline

ALUMINUM YOKE 10 Spline Radius Stainless

In High Steel Sleeve Stress Areas

P/N 5038AS Option 8182B

Fits all popular quick changes. Machined from high strength 7075-T6 aluminum, this durable yoke is fitted with a stainless steel sleeve at seal contact area. This yoke compliments any weight conscious setup. Uses series 1310 (1-1/16") joint

ALUMINUM YOKE GIRDLE



KIT P/N 2491 Includes: 2 - Girdles

(P/N 2454) 4 - Lock Washers (P/N 7760) 4 - 5/16-18 x 1-1/2" 12pt (P/N 7789)

FITS ALUMINUM YOKE ONLY

Machined from 7075-T6 aluminum, this girdle eliminates trunnion bearing distortion, keeping the trunnion bearing round regardless of retaining bolt torque! Uses series 1310 (1-1/16") joint

STEEL YOKE



P/N 3588 1-1/4-10 Spline Yoke

Use Dana® Series 1350, 1-3/16" Joint Option 8275

P/N 3588M

Use with 1st Gen Non Quick Change, 5012 Series Centers, Mini 8-3/8" & V8 **Option 8275**

STEEL YOKE 10 Spline 0.235" Thick Spacer P/N 6532

Seal P/N 7204-32-01 Must Be Used

ALUMINUM YOKE

32 Spline

P/N 5038AS-32

Option 8182B-32 FOR USE WITH GUNDRILLED LOWER SHAFT

Fits all popular quick changes. Machined from high strength 7075-T6 aluminum,

this durable yoke is fitted with a stainless steel sleeve at seal contact area. NOTE: Seal P/N 7204-32-01

Must Be Used With Installation Of This Yoke.

Uses series 1310 (1-1/16") joint



Comes with Seal P/N 5038AS-32

Length of Splines = 1.500" P/N 5038

1-1/4-10 Spline Yoke Use Dana® Series 1310, 1-1/16" Joint





P/N 3533 1-1/4-10 Spline Yoke Use Dana[®] Series 1310, 1 1/16" Joint Fits Sprint Center & V8 Quick Change

STEEL YOKE 29 Spline



P/N 2216

2nd Generation Non-Quick Change 1-1/4-29 Spline Yoke Use Dana® Series 1310, 1-1/16" Joint

P/N 3565

2nd Generation Non-Quick Change 1-1/4-29 Spline Yoke Use Dana[®] Series 1350, 1-3/16" Joint Option 8275

STEEL YOKE 32 Spline

P/N 3536 1-3/8-32 Spline Yoke Use Dana® Series 1310, 1-1/16" Joint

P/N 3566 1-3/8-32 Spline Yoke

Use Dana® Series 1350, 1-3/16" Joint Option 8275 Involute spline yoke for gundrilled lower shaft. P/N 3566 is standard on Xtremeliner Rears.

STEEL YOKE 26 Spline



P/N 3328 1.146" Diameter, 26 Spline Yoke Use Dana® Series 1310, 1-1/16" Joint Use P/N 3213 Strap Kit Fits 7" Quick Change Option 8227

TOYOTA® STYLE FLANGE

26 Spline



P/N 3362 1.146" Diameter, 26 Spline Yoke Use Dana® Series 1310, 1-1/16" Joint Available for 7" only Also Available In Aluminum **P/N 3362A**

JOURNAL ASSEMBLY

P/N 5382 1310 Series

1-1/16" Diameter w/ Grease Fitting

P/N 6847 1310 Series 1-1/16" Diameter w/o Grease Fitting

P/N 6996 1350 Series

1-3/16" Diameter w/ Grease Fitting

<u>STEEL FLANGED YOKE</u>



P/N 5856 For Front Quick Change Use Dana® Series 1310, 1-1/16" Joint

YOKE ACCESSORIES

RETAINING WASHER & SCREW



<u>STRAP KIT</u>



For 1310 Series Journal Assemblies Only


<u>U - BOLT KITS</u>

	← A-	A B ↓	2 - U-Bolt 4 - Lock V 4 - Hex Nu	Kits Includes: 2 - U-Bolts 4 - Lock Washers 4 - Hex Nuts Torque: 15 Ft Lbs					
P/N	A	В	SERIES	JOURNAL DIAMETER					
5855	1.406"	1.684"	1310	1-1/16"					
5855L	1.406"	1.934"	1310	1-1/16"					
6999	1.640"	2.000"	1350	1-3/16"					

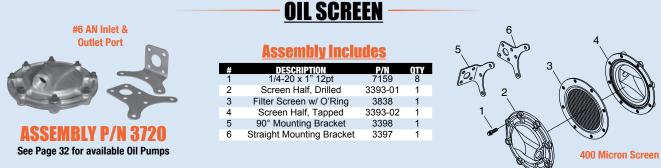
SEAL PLATES

Kit Includes

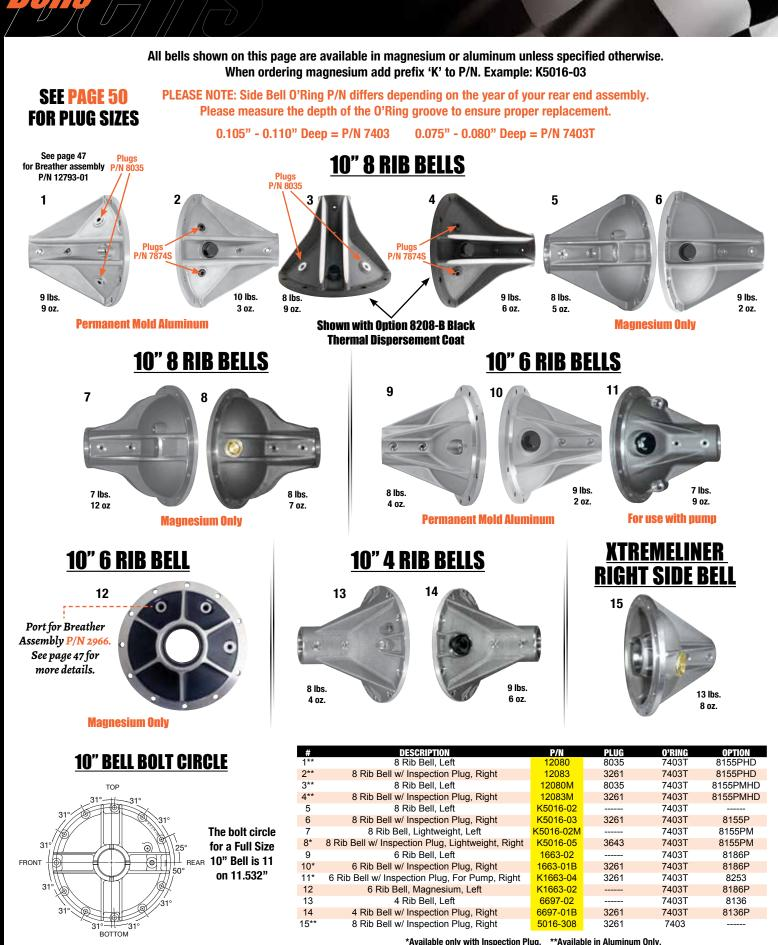
Center Components



P/N 5218 7820T 4218	OPTION
7820T	
	8126
4218T	8126-NQC
e 7821T	8127
P/N 2219	OPTION
2219T	8234
P/N	OPTION
*7176TL	
y.)	
by	7176T *7176TL ty.)



MISG	ELLANEOUS COMPO	NENTS
#10 AN 1" Socket	BREATHERS	
Breather assembly for use with 12080 and 12080M Left Side Bell, Fits option 8155PMHD		
llustration above shows location when installed.	² ³ ³ ³ ³ ³ ³ ³ ³ ³ ³	Illustration above shows location when installed.
DESCRIPTION P/N QTY 1 O'Ring 8406 1 2 Plug 7/8-14 12793 1 3 Tube Adapter 8074 1 4 Poly Tubing 8075 1 P/N 12793-01 P/N 12793-01	# DESCRIPTION P/N OTY 1 3/8" Pipe Fitting 8708 1 2 Tube Adapter 8074 1 3 Poly Tubing, 16" Length 8075 1 P/N 2966T Non AN O'Ring Port. Use on 3/8" Pipe Thread Application	# DESCRIPTION P/N OTY 1 O'Ring 8405 1 2 Adapter Plug, Breather 8070-01 1 3 Fitting, Breather 8074S 1 4 Poly Tubing, 16" Length 8075 1 P/N 2966-02 Even on Centers with 6 Bolt Cover Option.
	— DIRT MODIFIED DRIVE LIN	
	2 30° F	1
* * * * * * * *	Discription P/N Aluminum 32 Spline Slip Yoke, Timed 4865-32Tin Drive Shaft, Gundrilled, 32-32 Spline 5991-XX Drive Shaft, Titanium, Gundrilled, 32-32 Spline 5991TG U-Bolt Assembly 3655M Washer 3696-32 Retaining Ring 8831 Drive Line Spring 5269-32	1 1 2 2 2 2 2 2 2 2 2 2 2 2 2 2 2 2 2 2
		tiquated 16 spline assembly, which binds under load, ip, extended joint life and reduced drive shaft vibration.
Kit includes (2) Aluminum 32 Spline	Slip Yokes, (1) 32-32 Spline Drive Shaft, (2) U-Bo	It Assemblies and (2) Drive Line Springs.
	LOCK TABS P/N 12042	P/N 12043




*Available only with Inspection Plug. **Available in Aluminum Only. NOTE: All weights listed are in aluminum except #'s 5, 6, 7, 8 & 11.



INSTALLATION INSTRUCTIONS

When installing a tube in a bell, place the tube in a 5 gallon bucket of ice. Heat the bell in an oven to 270°-300°F. Lubricate the bell bore and drop the tube into the bell. DO NOT TORCH! Annealing and/or cracking will occur.

Fact: Magnesium is 66% the weight of aluminum. Example: 5016-02 8 Rib Side Bell weighs 11 lbs 12 oz. The same bell in magnesium, P/N K5016-02 weighs 8 lbs 4 oz.



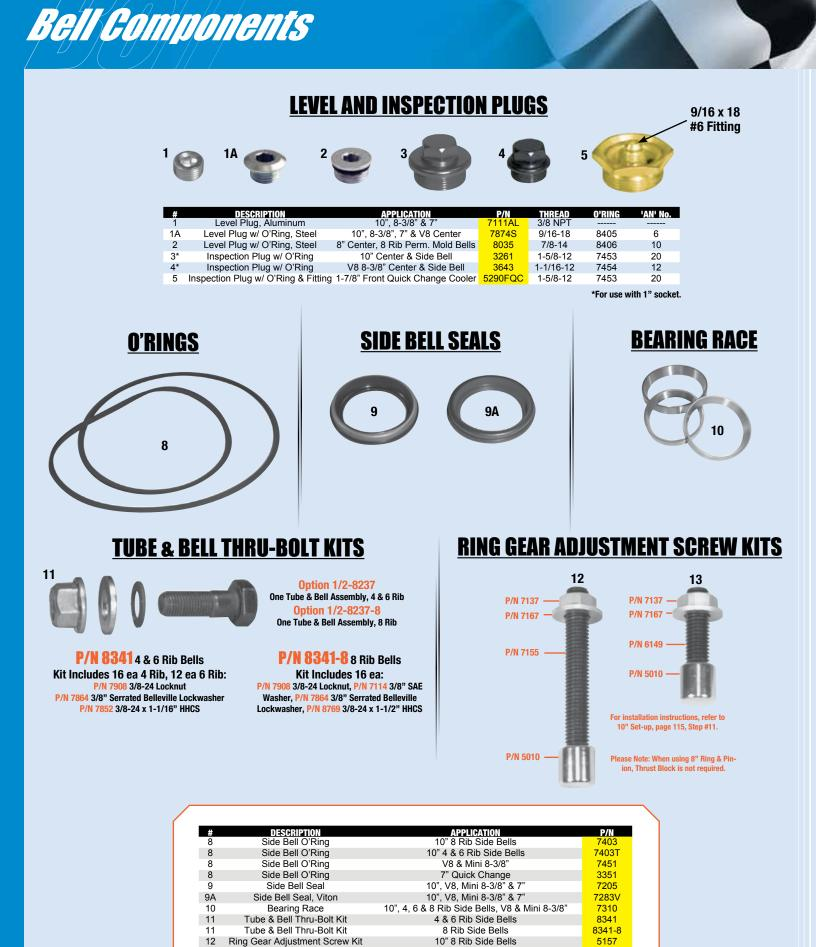
<u>AXLE/TUBE SEALS</u>

REPLACEMENT SEAL P/N 7267

Winters offers two designs of Axle/Tube Seals to prevent oil in the rear from entering the side tubes. The Aluminum Case Seal incorporates o'rings to seal in the side tube I.D. The lighter, Stamped Steel Case Seal press fits into the side tube much like a conventional oil seal to ensure positive stability. Both styles use a flexible lip with garter spring to grip the axle shaft. A must for use with non-aluminum spool rear ends.



#	DESCRIPTION	P/N	WALL TUBE	I.D.	O'RING	CASE	INTERNAL SEAL
1	Aluminum Case, Aluminum Tube	2842	.250"	2.500"	7460	2733	7267
2	Aluminum Case, Steel Tube	2841	.200"	2.600"	7468	2732	7267
3	Aluminum Case, Steel Tube	3485	.156"	2.700"	8418	3484	7267
4	Aluminum Case, Steel Tube	3483	.125"	2.750"	8419	3483	7267
5	Steel Case, Steel Tube	7266	.200"	2.600"			
5	Steel Case, Aluminum Tube	7268	.250"	2.500"			
6	7" Aluminum Case, Steel Tube	3677	.140"	2.220"	8435	3676	3675V



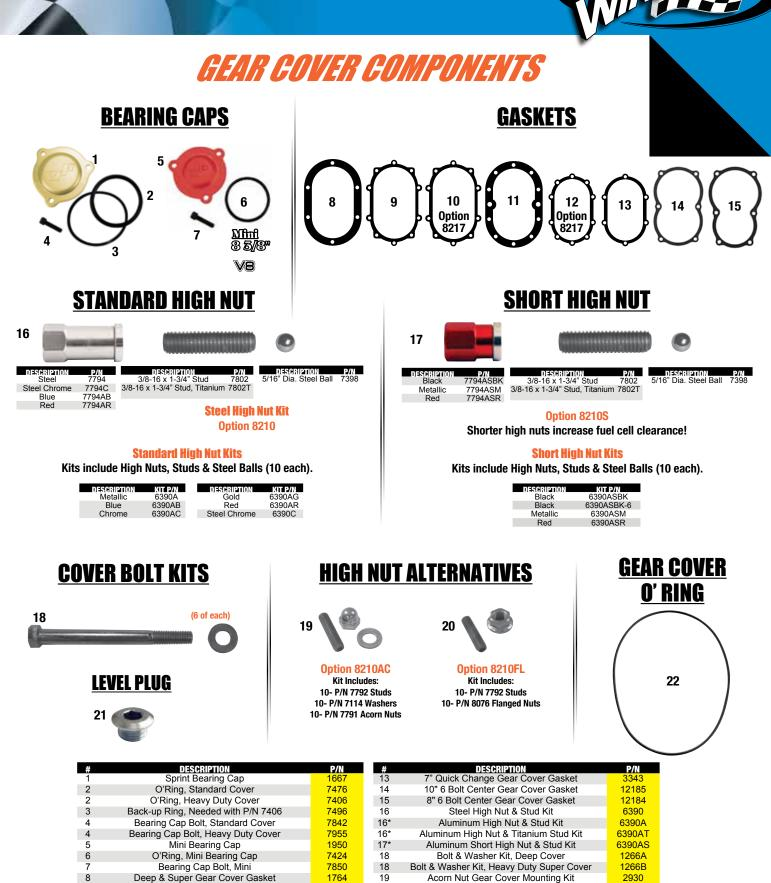
10" 4 & 6 Rib Side Bells

6236

Ring Gear Adjustment Screw Kit

13





©2019 Winters Performance Products, Inc. See inside rear cover of catalog or visit web site for limited warranty and venue provision.

*Specify Color

20

21

22

22

22

Flanged Nut Gear Cover Mounting Kit

Level Plug, For Cover P/N 6746 (ANG)

O'Ring, For Cover P/N 4873 & 4873S

O'Ring, For Cover P/N 12070

O'Ring, For Cover P/N 12175

2931

7874S

8440

8446

8447

6729

6729HD

1764-FQC

6703

6703HD

9

10

11

12

12

Sprint Center Gear Cover Gasket

Sprint Center Gear Cover Heavy Duty Gasket

Front Quick Change Gear Cover Gasket

Mini 8-3/8"/V8 Gear Cover Gasket

Steel Shim w/ Durable Seal-Tite Facing



STANDARD

P/N 6746

Shown With Option 8208-C Thermal Dispersant

SPRINT CENTER P/N 3736



<u>DEEP</u> P/N 5054HD*



HEAVY DUTY P/N 6630



Shown With Option 8208-C Thermal Dispersant

SPRINT CENTER, 6 BOLT P/N 12175



SPRINT CENTER, 6 BOLT SHORT P/N 12070



SPRINT CENTER P/N 6508



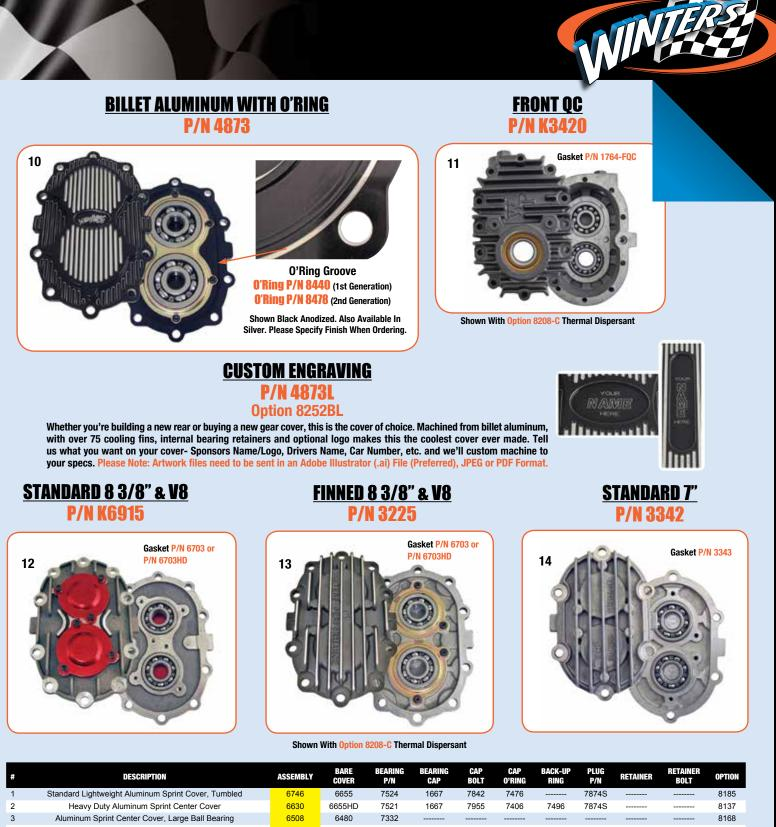
INTEGRAL PUMP P/N 3792-01



(Go To Page 32 For A Breakdown.)

BILLET ALUMINUM P/N 4873S



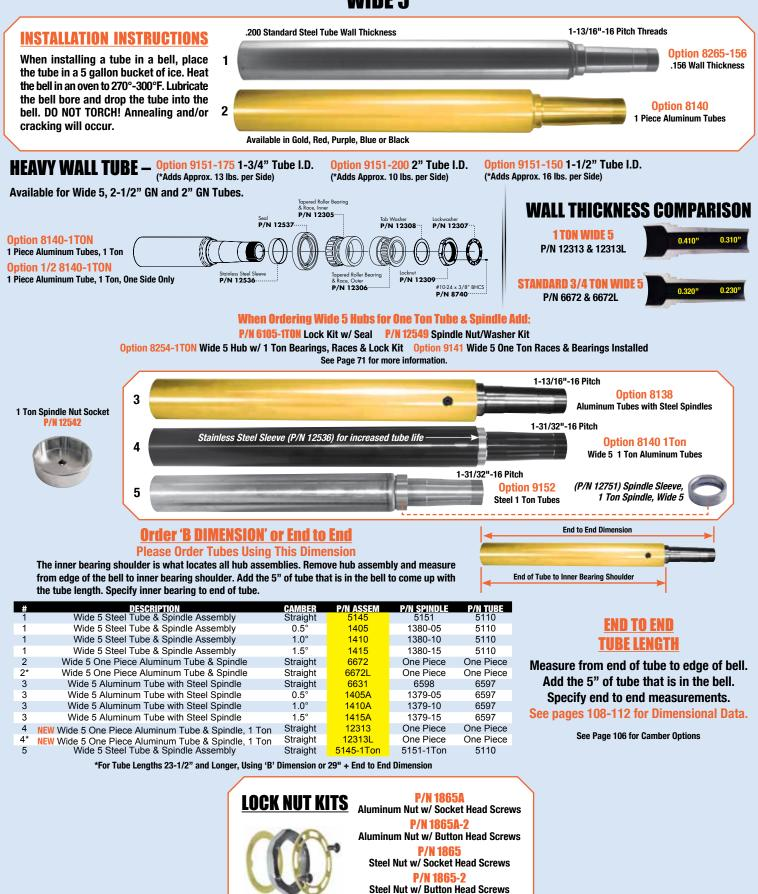


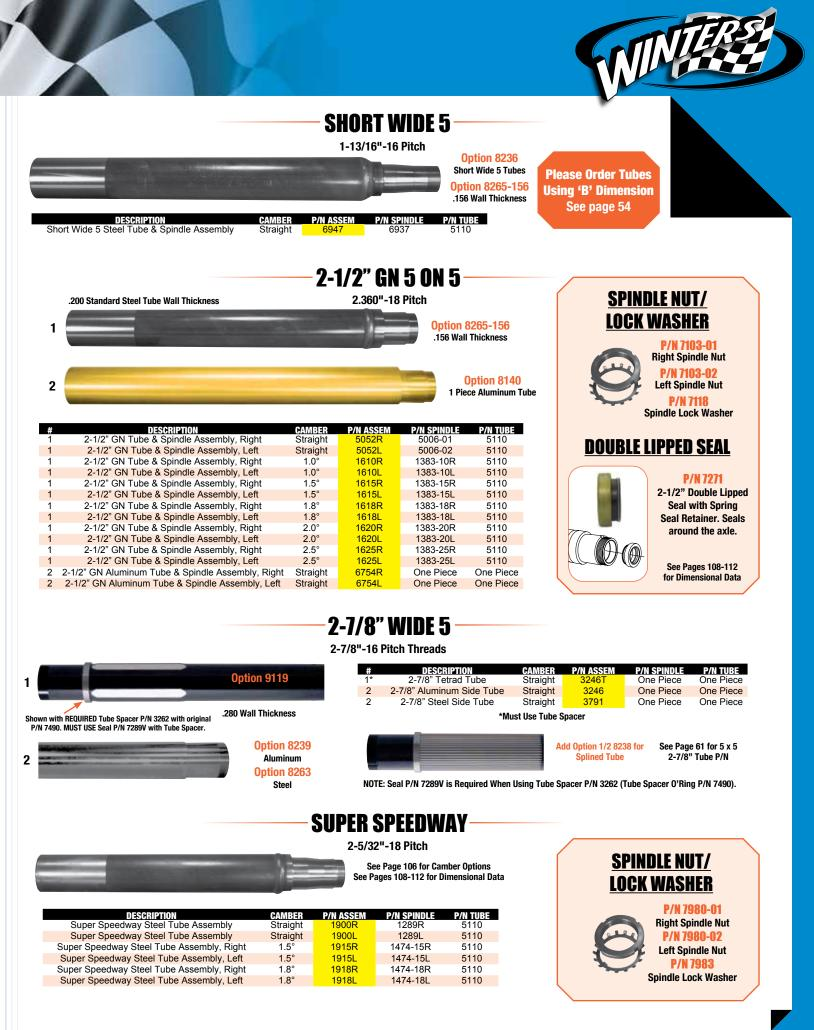
1	Standard Lightweight Aluminum Sprint Cover, Tumbled	6746	6655	7524	1667	7842	7476		7874S			8185
2	Heavy Duty Aluminum Sprint Center Cover	6630	6655HD	7521	1667	7955	7406	7496	7874S			8137
3	Aluminum Sprint Center Cover, Large Ball Bearing	6508	6480	7332								8168
3	Magnesium Sprint Center Cover, Large Ball Bearing	K6508	K6480	7332								8168
4	Aluminum Sprint Center Cover, Large Ball Bearing, Retainers	3736	6480-01	8659						3258	8087	8252
4	Magnesium Sprint Center Cover, Large Ball Bearing, Retainers	K3736	K6480-01	8659						3258	8087	8252
5	Billet Aluminum Sprint Center Cover, 6 Bolt, Large Ball Bearing	12175	12175B	8659							12417	
6	Aluminum Sprint Center with Integral Pump	3792-01	2959	8659						3258	8087	8264
7*	Aluminum Deep Cover with Ball Bearings	5054HD	5017HD	8659					7111A	3258	8087	
8	Sprint Center Gear Cover, 6 Bolt Short	12070	12070B	8659							12417	
9	Billet Aluminum Gear Cover	4873S	4872S	8659						3258	8087	8252BS
10	Billet Aluminum Gear Cover with O'Ring	4873	4872	8659						3258	8087	8252B
11	Magnesium Front Quick Change Cover	K3420	K3420-0	7390, 7332					7874S			
12	Magnesium Mini 8-3/8" & V8 Center Cover	K6915	K6718	7532	1950	7850	7424					
13 5	traight Finned Mini 8-3/8" & V8 Center Cover with Bearing Retainers	3225	3056	7532						3059	8087	8225
14	7" Quick Change Cover, 2nd Generation, 2.0472" Bearing O.D.	3342	3342B	7532								

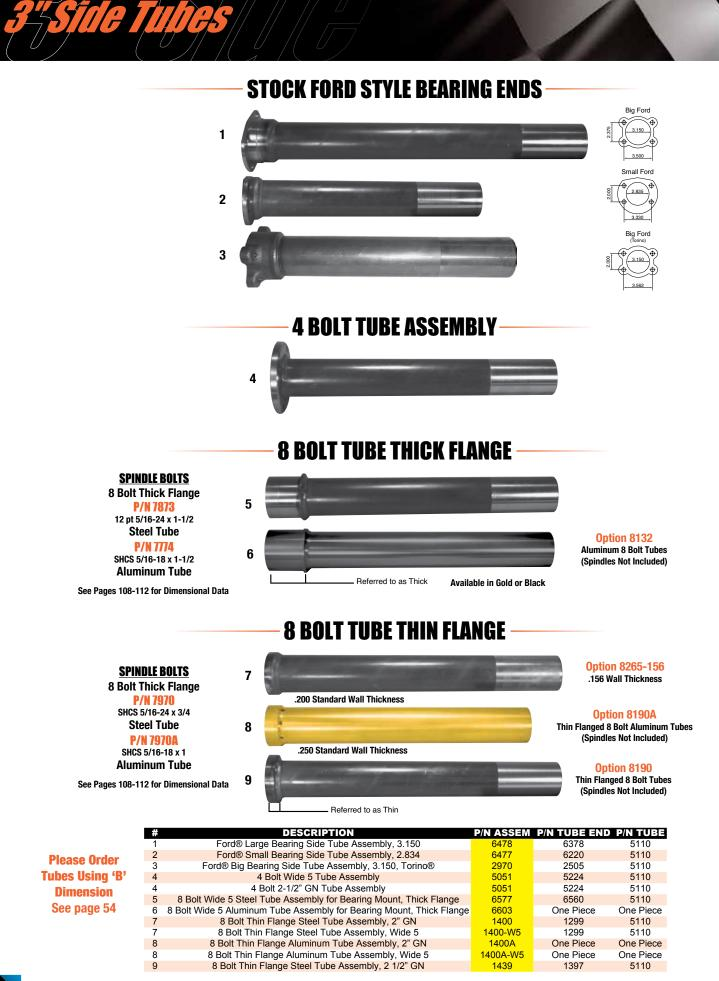
*Supercedes P/N 5017 Gear Cover using P/N 7313 Bearings

3" Side Tubes & Spindles















ATTENTION

SPINDLE BOLTS

Aluminum Tube

IF ORDERING BOLT-ON SPINDLES, SPINDLE BOLTS ARE SOLD SEPARATELY. Please select from the P/N's at right the bolts that best suit your application. 8 Bolt Thick Flange P/N 7873 Steel Tube P/N 7774

Steel Tube P/N 7970A

Aluminum Tube

6577/6603/1400A-W5/1400-W5


6577/6603/1400A-W5/1400-W5

6577/6603/1400A-W5/1400-W5

SPINDLE BOLTS

8 Bolt Thin Flange

P/N 7970



*Includes Bearing Sleeve P/N 6993 & O'Ring P/N 7464 HT = Heat Treat

3*

3*

3*

6620C-05

6620C-10HT

6620C-15HT

0.5

1°

1.5°

6577/6603/1400A-W5/1400-W5

6577/6603/1400A-W5/1400-W5

6577/6603/1400A-W5/1400-W5

6600

6620

6620HT

2

2

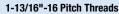
Straight

Straight

Straight



2" GN 5 ON 5





#	DESCRIPTION	CAMBER	P/N ASSEM	P/N SPINDLE	P/N TUBE
1	2" GN Steel Tube & Spindle Assembly	Straight	6785	6758	5110
1	2" GN Steel Tube & Spindle Assembly	0.5°	1505	1382-05	5110
1	2" GN Steel Tube & Spindle Assembly	1.0°	1510	1382-10	5110
1	2" GN Steel Tube & Spindle Assembly	1.5°	1515	1382-15	5110
2	2" GN Aluminum Tube & Spindle	Straight	6786	One Piece	One Piece
3	2" GN Aluminum Tube with Steel Spindle	Straight	1670	1381	6597
3	2" GN Aluminum Tube with Steel Spindle	0.5°	1505A	1381-05	6597
3	2" GN Aluminum Tube with Steel Spindle	1.0°	1510A	1381-10	6597

2-7/8" 5 ON 5" 2-7/8"-16 Pitch Threads DESCRIPTION # CAMBER P/N ASSEM 1 2-7/8" Steel Tube & Spindle Assembly Straight 3916 **2-7/8" SPINDLE LINER FOR INCREASED SPINDLE STRENGTH** P/N 12786 BABY GRAND **Option 8138** 1-13/16"-16 Pitch Threads **Aluminum Tubes with Steel Spindles** 2 DESCRIPTION CAMBER P/N ASSEM P/N SPINDLE P/N TUBE See Page 106 for Camber Options Baby Grand Steel Tube & Spindle Assembly Straight 6547 5110 See Pages 108-112 for Dimensional Data Baby Grand Steel Tube & Spindle Assembly 1.0° 1810 1386-10 5110 1 Baby Grand Aluminum Tube with Steel Spindle Straight 2264 2 1284 6597 1-13/16"-16 Pitch Threads 2 3 # DESCRIPTION CAMBER P/N ASSEM P/N SPINDLE P/N TUBE 2-1/2" Tube & Spindle Assembly Straight 3361 3360 3363 2-1/2" Tube & Spindle Assembly 1 3363-01 12127-10 3360

Straight

N/A

3363A

3364

One Piece

3360

One Piece

2947

2-1/2" Tube & Spindle Assembly

2-1/2" Tube & Spindle Assembly, Toyota® Style Ends

1

2

3





Option 1/2-8237 One Tube & Bell Assembly, 4 & 6 Rib Option 1/2-8237-8 One Tube & Bell Assembly, 8 Rib

P/N 8341 4 & 6 Rib Bells Kit Includes 16 ea 4 Rib, 12 ea 6 Rib: P/N 7908 3/8-24 Locknut P/N 7864 3/8" Serrated Belleville Lockwasher P/N 7852 3/8-24 x 1-1/16" HHCS

P/N 8341-8 8 Rib Bells Kit Includes 16 ea: P/N 7908 3/8-24 Locknut, P/N 7114 3/8" SAE Washer, P/N 7864 3/8" Serrated Belleville Lockwasher, P/N 8769 3/8-24 x 1-1/2" HHCS

ORDERING INFORMATION

When ordering, provide length of tube using 'B' dimension (see below). Refer to pages 108-112 for Dimensional Data. Refer to page 106 for available camber and page 103 for option numbers. For Cambered Tube & Bell Assembly use specification form on page 107.

For Ordering Tube and Bell Assembly With Magnesium Bell add prefix 'K' to P/N. Example: K3146 For Ordering Tube & Bell Assembly With Aluminum Tube installed add suffix 'A' to P/N. Example: K3146A

Aluminum 2-7/8" Wide 5 add Option 1/2 8239 Steel 2-7/8" 5 on 5" add Option 1/2 8263-55 Splined Tube add Option 1/2 8238 *8 Bolt Thin Flange add Option 1/2 8190 .156 Wall Thickness add Option 1/2 8265-156 Tetrad Tube add Option 1/2 9119

6 Rib Bell Assembly Standard with Inspection Plug For an 8 Rib Right Side Bell with Inspection Plug, add Option 8155P

For an 4 Rib Right Side Bell with Inspection Plug, add Option 8136P

For an 8 Rib Right Side Bell with Inspection Plug, Machined (Lightweight) add Option 8155PM

For an 8 Rib, Heavy Duty, Permanent Mold, Right Side Bell with Inspection Plug, add Option 8155PMHD



DESCRIPTION	SIDE	WIDE 5	2" GN	2 1/2" GN	8 BOLT	4 BOLT
4 Rib Aluminum Bell with Steel Tube	Right	3146*	3150	3044*	3148	3042
4 Rib Aluminum Bell with Steel Tube	Left	3147*	3151	3045*	3149	3043
6 Rib Aluminum Bell with Steel Tube	Right	4146	4150	4144	4148	4142
6 Rib Aluminum Bell with Steel Tube	Left	4147	4151	4145	4149	4143
8 Rib Aluminum Bell with Steel Tube	Right	5146	5141	5044	5148	5042
8 Rib Aluminum Bell with Steel Tube	Left	5147	5142	5045	5149	5043
V8 QC Aluminum Bell with Steel Tube	Right	V8-2146	V8-2150	V8-2144	V8-2148	V8-2142
V8 QC Aluminum Bell with Steel Tube	Left	V8-2147	V8-2151	V8-2145	V8-2149	V8-2143

*.200 Standard Steel Tube Wall Thickness

7" REAR TUBE & BELL ASSEMBLY

DESCRIPTION	SIDE	P/N
6 Rib Aluminum Bell with Steel Tube, Baby Grand Spindles	Right	3786
6 Rib Aluminum Bell with Steel Tube, Baby Grand Spindles	Left	3787
6 Rib Aluminum Bell with Steel Tube, Toyota Style Ends	Right	3788
6 Rib Aluminum Bell with Steel Tube, Toyota Style Ends	Left	3789

'B DIMENSION'

Please Order Tubes Using This Dimension

The inner bearing shoulder is what locates all hub assemblies. Remove hub assembly and measure from edge of the bell to inner bearing shoulder. Add the 5" of tube that is in the bell to come up with the tube length. Specify inner bearing to end of tube.

	•	
End of tube to inner bearing shoulder -		

When ordering tube and bell assembly for a Front Quick Change <u>Please Note</u>: Right Side Bell is mounted to Left Side and Left Side Bell is mounted to Right Side.

*.200 Standard Steel Tube Wall Thickness

IMPORTANT

When replacing the tube and bell assembly, check side bell preload and backlash. Install the O'Ring and seal. If left bell, install thrustblock. Torque thrubolts to 35 Ft. Lbs. Snug left bell adjusting bolt, then back it off a 1/4 turn. Thread lock the jam nut with the red stuff!

©2019 Winters Performance Products, Inc. See inside rear cover of catalog or visit web site for limited warranty and venue provision.



Shown with 9120 Platinum Hub Upgrade

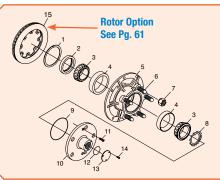
ASSEMBLIES

P/N 2255C - 5 On 5 Coarse Thread P/N 2255F - 5 On 5 Fine Thread P/N 2566C - 5 On 4 3/4" Coarse Thread P/N 2566F - 5 On 4 3/4" Fine Thread

> FITS 2-1/2" GN SPINDLE Hub & Drive Flange Only 9 lbs 10 oz!

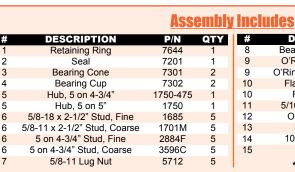
HEAVY WALL TUBE

OPTION 9151-200 2" Tube I.D. (*Adds Approx. 10 lbs. per Side) OPTION 9151-175 1 3/4" Tube I.D. (*Adds Approx. 13 lbs. per Side) OPTION 9151-150 1 1/2" Tube I.D. (*Adds Approx. 16 lbs. per Side) *Based off 24" end to end axle tube. Weights will vary depending on length of tube & application.



Option 8228

Gundrilled Axles





Complete 5 on 5"

Assembly Shown with Option 9143 Scalloped Drive

Flange and Option 9120

Platinum Series upgrade.

" Hub Assemblies

Investment Cast. 4140 heat treated steel.

Complete assembly as shown, including 24

spline drive flange, weighs 12 lbs 3 oz.

1 LB WEIGHT SAVINGS!





Option 9120

The superior quality of this 5 on 5 hub is unmatched! This investment cast, 4140 heat treated steel hub, featuring 3-3/4" long studs, is available as a premium upgrade to our standard 5 on 5 hubs.

<u>2 1/2" 5 ON 5 STEEL SIDE TUBE</u>

TUBE & SPINDLE ASSEMBLY

DESCRIPTION QTY P/N 8 Bearing Lock Washer 7118 9 O'Ring, Hub, 5 on 5" 7478 9 O'Ring, Hub, 5 on 4-3/4" 7494 10 Flange, 5 on 4-3/4" 1680-475 Flange, 5 on 5" 10 1680 5/16-18 x 5/8" FHCS 11 7913 2 12 O'Ring, Dust Cap 7479 13 Red Dust Cap 1726 10-24 x 3/8" SHCS 7938* 14 3 15 Rotor Option See Pg 61 * P/N 7938 Supercedes P/N 7969

Bearings w/ Steel Balls, Hub

(P/N 7201LF)

PRESS-IN STUDS HUBS, ROTORS & AXLES OPTIONS For Use with **Cambered Snout** Add one of the options listed below to your rear end KIT P/N 8940 (Not Sold Individually) assembly and receive (2) 5 on 5 Hub Kits P/N 2255C, **Option 9113 Installed In Hub** (2) Rotors P/N 2394GM* and (2) Axles P/N 5067†. *See page 86 for available Rotors. † Specify Length Need Longer Studs? Kit includes 5 replacement studs 1" longer. See Page 76 Size: 5/8-11 x 3-3/4" on a 2-1/2" GN, 5 on 5" **SCREW-IN STUDS** KIT P/N 8941 (Not Sold Individually) 2-1/2" GN **Option 9114 Installed In Hub** Spindle Nut Socket P/N 5319 Kit Includes 2-1/2" GN DESCRIPTION P/N QTY LOCKNUT KI Lockwasher /2" GN Steel Locknut Tab Washer 10-32 x 1/2" BHCS 12208 8392 **Option 8270-4750** 2-1/2" GN, 5 on 4 3/4" Option 8254S-25 Option 9122 UW UKAG! Super Free Angular Contact Low Friction Seal

Purchase Separately

P/N 7301 ACS

©2019 Winters Performance Products, Inc. See inside rear cover of catalog or visit web site for limited warranty and venue provision.

Hubs, Rotors & Axle Options. Add Option **8270-2875** to your Rear End Assembly and Recieve (2) 5 on 5 Hub Kits P/N 3935C | (2) Rotors P/N 23946M | (2) Axles P/N 5067 *Specify Length* Option 8228 Gundrilled Axle

Pro Eliminator 2-7/8" Hub Assembly

Recomply Includes



1LB WEIGHT SAVINGS! Assembly Shown with Option 9143-2875 Scalloped 5 on 5" Drive Flange.

& 5x4-3/4 Steel Hubs.



Comes with Short Studs Standard. Must Order Long Studs.

ASSEMBLIES

P/N 3935C - Coarse Thread P/N 3935F - Fine Thread Available in Black Only

FITS 2-7/8" TUBES Uses Standard 8 Bolt Rotor

This super trick hub assembly comes standard with free spinning 2-7/8" Roller Bearings. The Inverted Drive Flange uses lighter, shorter axles. This 2-7/8" hub assembly, combined with P/N 3916 2-7/8" 5 on 5 Steel Side Tube & Spindle Assembly, saves an additional 5 lbs. of rotating and unsprung weight per rear end assembly! **ONLY FROM WINTERS!**

ſ		ASSE			<u>uues</u>			18
#	DESCRIPTION	P/N	QTY	#	DESCRIPTION	P/N	QTY	17
1	Rear Hub	3601	1	10	10-24 x 3/8" BHCS	8740	2	Rotor Option
2	O'Ring	8423	1	11	Drive Flange	3602	1	7 See Below
3	Bearing Cup	8682-2	2	12	Red Dust Cap	1726	1	
4	Bearing Cone	8682-1	2	13	5/16-18 x 5/8" FHCS	7913	2	$\sqrt{2}$
5	5/8-11 Wheel Stud, Coarse	3596C	5	14	10-24 x 3/8" SHCS	7938	3	
5	5/8-18 Wheel Stud, Fine	2884F	5	15	O'Ring	7479	1	
6	Oil Seal	7284V-01	1	16	5/8-11 x 1" Lug Nut	5712	5	
7	Retaining Ring	8349	1	17	Rotor Option	See Below		
8	Washer	3273	2	18*	2-7/8" 5 on 5" Steel Tube	3916	1	2 1 1 1 1 1 1 1 1 1 1
9	Spindle Nut	3271	1					8 10
		*For Referenc	Less Drag, Lighter & Faster!					

The Pro Eliminator 2-7/8" Hub Assembly uses XXL tapered bearings and races or optional **INVERTED DRIVE FLANGE** LOW DRAG angular contact bearings. **Purchase Separately** P/N 3602 P/N 8658 ACS 2-7/8" 5 ON 5" STEEL TUBE Stronger, Lighter, Better Balance! The Pro Eliminator inverted drive & SPINDLE ASSEMBLY flange uses shorter axles and fits 2-7/8" hubs. P/N 3916 **Inside View Shown** 2-7/8"-16 **SCREW-IN STUDS** HEAVY WALL TUBE (Reference Page 5) Pitch Thread Option 8254S-287 OPTION 9151-200 2" Tube I.D. (*Adds Approx. 10 lbs. per Side) **KIT P/N 8941** Super Free Angular Contact Bearings OPTION 9151-175 1-3/4" Tube I.D. (*Adds Approx. 13 lbs. per Side) with Steel Balls, Hub (Not Sold Individually) OPTION 9151-150 1-1/2" Tube I.D. (*Adds Approx. 16 lbs. per Side) 77771 Option 9114 **Dust Cap** *Based off 24" end to end axle tube. Weights will vary depending on length of tube & application **Replacement Kit** 5/8-11 x 3.78 Installed In Hub P/N 4310 18-1/2["] **SPINDLE NUT** 16.6 lbs Spindle Lock Kit WRENCH PLATE P/N 4301 Aluminum 9lbs P/N 4301S Steel P/N 3269 Aluminum Steel N 12767-10 10" P/N 12767-18-1/2 **ROTOR OPTIONS HEAVY WALL SLIDE IN INSERT** (Additional Charge See Page 86) **Rotor Bolt &** DIMENSION Washer Kit OPTION **ROTOR P/N DIMENSION ROTOR P/N** OPTION .810 x 12-1/8' 8240 2394 *8243L 1-1/4" x 11-3/4 6608GML P/N 2821F 8241 2394GM 0 .810 x 11-3/4 *8241L .810 x 11-3/4" 2394GML This Kit is for use with 5x5 8243 1-1/4" x 11-3/4" 6608GM *Drilled Rotor

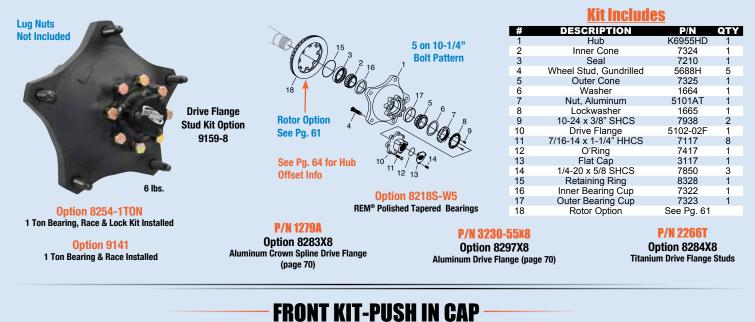
Rotor options applicable with hub assembly purchase only.



REAR KIT-8 BOLT

KIT P/N K3752 (#1-17)

Kit includes cast magnesium hub, 8 bolt 7075-T6 alumium drive flange, bearings and seal kit with trick style aluminum lock nut.



Kit includes cast magnesium front hub, aluminum push in dust cap, bearings and seal kit with trick style aluminum locknut.

KIT P/N K3752F (# 1-14)

Lug Nuts Not Included		5 on 10-1/4"		<u>Kit Include</u>	<u>S</u>	
	12	Bolt Pattern	#	DESCRIPTION	P/N	QTY
	3	Dontration	1	Front Hub	K6955FHD	1
	$\sqrt{2}$	1	2	Inner Cone	7324	1
		12	3	Seal	7210	1
and the second second			4	Wheel Stud, Gundrilled	5688H	5
	15	ab 14	5	Outer Cone	7325	1
		$\left(\mathcal{O} \right)^{2} / 5$	6	Washer	1664	1
Drive Flange	Rotor Option		7	Nut, Aluminum	5101AT	1
Stud Kit Option			8	Lockwasher	1665	1
9159-8	See Pg. 61		9	10-24 x 3/8" SHCS	7938	2
5105 0			10	O'Ring	7471	1
	See Pg. 64 for Hub		11	Сар	1614	1
the second s	Offset Info	10	12	Retaining Ring	8328	1
	onset into	11	13	Inner Bearing Cup	7322	1
5 lbs.			14	Outer Bearing Cup	7323	1
	tion 8204 0	ption 8204H	15	Rotor Option	See Pg. 61	
- 0 UZ,		Wheel Studs, Gundrilled				

FRONT KIT-8 BOLT

KIT P/N K3752F-8 (# 1-15)

//== 0.

Kit includes cast magnesium front hub, 8 bolt alumium dust cap, bearings and seal kit with trick style aluminum lock nut.

Lug Nuts	QTY
Not included 5 on 10-1/4" # DESCRIPTION P/N	
	1
13 Bolt Pattern 2 Inner Cone 7324	1
3 Seal 7210	1
Wheel Stud, Gundrilled 5688H	5
5 Outer Cone 7325	1
16 1664	1
Drive Flange	1
	1
Stud Kit Option Deter Option 7 9 10-24 x 3/8" SHCS 7938	2
9159-8 Rotor Option 4 6 8 10 Gasket 5144	1
See Pg. 61 $See Pg. 61$ $See P$	1
12 7/16-14 x 1-1/4" HHCS 7117	8
See Pg. 64 for Hub	1
Offset Info 11 14 Inner Bearing Cup 7322	1
6 lbs. 15 Outer Bearing Cup 7323	1
16 Rotor Option See Pg. 61	



Kit includes cast magnesium front hub, 5 bolt alumium dust cap, bearings and seal kit with trick style aluminum lock nut.

Kit Includes

#

2 3

4 5

#	DESCRIPTION	P/N	QTY
1	Hub	K3226	1
2	Inner Cone	7324	1
3	Seal	7210	1
4	Wheel Stud, Gundrilled	5688H	5
5	Outer Cone	7325	1
6	Washer	1664	1
7	Nut, Aluminum	5101AT	1
8	Lockwasher	1665	1
9	10-24 x 3/8" SHCS	7938	2
10	Сар	5094-5	1
11	Gasket	3177	1
12	7/16-14 x 1-1/4" HHCS	7117	5
13	Retaining Ring	8328	1
14	Inner Bearing Cup	7322	1
15	Outer Bearing Cup	7323	1
16	Rotor Option	See Pg. 61	
		, i i i i i i i i i i i i i i i i i i i	

See Pg. 64 for Hub **Offset Info**

Rotor Option

See Pg. 61

Option 8204 Titanium Wheel Studs

5 on 10-1/4"

Bolt Pattern

Option 8204H Titanium Wheel Studs, Gundrilled

Drive Flange Stud Kit Option 9159-8

Lug Nuts Not Included

5 lbs. 12 oz.

ZERO OFFSET ROTOR ADAPTER



P/N 12783 This Rotor Plate turns any wide 5 Hub into a Floating

Bolt Kit with T-Nuts for 12783 Rotor (Floating) P/N 9388FL

Fits Wide 5 Hub (Page 72)

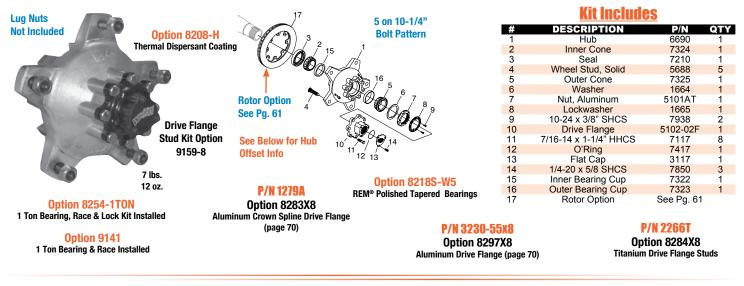


<u>REAR KIT-8 BOLT</u>

5 HUD KITS

KIT P/N 3754 (#1-16)

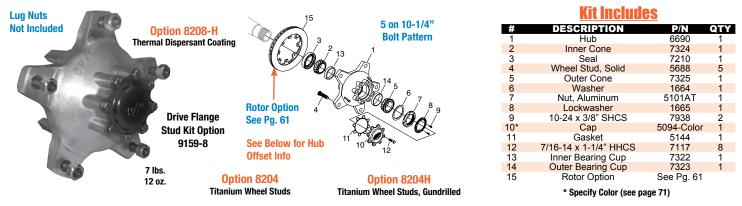
Kit includes permanent mold aluminum hub, 8 bolt 7075-T6 alumium drive flange, bearings and seal kit with trick style aluminum lock nut.



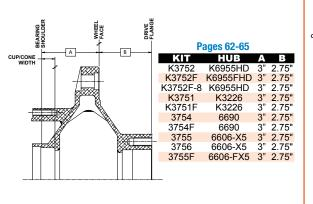
FRONT KIT-8 BOLT

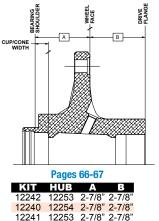
(IT P/N 3754F (#1-14)

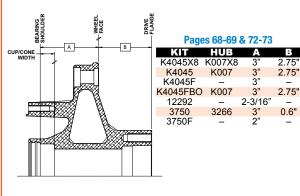
Kit includes permanent mold aluminum hub, 8 bolt 7075-T6 alumium front dust cap, bearings and seal kit with trick style aluminum lock nut.

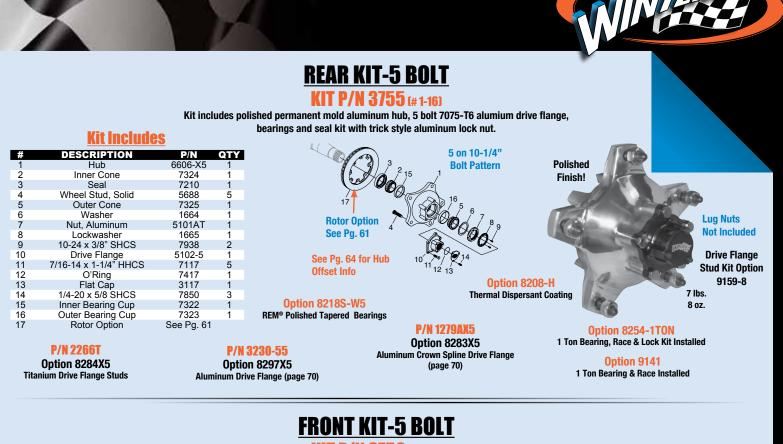


WIDE 5 HUB BEARING TO WHEEL DIMENSIONAL OFFSET INFO









IT P/N 3756 (#1-14)

Kit includes polished permanent mold aluminum hub, 5 bolt 7075-T6 alumium dust cap, bearings and seal kit with trick style aluminum lock nut.

<u>Kit </u>	Inc	ud	<u>es</u>	
				_

#	DESCRIPTION	P/N	QTY
1	Hub	6606-X5	1
2	Inner Cone	7324	1
3	Seal	7210	1
4	Wheel Stud, Solid	5688	5
5	Outer Cone	7325	1
6	Washer	1664	1
7	Nut, Aluminum	5101AT	1
8	Lockwasher	1665	1
9	10-24 x 3/8" SHCS	7938	2
10	Сар	5094-5	1
11	Gasket	3177	1
12	7/16-14 x 1-1/4" HHCS	7117	5
13	Inner Bearing Cup	7322	1
14	Outer Bearing Cup	7323	1
15	Rotor Option	See Pg. 61	

Polished Option 8208-H 5 on 10-1/4" Finish! Thermal Dispersant Coating **Bolt Pattern Rotor Option** See Pq. 61 See Pg. 64 for Hub **Offset Info Option 8204**

Option 8204H Titanium Wheel Studs, Gundrilled

Lug Nuts Not Included **Drive Flange** Stud Kit Option 7 lbs. 8 07.

9159-8

FRONT KIT

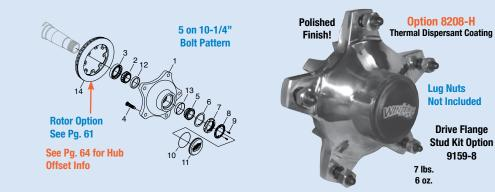
Titanium Wheel Studs

KIT P/N 3755F (# 1-13)

Kit includes polished permanent mold alum. hub, push in alum. dust cap, bearings and seal kit with trick style aluminum lock nut.

Kit Includes

#	DESCRIPTION	P/N	QTY
1	Front Hub	6606-FX5	1
2	Inner Cone	7324	1
2 3	Seal	7210	1
4	Wheel Stud, Solid	5688	5
5	Outer Cone	7325	1
6	Washer	1664	1
7	Nut, Aluminum	5101AT	1
8	Lockwasher	1665	1
9	10-24 x 3/8" SHCS	7938	2
10	O'Ring	7471	1
11	Сар	1614-01	1
12	Inner Bearing Cup	7322	1
13	Outer Bearing Cup	7323	1
14	Rotor Option	See Pg. 61	



THE FUTURE IS NOW!

Trackstar 10 Wide 5 Hub Kits









• 10 Spoke Wide 5 Hub

- Aluminum 2024-T3 Forged Construction
- Oil or Grease Friendly
- Accepts Standard or Super Free Angular Contact Bearings
- Solid or Gundrilled Studs Available in Steel or Titanium
- Rear Hub with Gundrilled Studs & Races = 7.95 lbs.
- Front Hub with Gundrilled Studs & Races = 7.75 lbs.

P/N 1279Ax5 Option 8283X5

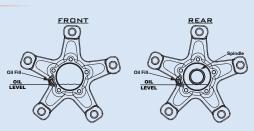
Aluminum Crown Spline Drive Flange (page 70) P/N 2266T Option 8284X5 Titanium Drive Flange Studs

Option 8204 Titanium Wheel Studs Option 8204H Titanium Wheel Studs, Gundrilled Option 8254-1TON 1 Ton Bearing, Race & Lock Kit Installed Option 9141 1 Ton Bearing & Race Installed

Option 8254S-W5 Super Free Angular Contact Bearings w/ Steel Balls, Hub

OIL LEVEL

Option 8218S-W5 REM[®] Polished Tapered Bearings



Proper oil level is critical to the performance of these hubs. To fill, rotate the hub so the Oil Fill/Level Plug is positioned at 8 o'clock.

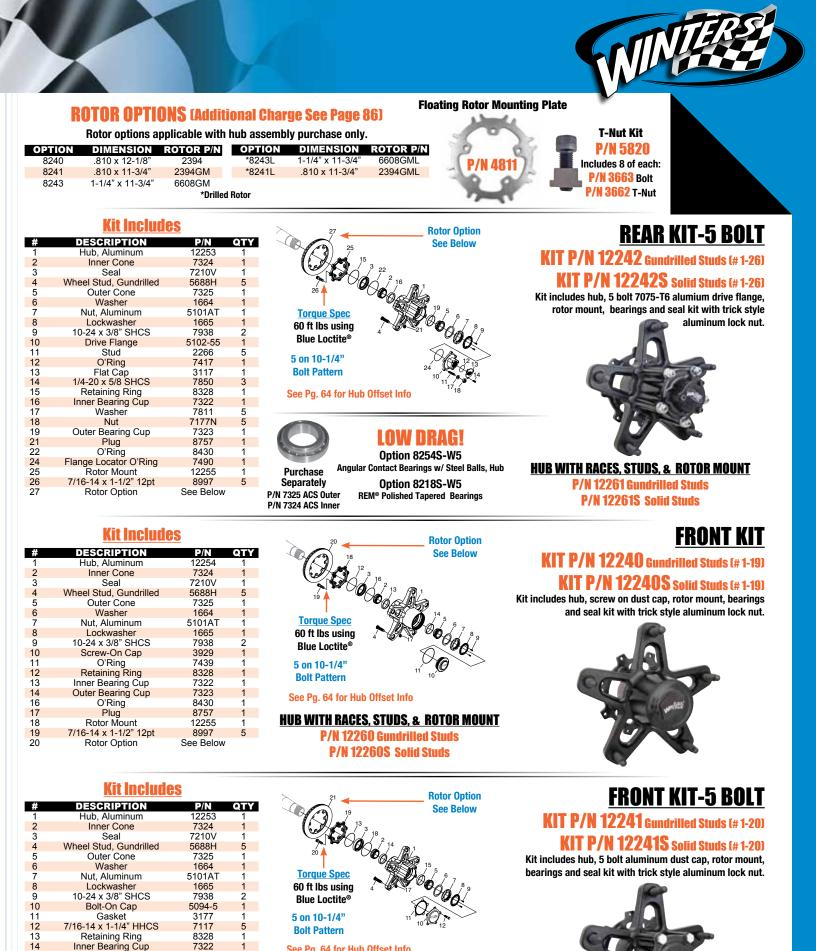
Important

FRONT: Fill until oil level reaches the bottom of the Oil Fill/Level Plug. Approx. 5 1/2-6 oz.

REAR: Fill until oil level reaches the bottom of the Spindle. Approx. 5-1/2-6 oz. Over-filling will result in oil entering your side tubes.

Use Winters P/N 1730 SAE 80W/90 or Mobil 1® 75-90 Oil.





See Pg. 64 for Hub Offset Info

7322

7323

8757

8430

12255

8997

See Below

1

5

15

17

18 19

20

21

Outer Bearing Cup

Plug O'Ring

Rotor Mount

7/16-14 x 1-1/2" 12pt

Rotor Option

HUB WITH RACES, STUDS, & ROTOR MOUNT

P/N 12261 Gundrilled Studs P/N 12261S Solid Studs

REAR KIT-8 BOLT

KIT P/N K4045X8 Magnesium (# 1-23) KIT P/N K4045SX8 Magnesium, with Solid Studs (# 1-23) KIT P/N 4045X8 Aluminum (# 1-23)

1/13/115

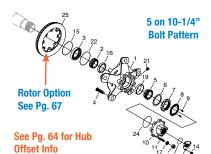
KIT P/N 4045SX8 Aluminum, with Solid Studs (# 1-23)

Kit includes hub, 8 bolt 7075-T6 alumium drive flange, bearings and seal kit with trick style aluminum lock nut.



HUB WITH RACES AND STUDS

P/N K007x8 Magnesium GD Studs P/N K007Sx8 Magnesium Solid Studs P/N 007x8 Aluminum GD Studs P/N 007Sx8 Aluminum Solid Studs



Closed Core Hub Design Along With Centrifugal Force Keeps Oil Exactly Where It Needs To Be!

Option 8204 Titanium Wheel Studs

Option 8204H **Titanium Wheel Studs, Gundrilled**

P/N 2266T Option 8284X8 Titanium Drive Flange Studs



PROPER OIL LEVEL IS CRITICAL

See page 119 for filling & oil level instructions. Use Winters P/N 1730 SAE 80W/90 or Mobil 1[®] 75-90 Oil.

Kit Includes

#	DESCRIPTION	P/N	QTY
1	Hub, Magnesium	K007X8	1
1	Hub, Aluminum	007X8	1
2	Inner Cone	7324	1
3	Seal	7210V	1
4	Wheel Stud, Gundrilled	5688H	5
5	Outer Cone	7325	1
6	Washer	1664	1
7	Nut, Aluminum	5101AT	1
8	Lockwasher	1665	1
9	10-24 x 3/8" SHCS	7938	2
10	Drive Flange	5102-02	1
11	Stud	2266	8
12	O'Ring	7417	1
13	Flat Cap	3117	1
14	1/4-20 x 5/8 SHCS	7850	3
15	Retaining Ring	8328	1
16	Inner Bearing Cup	7322	1
17	Washer	7811	8
18	Nut	7177N	8
19	Outer Bearing Cup	7323	1
21	Plug	7874S	1
22	O'Ring	8430	1
24	Flange Locator O'Ring	7490	1
25	Rotor Option	See Pg 67	

P/N 1279A Option 8283X8

Aluminum Crown Spline Drive Flange (page 70)

REAR KIT-5 BOLT

KIT P/N K4045 Magnesium (# 1-23) KIT P/N K4045S Magnesium, with Solid Studs (# 1-23) KIT P/N 4045 Aluminum (# 1-23)

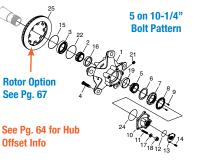
KIT P/N 4045S Aluminum, with Solid Studs (# 1-23)

Kit includes hub, 5 bolt 7075-T6 alumium drive flange, bearings and seal kit with trick style aluminum lock nut.



HUB WITH RACES AND STUDS

P/N KOO7 Magnesium GD Studs P/N K007S Magnesium Solid Studs **P/N 007 Aluminum GD Studs P/N 007S Aluminum Solid Studs**



Oil Filled Hub Design Increases Bearing Life, Reduces Friction & Drag, Spins Freer & Runs Cooler!

> P/N 2266T Option 8284X5 Titanium Drive Flange Studs

Option 8204H **Titanium Wheel Studs, Gundrilled**

Option 8204

Titanium Wheel Studs

P/N 1279AX5 **Option 8283X5**

Aluminum Crown Spline Drive Flange (page 70)



PROPER OIL LEVEL IS CRITICAL See page 119 for filling &

oil level instructions. Use Winters P/N 1730 SAE 80W/90 or Mobil 1[®] 75-90 Oil.

Kit Includes

#	DESCRIPTION	P/N	QTY
1	Hub, Magnesium	K007	1
1	Hub, Aluminum	007	1
2 3	Inner Cone	7324	1
	Seal	7210V	1
4	Wheel Stud, Gundrilled	5688H	5
5	Outer Cone	7325	1
6	Washer	1664	1
7	Nut, Aluminum	5101AT	1
8	Lockwasher	1665	1
9	10-24 x 3/8" SHCS	7938	2
10	Drive Flange	5102-55	1
11	Stud	2266	8
12	O'Ring	7417	1
13	Flat Cap	3117	1
14	1/4-20 x 5/8 SHCS	7850	3
15	Retaining Ring	8328	1
16	Inner Bearing Cup	7322	1
17	Washer	7811	5
18	Nut	7177N	5
19	Outer Bearing Cup	7323	1
21	Plug	7874S	1
22	O'Ring	8430	1
24	Flange Locator O'Ring	7490	1
25	Rotor Option	See Pa 67	





FRONT KIT-SCREW ON CAP **PROPER OIL LEVEL IS CRITICAL**

KIT P/N K4045F Magnesium (# 1-17) KIT P/N K4045SF Magnesium, with Solid Studs (# 1-17)

KIT P/N 4045F Aluminum (# 1-17)

KIT P/N 4045SF Aluminum, with Solid Studs (# 1-17)

Kit includes hub, screw on dust cap, bearings and seal kit with trick style aluminum lock nut.

	<u>Kit niciuut</u>	5	
#	DESCRIPTION	P/N	QTY
1	Hub, Magnesium	K007F	1
1	Hub, Aluminum	007F	1
2	Inner Cone	7324	1
3	Seal	7210V	1
4	Wheel Stud, Gundrilled	5688H	5
5	Outer Cone	7325	1
6	Washer	1664	1
7	Nut, Aluminum	5101AT	1
8	Lockwasher	1665	1
9	10-24 x 3/8" SHCS	7938	2
10	Screw On Cap	3929	1
11	O'Ring	7439	1
12	Retaining Ring	8328	1
13	Inner Bearing Cup	7322	1
14	Outer Bearing Cup	7323	1
16	O'Ring	8430	1
17	Plug	7874S	1
18	Rotor Option	See Pg 67	

Vit Includes



Oil Filled Hub Design Increases Bearing Life, Reduces Friction & Drag, Spins Freer & Runs Cooler!



PROPER OIL LEVEL IS CRITICAL See page 119 for filling & oil level instructions. Use Winters P/N 1730 SAE 80W/90 or

See page 119 for filling &

oil level instructions. Use Winters P/N 1730 SAE 80W/90 or

Mobil 1[®] 75-90 Oil.

Mobil 1[®] 75-90 Oil.

Kit Includes

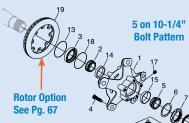
#	DESCRIPTION	P/N	QTY
1	Hub, Magnesium	K007	1
1	Hub, Aluminum	007	1
2	Inner Cone	7324	1
3	Seal	7210V	1
4	Wheel Stud, Gundrilled	5688H	5
5	Outer Cone	7325	1
6	Washer	1664	1
7	Nut, Aluminum	5101AT	1
8	Lockwasher	1665	1
9	10-24 x 3/8" SHCS	7938	2
10	Bolt On Cap	5094-5	1
11	Gasket	3177	1
12	7/16-14 x 1-1/4" HHCS	7117	5
13	Retaining Ring	8328	1
14	Inner Bearing Cup	7322	1
15	Outer Bearing Cup	7323	1
17	Plug	7874S	1
18	O'Ring	8430	1
19	Rotor Option	See Pg 67	

FRONT KIT-5 BOLT

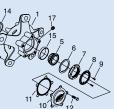
KIT P/N K4045FB0 Magnesium (# 1-18) KIT P/N K4045SFBO Magnesium, with Solid Studs (# 1-18) KIT P/N 4045FB0 Aluminum (# 1-18)

KIT P/N 4045SFBO Aluminum, with Solid Studs (# 1-18)

Kit includes front hub, five bolt aluminum dust cap, bearings and seal kit with trick style aluminum lock nut.



See Pg. 64 for Hub **Offset Info**





LOW DRAG

Purchase Separately P/N 7325 ACS Outer P/N 7324 ACS Inner



Option 8218S-W5 **REM®** Polished Tapered Bearings

Closed Core Hub Design Along With Centrifugal Force Keeps Oil Exactly Where It Needs To Be!

ALUMINUM DRIVE FLANGE AND CROWN SPLINE KITS See page 70 for more details.



5 Bolt **Drive Flange** P/N 3230-55 (standard on 4045 hub kits)



5 Bolt **Crown Spline** N 1279AX5 Option 8283X5 Option 8283X50 (w/ O'Ring)



8 Bolt **Crown Spline** P/N 1279A Option 8283X8 Option 8283X80 (w/ O'Ring)

Wide 5 HUB Accessories



ALUMINUM DRIVE FLANGE

ASSEMBLY P/N 3215

7075-T6 Aluminum 8 bolt drive flange with removable cap. Not for cambered spindles. The lightest drive flange available. Uses 31/24 spline axles.

P/N 3117 Flat Cap *P/N 5102-02F Flange P/N 7117 Flange HHCS (8 Needed)

Extended **Locator Lip**

ALUMINUM DRIVE FLANGE

Specifically designed for Oil Filled Hub (pages 66-69), this forged 7075-T6 aluminum drive flange works on all wide 5 hubs. Extended locator lip with o'ring helps keep drive flange from loosening up and eliminates the need for gaskets or seals.

P/N 3117 Flat Cap P/N 5102-55 Flange P/N 7850 SHCS For Cap P/N 7417 O'Ring



12PT SAFETY WIRE BOLTS P/N 7117DR Wire Hole Please Note:

Extended

Locator Lip

P/N 3117 Flat Cap P/N 5102-02 Flange P/N 7117 Flange HHCS (8 Needed) P/N 7490 Flange Locator O'Ring

ALUMINUM DRIVE FLANGE

ASSEMBLY P/N 3230

Uses 31/24 spline axles.

ALUMINUM DRIVE FLANGE

ASSEMBLY P/N 3230-55X8 (8 Bolt)

7075-T6 Aluminum 5 bolt drive flange with

removable cap. Not for cambered spindles.

Specifically designed for the 007 Oil Filled Hub (pages 68-69),

hubs. Extended locator lip with o'ring helps keep drive flange

this forged 7075-T6 aluminum drive flange works on all wide 5

from loosening up and eliminates the need for gaskets or seals.

P/N 7850 SHCS For Cap

P/N 7417 O'Ring

P/N 7850 SHCS For Cap P/N 7417 O'Ring

BALL DRIVE

ASSEMBLY P/N 1414

This heat treated steel ball drive is the ultimate in strength, durability and smooth operation. It will work at any angle up to 6°. Winters precision made ball drive axles are required.

P/N 1404 Flange P/N 7116 Flange HHCS (8 Needed)

P/N 7545 11/16" Ball (6 Needed) P/N 7963 Flat Cap SHCS

ALUMINUM CROWN SPLINE

ASSEMBLY P/N 1279A (8 Bolt)

ASSEMBLY P/N 1279AO (8 Bolt w/ O'Ring)

A true crown splined coupler with a billet aluminum flange. Uses 31/24 spline axles, solid or gundrilled.

P/N 1197 Screw-On Cap P/N 1198 Crowned Coupler P/N 1196A Flange P/N 7833 Flange HHCS (8 Needed)

P/N 7674 Retaining Ring P/N 7745 Grease Fitting P/N 7462 O'Ring, Coupler

ALUMINUM DRIVE FLANGE

ASSEMBLY P/N 5153A

Winters premium 7075-T6 aluminum 8 bolt drive flange with screw-on cap. Not for cambered spindles. Uses 31/24 spline axles.

*P/N 5102A Flange



bolt only

DRIVE FLANGE STUD KITS



P/N 2266 Studs P/N 2266T Titanium Studs P/N 7177N Locknuts P/N 7811 Washers

KIT P/N 12177-5 Option 9159-5 5 Bolt Kit (Shown KIT P/N 12177-8 Option 9159-8 8 Bolt Kit

KIT P/N 12177T-5 Option 9160T-5 **5 Bolt Kit Titanium** KIT P/N 12177T-8 Ontion 9160T-8 8 Bolt Kit Titanium

P/N 7424 O'Ring *Available in Black, Red & Gold

P/N 5874 Screw-On Cap P/N 7117 Flange HHCS (8 Needed)







P/N 7472 O'Ring

Above P/N is for one bolt only.



P/N 7850 SHCS For Cap

P/N 7417 O'Ring

*Available in Black, Red & Gold



ASSEMBLY P/N 3230-55 (5 Bolt)

P/N 7117 Flange HHCS (5 Needed) P/N 7490 Flange Locator O'Ring

CROWN SPLINE



ASSEMBLY P/N 2383

Steel drive flange with aluminum screw on cap. Pre-drilled to be safety wired. With this drive flange you will never again strip your splines. Uses Winters crown spline axles, solid or gundrilled.

P/N 1197 Screw-On Cap P/N 2231 Flange P/N 7117 Flange HHCS (8 Needed)

P/N 1197 Screw-On Cap

P/N 1198 Crowned Coupler

P/N 1196Ax5 Flange

P/N 7833 Flange HHCS (5 Needed)

P/N 7419 O'Ring P/N 7745 Grease Fitting

ALUMINUM CROWN SPLINE



ASSEMBLY P/N 1279AX5 (5 Bolt) ASSEMBLY P/N 1279AX50 (5 Bolt w/ O'Ring) A true crown splined coupler with a billet

aluminum flange. Uses 31/24 spline axles, solid or gundrilled.

> P/N 7471 O'Ring, Cap P/N 7674 Retaining Ring P/N 7745 Grease Fitting P/N 7462 O'Ring, Coupler

P/N 7471 O'Ring, Cap



P/N 3117 Flat Cap

P/N 5102-5 Flange

P/N 7117 Flange HHCS (5 Needed)

	1	I TON	BEAR	ING	AND LOCK KITS		
C		4	C	5	6 7	No Bearing & a set and be sold se	Race are can not
KI	Optior	1 8254-11 tion 9141	T <mark>ON</mark> Wide Wide 5 H	5 Hub lub w/	1-5) KIT P/N 12549 Spindle Nut/Was w/ 1 Ton Bearings, Races & Lock Kit 1 Ton Bearings & Races Installed 1328 for Seal is not included.	sher Kit (#'s	: 1-4)
#	DESCRIPTION	P/N	QTY	#	DESCRIPTION	P/N	QTY
1	Nut, Aluminum Lockwasher	12309 12307	1	5 6	Seal Tapered Roller Bearing & Race, Inner	12537 12305	1
3	#10-24 x 3/8" BHCS	8740	2	7	Tapered Roller Bearing & Race, Outer	12306	1

RING AND LOC



#

4

5

6

7

KIT P/N 6105 Steel Nut Note: Retaining Ring P/N 8328 for Seal is not included.

#	DESCRIPTION	P/N	QTY
1	Nut, Steel	5101T	1
1	Nut Aluminum	5101AT	1
2	Slot Washer	1665	1
3	10-24 x 3/8" SHCS	7938	2

BOLT HUB CAP



P/N 5094B Blue

P/N 5094R Red

P/N 5094P Purple

Stamped from aluminum and impressed with the famous WP logo. Available in various colors (see below). Gasket P/N 5144

> P/N 5094P0 Polished **P/N 5094BK** Black

ROUND HUB CAP



KIT P/N 6105AT Aluminum Nut

DESCRIPTION

Tab Washer

Outer Bearing

Inner Bearing

Seal

P/N 1614-01 Press in cap with o'ring fits hub P/N K6955FHD. Available in black only. O'Ring P/N 7471

P/N

1664

7325

7324

7210

QTY

1

5 ON 5 WHEEL SPAC



P/N 5735 6.25" O.D. 1/16" Thick P/N 5734 6.25" O.D. 1/4" Thick P/N 5613-02 7" 0.D. 1/16" Thick

1 Ton Spindle **Nut Socket**

> P/N 12542 (2-5/8 Hex)



P/N 1865A-2 Aluminum Nut w/ Button Head Screws P/N 1865-2 Steel Nut w/ Button Head Screws P/N 1865A Aluminum Nut w/ Socket Head Screws P/N 1865 Steel Nut w/ Socket Head Screws

5 BOLT HUB CAP



P/N 5094-5 Cap **P/N 3177** Gasket Available in black only

ANGULAR CONTACT



P/N 7324ACS 7/16" Inner Bearing w/ 16 Steel Balls

P/N 7325ACS 7/16" Outer Bearing w/ 16 Steel Balls

Option 8254S-W5 Angular Contact Bearings w/ Steel Balls, Hub

LOCA

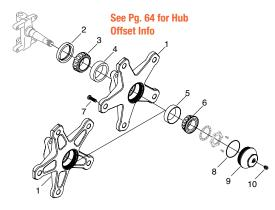


P/N 6635CX5 (5 Bolt) P/N 6635C (8 Bolt) Chrome locator guides wheel into place during pit stop.

KIT P/N 12292 KIT P/N 12292L Lightweight

• 5 Spoke Wide 5 Hubs • Forged 2024-T3 Aluminum Construction • Oil or Grease Friendly Accepts Standard or Super Free Angular Contact Bearings





	<u>Kit Include</u> :	<u>5</u>	
#	DESCRIPTION	P/N	QTY
1	Direct Mount Hub	12076	2
1*	Direct Mount Hub, Lightweight	12076LW	2
2	Single Lip Seal, Viton	12363	2
3	Inner Bearing Cone	7502	2
4	Inner Bearing Cup	7501	2
5	Outer Bearing Cup	8635	2
6	Outer Bearing Cone	8666	2
7	5/8-11 x 2-1/2" Stud	1701	10
8	O'Ring	7424	2
9	Screw-In Dust Cap	12101	2
10	Plug	7874S	2
	*Order Kit P/N 12292L for Lightw	eight Hubs	



LIGHTWEIGHT HUB

6 lbs with **Races & Studs**

P/N 12290

Cap Not Included

LOW DRAG!

Option 8254S-2 Angular Contact Bearing Upgrade w/ Steel Balls, One Pair of Hubs

Option 8254S-1 Angular Contact Bearing Upgrade w/ Steel Balls, One Hub Only

INDIVIDUAL BEARING PART NUMBERS

P/N 8666ACS Outer Angular Contact Bearing P/N 8999ACS Inner Angular Contact Bearing



See Page 74






Double Sided Hub Cap Socket P/N 3153M

This Rotor Adapter Plate converts 3 Lug to standard 8 Bolt Rotor.

Bolt Kit with T-Nuts for 12784 Rotor (Floating) P/N 9387FL





(Additional Charge See Page 86) DIMENSION ROTOR P/N

2394

2394GM

6608GM

.810 x 12-1/8

.810 x 11-3/4"

1-1/4" x 11-3/4

OPTION

*8243L

*8241L

DIMENSION

1-1/4" x 11-3/4

.810 x 11-3/4'

ROTOR P/N

6608GML

2394GML

OPTION

8240

8241

8243

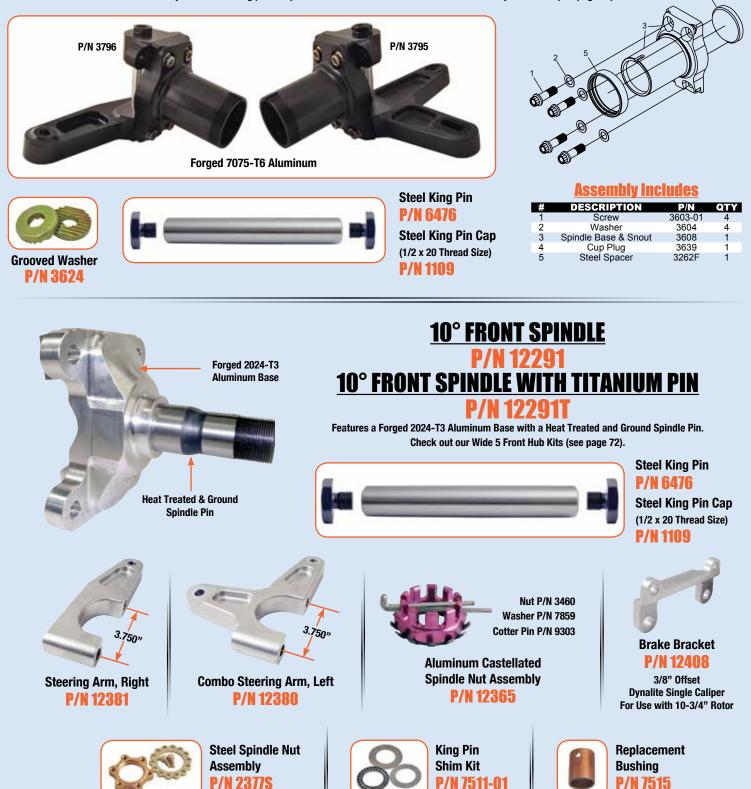
Rotor options applicable with hub

assembly purchase only.



2-7/8" ALUMINUM FRONT SPINDLES ASSEMBLY P/N 3796 Right Front Assembly ASSEMBLY P/N 3795 Left Front Assembly

Assembly comes with king pin & cap. Check out our 2-7/8" Front Wide 5 Hub Assembly P/N 3750F (see page 73).





#50 Drive Flange Wrench

P/N 7949

Urethane Spools

Hard

Soft

Soft

Red Medium 90 DUR

Yellow Hard 95 DUR

90DUR

80 DUR

80 DUR

Red

Black

Black

Note: Tear Drops are a heavy duty

urethane spool.

1460R

1460B

Round

1149B

1149R

1149Y

ELASTIC DYNAMIC DAMPENER

ASSEMBLIES

P/N 1152^{*} Single w/ Round Spools P/N 1153^{*} Matched Pair w/ Round Spools P/N 1152T* Single w/ Tear Drop Spools P/N 1153T* Matched Pair w/ Tear Drop Spools

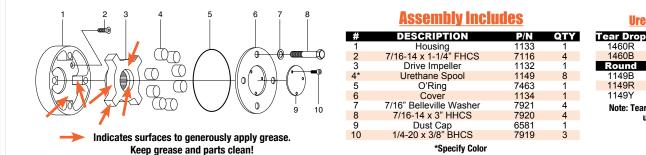
*Specify Color (Ex.: 1152R = with red spools)

Note: 1153 Series (Matched Pair) includes SHP Grease P/N 1158 and Drive Flange Wrench P/N 7949.

P/N 1849 - Bolt Pack

The Elastic Dynamic Dampener bolts in place of standard wide 5 drive flanges. The dampener cushions the impact of acceleration and deceleration of the drive assembly. This imparts a softer feel and action to the drivetrain. Many combinations can be created by varying the hardness of the replaceable spools. Soft spools on the drive side and hard spools on the coast side or any combination that best suits your driving style or track conditions.

WIDE 5



ASSEMBLIES

P/N 1152C Single w/ Round Spools P/N 1153C Matched Pair w/ Round Spools P/N 1152CT Single w/ Tear Drop Spools P/N 1153CT Matched Pair w/ Tear Drop Spools Note: 1153 Series (Matched Pair) includes SHP Grease P/N 1158 and Drive Flange Wrench P/N 7949. **P/N 1849C - Bolt Pack CAMBERED** WIDE 5 Identical in function to P/N 1152, but engineered to accept up to 1/2° spindle camber. Can be used without camber. Fits 8 Bolt Wide 5 Hubs Only. Note: Only parts intended for use with camber should be used with cambered spindles. Assembly includes DESCRIPTION Housing 7/16-14 x 1-1/4" FHCS 1239 7116 Drive Impeller Urethane Spool 3 1238 1149 O'Ring 7463 5 Cover 1240 7/16" Belleville Washer 7921 8 7/16-14 x 3" HHCS 7920 Indicates surfaces to generously apply grease. *Specify Color



Fits 8 Bolt Wide 5 Hubs Only



SHP Grease P/N 1158

Lubrication Is Essential!

For SDS Please Call or Visit our Website.

Urethane Spools

QTY

8

4

Tear Drop)						
1460R	Red	Hard	90DUR				
1460B	Black	Soft	80 DUR				
Round							
1149B	Black	Soft	80 DUR				
1149R	Red	Medium	90 DUR				
1149Y	Yellow	Hard	95 DUR				
Note: Tear Drops are a heavy duty urethane spool.							

Keep grease and parts clean!



DOUBLE SPLINE

P/N 5008A-Aluminum Drive Flange P/N 5008-Steel Drive Flange

Ve Flanges

Not For Cambered Spindles! Uses standard 31/24 spline axles, either solid or gundrilled. Available in 6", 6-1/2", 6-3/4" and 7" O.D. Check with wheel manufacturer for diameter recommendation.

P/N 6864 Flat Cap P/N 6869 Bullet Cap P/N 7446 O'Ring P/N 7145 HHCS for Aluminum Flange/ Flat Cap P/N 7104 HHCS for Aluminum Flange/ Bullet Cap P/N 7962 SHCS for Steel Flange/ Flat Cap P/N 7970 SHCS for Steel Flange/ Bullet Cap



BALL DRIVE

FLANGE P/N 1140

The Ultimate For Cambered & Straight Spindles! Unsurpassed for smooth rotation and durability regardless of the amount of camber. This is a constant velocity 'U' joint in each wheel. Power is transmitted through 6, 11/16" free rolling balls. Very little frictional heat is generated, making axle life unmatched. Uses Winters special ball drive axle (see page 85).

P/N 1408 Flat Cap P/N 1409 Bullet Cap P/N 7472 O'Ring P/N 7745 Grease Fitting (Inside Cap) P/N 7963 SHCS for Flat Cap P/N 7964 SHCS for Bullet Cap

CROWN SPLINE



FLANGE P/N 2356

For Cambered & Straight Spindles! A true crown that works, has many of the ball drive virtues. Requires using Winters crown splined axles. (see page 85) For 5 On 5 & 5 On 4-3/4 Hub Assembly. (see page 60)

P/N 2353 Bullet Cap P/N 7472 O'Ring P/N 7745 Grease Fitting (Inside Cap) P/N 7986 SHCS for Bullet Cap



DOUBLE SPLINE



FLANGE P/N 1580

Not For Cambered Spindles!

Heat treated steel, 5 on 5, 24 spline. Uses standard 31/24 spline axles, either solid or gundrilled. Available in 6", 6-1/2", 6-3/4" and 7" 0.D. Check with wheel manufacturer for diameter recommendation.

P/N 1833 Bullet Cap P/N 7477 O'Ring P/N 7987 SHCS for Bullet Cap

BALL DRIVE



FLANGE P/N 1583

The Ultimate For Cambered & Straight Spindles! Unsurpassed for smooth rotation and durability regardless of the amount of camber. This is a constant velocity 'U' joint in each wheel. Power is transmitted through 6, 11/16" free rolling balls. Very little frictional heat is generated, making axle life unmatched. Uses Winters special ball drive axle (see page 85).

P/N 1409 Bullet Cap P/N 7472 O'Ring P/N 7745 Grease Fitting (Inside Cap) P/N 7964 SHCS for Bullet Cap

<u>CROWN SPLINE</u>



FLANGE P/N 12407

For Cambered & Straight Spindles! A true crown that works, has many of the ball drive virtues. Requires using Winters crown splined axles (see page 85).

P/N 2353 Bullet Cap P/N 7472 O'Ring P/N 7745 Grease Fitting (Inside Cap) P/N 7964 SHCS for Bullet Cap



-<u>Steel Rear</u>

ASSEMBLY P/N 5048-5 Lug On 5" Bolt Circle

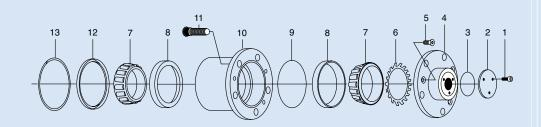


Shown with Optional Cap P/N 6869



<u>Low Drag</u>

Option 8254S-25 Angular Contact Bearings w/ Steel Balls, Hub



Assembly Includes

#	DESCRIPTION	P/N	QTY	#	DESCRIPTION	P/N	QTY
1	5/16-18 x 7/8" 12pt	7795	3	8	Bearing Cup, Hub	7302	2
2	Hub Cap	6864	1	9	O'Ring, Hub	7423	1
3	O'Ring, Hub Cap	7446	1	10	Steel Hub	5007	1
4	Aluminum Drive Flange	5008A	1	11	5/8-11 Wheel Stud	6522	5
5	5/16-18 x 3/4" FHCS	7120	2	12	Seal, Hub	7201	1
6	Bearing Lockwasher	7118	1	13	Retaining Ring, Hub	7644	1
7	Bearing Cone, Spindle	7301	2				

Note: When using angular contact bearings in hub assembly, pack bearings with wheel bearing grease as normal. Snug bearing locknut removing all bearing play. Do not over torque nut assembly. Hub should spin freely with no end play (zero preload). Secure locknut.

<u>2 1/2" GN 5 ON 5 STEEL TUBES</u>



	BEGGBIBEIGN				
#	DESCRIPTION		P/N ASSEM	P/N SPINDLE	P/N TUBE
1	2-1/2" GN Tube & Spindle Assembly, Right	Straight	5052R	5006-01	5110
1	2-1/2" GN Tube & Spindle Assembly, Left	Straight	5052L	5006-02	5110
1	2-1/2" GN Tube & Spindle Assembly, Right	1.0°	1610R	1383-10R	5110
1	2-1/2" GN Tube & Spindle Assembly, Left	1.0°	1610L	1383-10L	5110
1	2-1/2" GN Tube & Spindle Assembly, Right	1.5°	1615R	1383-15R	5110
1	2-1/2" GN Tube & Spindle Assembly, Left	1.5°	1615L	1383-15L	5110
1	2-1/2" GN Tube & Spindle Assembly, Right	1.8°	1618R	1383-18R	5110
1	2-1/2" GN Tube & Spindle Assembly, Left	1.8°	1618L	1383-18L	5110
1	2-1/2" GN Tube & Spindle Assembly, Right	2.0°	1620R	1383-20R	5110
1	2-1/2" GN Tube & Spindle Assembly, Left	2.0°	1620L	1383-20L	5110
1	2-1/2" GN Tube & Spindle Assembly, Right	2.5°	1625R	1383-25R	5110
1	2-1/2" GN Tube & Spindle Assembly, Left	2.5°	1625L	1383-25L	5110

SPINDLE NUT/ LOCK WASHER

0

P/N 7103-01 Right Spindle Nut P/N 7103-02 Left Spindle Nut P/N 7118 Spindle Lock Washer

DOUBLE LIPPED SEAL

P/N 7271 2-1/2" Double Lipped Seal with Spring Seal Retainer. Seals around the axle.

HEAVY WALL TUBE

Option 9151-200 2" Tube I.D.

(*Adds Approx. 10 lbs. per Side)

Option 9151-175

1-3/4" Tube I.D. (*Adds Approx. 13 lbs. per Side)

Option 9151-150

1-1/2" Tube I.D. (*Adds Approx. 16 lbs. per Side)

When ordering, add option number to tube P/N. Example: 5052R-XXX (Specify Tube Length) + 9151-XXX (Specify Tube I.D.)

*Based off 24" end to end axle tube. Weights will vary depending on length of tube & application.

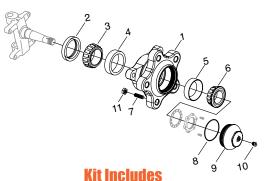


Option 9151-200 2"Tube I.D. Heavy Wall Thickness





5 ON 5 FRONT-



DESCRIPTION

5 on 5 Hub Single Lip Seal, Viton Inner Bearing Cone

Inner Bearing Cup

Outer Bearing Cup

Outer Bearing Cone 5/8-11 x 3-3/4" Stud O'Ring

Screw-In Dust Cap

Plug 5/8-11 Nyloc Hex Jamnut



KIT P/N 12383

• 5 Spoke 5 on 5 Hubs • Forged 2024-T3 Aluminum Construction • Oil or Grease Friendly • Accepts Standard or Super Free Angular Contact Bearings



Purchase Separately

P/N 7325 ACS

#

2 3

4 5

6 7

8 9

10

11

LOW DRAG! Option 8254S-2

Angular Contact Bearing Upgrade w/ Steel Balls, One Pair of Hubs **Option 8254S-1**

Angular Contact Bearing Upgrade w/ Steel Balls, One Hub Only

INDIVIDUAL BEARING PART NUMBERS P/N 8666ACS Outer Angular Contact Bearing

P/N 8999ACS Inner Angular Contact Bearing

P/N

12310 12363

7502

7501

8635

8666

12344 7424

12101

7874S

8396

QTY

22

22

2

10

2

10

2



See Page 74



10-3/4" Diameter Steel Rotor See Page 72

SUPER SPEEDWAY REAR

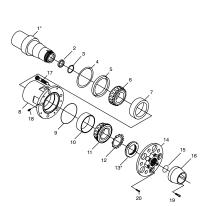


ASSEMBLY P/N 1815* 5 Lug On 5" Bolt Circle

All stressed components are made from quality steel forgings. 100% inspection of complete assembly insures satisfaction. *Specify Coarse or Fine Studs. Add suffix 'C' for Coarse or 'F' for Fine Threads.

Assembly Includes

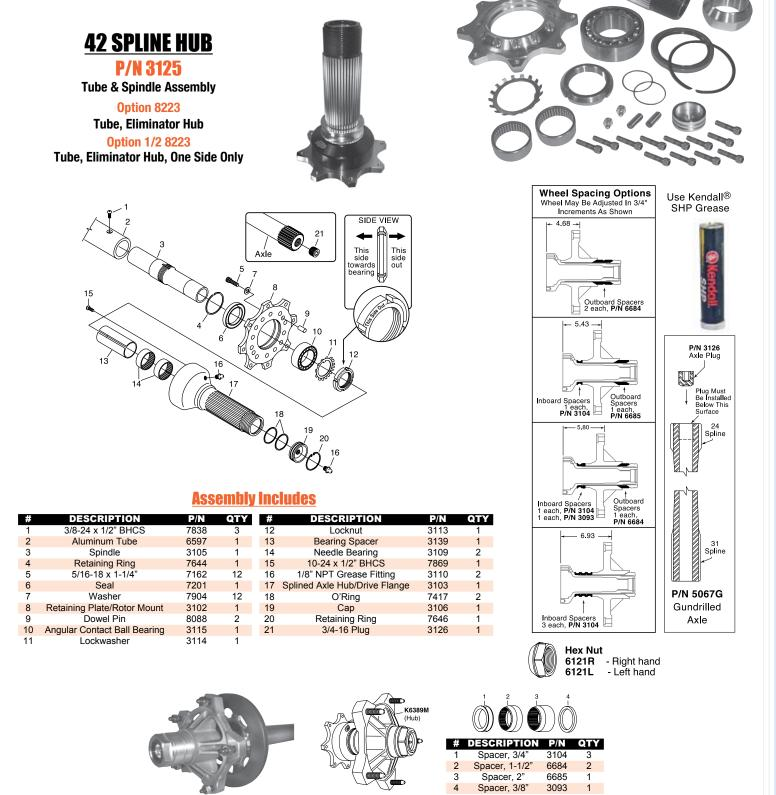
		NUU			<u>uuuu</u>		
#	DESCRIPTION	P/N	QTY	#	DESCRIPTION	P/N	QTY
1*	Straight Weld In Spindle, Right	1289-01	1	12	Bearing Lockwasher	7983	1
1*	Straight Weld In Spindle, Left	1289-02	1	13*	Spindle Nut, Right Hand	7980-01	1
2	Seal	7254	1	13*	Spindle Nut, Left Hand	7980-02	1
3	Retaining Ring	7680	1	14	Drive Flange	2669	1
4	Retaining Ring	7681	1	15	O'Ring	7477	1
5	Seal	7255	1	16	Hub Cap	1833	1
6	Inner Bearing Cone	7550	1	17	5/8-11 Wheel Stud	1755	5
7	Inner Bearing Cup	7549	1	17	5/8-18 Wheel Stud	1684	5
8	Hub	1561	1	18	Set Screw	7985	5
9	O'Ring	7423	1	19	5/16-24 x 1-1/4" SHCS	7987	3
10	Outer Bearing Cup	7551	1	20	1/4-28 x 3/4" SHCS	7986	5
11	Outer Bearing Cone	7552	1				



*Not Included In Assembly. Shown For Reference Only.

ASSEMBLY P/N 3120

Made from 7075-T6 aluminum, Winters Pro Eliminator Hub Assembly utilizes 42 splined hubs, 42 splined wheels and 6 pin style hub with press plate. Track tested, this versatile assembly allows easy wheel adjustment. The open tube style hub assembly uses conventional 31/24 spline solid or gundrilled axles.











P/N 784

1177

4 6 5 3 З 11 12 8 13 g Ω

Assembly Includes

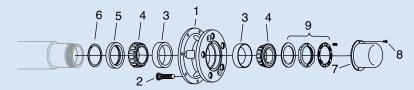
	#	DESCRIPTION	P/N	QTY	#	DESCRIPTION	P/N	QTY
Bullet Nose Hub Cap	1	Hub, Aluminum	3082	1	8	Hub Cap	3089-04	1
Option 80121	2	Wheel Stud	5688	5	9	1/4-20 x 1/2" SHCS	7892	4
	3	Bearing Cup	7310	2	10	3/8-16 x 1" FHCS	8041	2
	4	Bearing Cone	7309	2	11	O'Ring	7484	1
P/N 4394 Bullet Cap	5	Seal	7275	1	12	O'Ring	7477	1
P/N 7842 1/4-20 x 7/8" SHCS	6	Retaining Ring	8328	1	13	Spindle Lock Nut Kit	1865	1
	7	Drive Flange	2834-04	1				

STANDARD FRONT KIT

ASSEMBLY P/N 3431-Standard 5 x 5 Hub



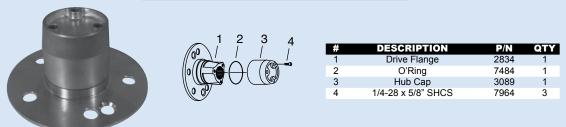




Assembly Includes

#	DESCRIPTION	P/N	QTY	#	DESCRIPTION	P/N	QTY
1	Hub, Aluminum	3082	1	6	Retaining Ring	8328	1
2	Wheel Stud	5688	5	7	Hub Cap	3084	4
3	Bearing Cup	7310	2	8	10-32 x 1/2" FHCS	8044	3
4	Bearing Cone	7309	2	9	Spindle Lock Nut Kit	1865	1
5	Seal	7275	1				

DRIVE FLANGE AND CAP-3 BOLT



Note: When using angular contact bearings in hub assembly, pack bearings with wheel bearing grease as normal. Snug bearing locknut removing all bearing play. Do not over torque nut assembly. Hub should spin freely with no end play (zero preload). Secure locknut.



Option 8254S-2 Angular Contact Bearings

w/ Steel Balls, Hub

Purchase Separately P/N 7325 ACS





Assembly Includes

#	DESCRIPTION	P/N	QTY	#	DESCRIPTION	P/N	QTY
1	Hub, Aluminum	3082L	1	6	Retaining Ring	8328	1
2	Wheel Stud	5688	5	7	Hub Cap	3084	4
3	Bearing Cup	7310	2	8	10-32 x 1/2" FHCS	8044	3
4	Bearing Cone	7309	2	9	Spindle Lock Nut Kit	1865	1
5	Seal	7275	1				

<u>2" GN 5 ON 5 STEEL TUBES</u>

	#	DESCRIPTION	CAMBER	P/N ASSEM	P/N SPINDLE	P/N TUBE
And the second se	1	2" GN Steel Tube & Spindle Assembly	Straight	6785	6758	5110
And the second se	1	2" GN Steel Tube & Spindle Assembly	0.5°	1505	1382-05	5110
	1	2" GN Steel Tube & Spindle Assembly	1.0°	1510	1382-10	5110
	1	2" GN Steel Tube & Spindle Assembly	1.5°	1515	1382-15	5110

HEAVY WALL TUBE

Option 9151-200 2" Tube I.D. (*Adds Approx. 10 lbs. per Side)

Option 9151-175 1-3/4" Tube I.D. (*Adds Approx. 13 lbs. per Side)

Option 9151-150 1-1/2" Tube I.D. (*Adds Approx. 16 lbs. per Side)

When ordering, add option number to tube P/N. Example: 6785-XXX (Specify Tube Length)


+ 9151-XXX (Specify Tube I.D.)

*Based off 24" end to end axle tube. Weights will vary depending on length of tube & application.

Option 9151-200 2"Tube I.D. Heavy Wall Thickness



BABY GRAND REAR HUB KITS

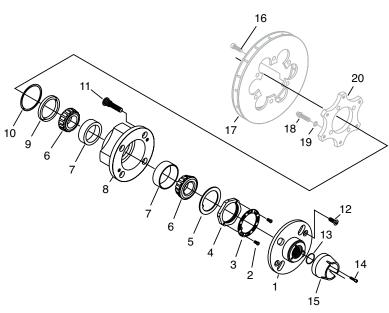


ALUMINUM ASSEMBLIES

KIT P/N 2775-425 4 Lug On 4-1/4" Bolt Circle (#'S 1-15) KIT P/N 2775-450 4 Lug On 4-1/2" Bolt Circle (#'S 1-15)

ALUMINUM HUB WITH RACES AND STUDS

KIT P/N 2770-425 4 Lug On 4-1/4" Bolt Circle KIT P/N 2770-450 4 Lug On 4-1/2" Bolt Circle



Assembly Includes

#	DESCRIPTION	P/N	QTY
1	Drive Flange		1
	4 Hole Pattern for 1/2" Studs	6548-500	
	4 Hole Pattern for 5/8" Studs	6548-625	
	5 Hole Pattern for 5/8" Studs	2489	
2	10-24 x 3/8" SHCS	7938	2
3	Slotted Washer	1665	1
4	Spindle Nut	5101T	1
5	Keyed Washer	1664	1
6	Bearing Cone	7325	2
7	Bearing Cup	7323	2
8	Wheel Hub, Aluminum		1
	4 On 4-1/4", 1/2" Studs	2258-425	
	4 On 4-1/2", 1/2" Studs	2258-450	
9	Hub Seal	7203	1
10	Retaining Ring	7689	1
11	Wheel Stud		
	1/2" Press-In	8062-01	4
	5/8" Threaded	5098A	5
12	5/16-18 x 3/4" FHCS	7120	2
13	O'Ring	7458	1
14	10-24 x 1-3/8" SHCS	8096	3
15	Hub Cap	6579	1
16*	5/16-18 x 3/4" 12pt Cap Screw	7145	5
17*	10-1/4" x 3/4" Rotor	6773	1
18*	3/8-16 x 1-1/4" 12pt Cap Screw	7735	4
19*	3/8" Thin Washer	8085	4
20*	Rotor Adapter	1253-01	1

*Not Included In Assembly. Shown For Reference Only.

TRICK STYLE LOCK NUT KITS

P/N 1865A-2

Aluminum Nut w/ Button Head Screws P/N 1865-2

Steel Nut w/ Button Head Screws

P/N 1865A Aluminum Nut w/ Socket Head Screws P/N 1865

Steel Nut w/ Socket Head Screws

FLANGED STUDS

LUG NUTS



#	P/N	Α	В	С	KNURL OD	THREAD	#	P/N	Α	В	C	KNURL OD	THREAD
1	1684	3.00	2.53	0.54	0.691	5/8-18	8	5688	2.64	2.17	0.67	0.691	5/8-11
2	1685	2.34	1.88	0.44	0.691	5/8-18	8	5688D	2.63	2.16	0.88	0.691	5/8-11
3	1701	2.34	1.88	0.44	0.691	5/8-11	8	5688H	2.64	2.17	0.67	0.691	5/8-11
3	1701M	2.34	1.88	0.40	0.691	5/8-11	8	5688T	2.64	2.17	0.67	0.691	5/8-11
4	1755	3.00	2.53	0.54	0.691	5/8-11	8	5688TH	2.64	2.17	0.67	0.691	5/8-11
5	3834	2.06	1.88	0.27	0.55	5/8-18	9	6522	3.13	2.66	0.75	0.691	5/8-11
5	3834-01	1.70	1.52	0.27	0.55	1/2-20	9	6522-01	3.75	3.28	0.63	0.691	5/8-11
5	3834-02	2.56	2.38	0.32	0.55	1/2-20	10	8062-01	2.51	2.14	0.40	0.625	1/2-20
6	4266	2.19	2.00			1/2-20							
7	5652	4.25	3.68	1.63	0.651	5/8-18							

D = Drilled H = Hollow T = Titanium



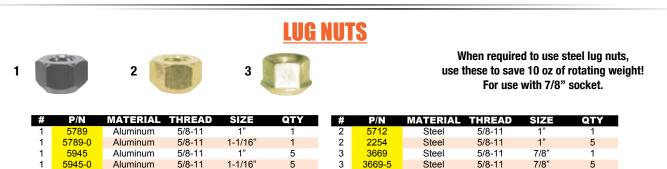
Option 9113 Installed In Hub Need Longer Studs? Kit includes 5 replacement studs 1" longer. Size: 5/8-11 x 3-3/4"



(Not Sold Individually)



11111 (Not Sold Individually)



FULL FLOATING DOUBLE SPLINED AXLES

Winters Titanium Axles

Lighter than gundrilled steel axles, Titanium Axles have four times the elasticity of steel. Their ability to wind up gives you a performance edge. Excellent for dirt and asphalt.

Winters Premium Steel Axles

Made from the finest material and CNC machined using an automatic double roller steady rest assuring that all axles run true and concentric. Finished with state of the art heat treat and available solid or gundrilled.

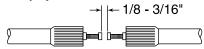
Winters Ball Drive Axles

The ultimate for cambered applications. The constant velocity u-joint in the wheel equals minimal friction, heat and wear. Available solid or gundrilled.

AXLE SPREADER BOLT KIT

P/N 4607

Axles are to be positioned by means of spreader bolts as shown below. Use grade 8 (minimum) spec. bolt with jam nut. Install into opposing ends of axles and adjust for 1/8-3/16" total clearance with both axle retaining plates installed. Torque jam nuts to 30 Ft. Lbs.



DIFFERENTIAL LOCK UP PLUG KITS



SPLINE	STYLE	P/N
31/24	Gundrilled	5067G
31/24	Solid	5067
31/24	Solid, Titanium	5067T
31/24	Gundrilled, Titanium	5067TG
12/24	Solid	5064
12/24	Solid	5065
31/24	Solid	5067
31	Solid	1139
31	Gundrilled	1139G
31/20	Solid	2208
31/20	Gundrilled	2208G
	31/24 31/24 31/24 31/24 12/24 12/24 31/24 31 31 31/20	31/24 Gundrilled 31/24 Solid 31/24 Solid, Titanium 31/24 Gundrilled, Titanium 31/24 Gundrilled, Titanium 12/24 Solid 31/24 Solid 31/24 Solid 31/24 Solid 31 Solid 31 Solid 31 Solid 31 Solid 31 Gundrilled 31/20 Solid

Add Length From Chart Below To P/N. Ex. P/N 5067G-36

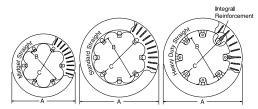
DON'T SEE YOUR LENGTH? CALL, WINTERS CAN MAKE THEM!

Le	ngths Availa	able		
	Wide 5 & G	N		
*14"	*29 ¼"	35 ¼"	Longtho	Availahla
*15"	29 ½"	35 ½"		Available
*16"	29 ¾"	*35 ¾"	Crown	Splined
*17"	30"	36"	26 ¼"	31 ½"
*18"	30 ¼"	36 ¼"		
*19"	30 ½"	36 ½"	26 ½ 26 %"	31 ¾" 22"
23"	*30 ¾"	*36 ¾"		32"
24"	31"	37"	27"	32 ½"
25"	*31 ¼"	*37 ¼"	27 ¼"	32 ¼"
*25 ¼"	31 ½"	37 ½"	27 ¾"	32 ½"
*25 ½"	*31 ¾"	*37 ¾"	31 ¼"	
26"	32"	38"		
*26 ¼"	*32 ¼"	38 ½"	1	A
26 ½"	32 ½"	39"		Available
*26 ¾"	*32 ¾"	*39 ½"	Ball	Drive
27"	33"	40"	0.0 / //	
27 ¼"	33 ¼"	40 ½"	28 1⁄8"	33"
27 ½"	33 ½"	41"	29"	34 ¼"
27 ¾"	*33 ¾"	41 ½"	29 ½	35 ¼"
28"	34"	42"	29 ¾"	36"
28 ¼"	*34 ¼"	42 ½"	31"	37"
28 ½"	34 ½"	43"	31 ½"	38"
*28 ¾"	34 ¾"	† 4 4"	32"	
29"	35"	† 4 5"		

*Available Gundrilled Only †Not Available In Gundrilled











When using aluminum rotors you must use linings listed on page 87.

P/N	MATERIAL	THICKNESS	(A) O.D.	(B) BOLT CIRCLE	(C) I.D.	MOUNTING BOLT DIAMETER	VANE	OPTION
5439	Iron	1-1/4""	12-1/8"	5 on 6-3/4"	6-3/16"	3/8"	S	
5811	Iron	.810"	12-1/8"	5 on 6-3/4"	6-3/16"	3/8	S	
6608GM	Iron	1-1/4"	11-3/4"	8 on 7"	6-3/8"	5/16"	S	8243
6608GML	Iron (Drilled Rotor)	1-1/4"	11-3/4"	8 on 7"	6-3/8"	5/16"	S	8243L
6773	Steel	3/4"	10-1/4"	6 on 5-1/2"	4-7/8"	5/16"	S	
2394	Iron	.810"	12-1/8"	8 on 7"	6-3/8"	5/16"	HD	8240
2394-01	Iron	.810"	12-3/16"	8 on 7"	6-3/8"	5/16"	LW	8240S
2394GM	Iron	.810"	11-3/4"	8 on 7"	6-3/8"	5/16"	HD	8241
2394GML	Iron	.810"	11-3/4"	8 on 7"	6-3/8"	5/16"	HD	8241L





Rotor Bolt & Washer Kit P/N 2821 This Kit is for use with Aluminum & Magnesium Hubs. (9) 7162 (12pt 5/16 19 × 1 1/4)

(8) 7162 (12pt, 5/16-18 x 1-1/4) (8) 7196 (washer, 5/16)



Rotor Bolt & Washer Kit P/N 2821F

This Kit is for use with 5x5 & 5x4-3/4 Steel Hubs. (8) 7198 (12pt, 5/16-24 x 7/8) (8) 7196 (washer, 5/16)

T-NUT KIT AND MOUNTING PLATE




Mounting Plate P/N 3708

Fits hubs with 8 hole, 7" bolt pattern rotor mounts. Rotor stands must be shortened .250" to place rotor in original position.



MIN

ALUMINUM ROTOR BRAKE LINING



2-1/8"

K5308

Magnesium

8 on 7-5/8"

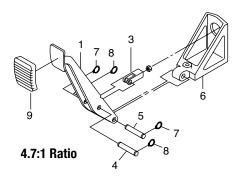
5 on 5



Steel Pedal Arm
Cast Aluminum Pedal Bracket
Billet Aluminum Clevis

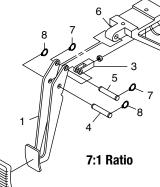


Steel P/N 5643-01



SWING MOUNT ASSEMBLIES





Assembly Includes

#	DESCRIPTION	P/N	QTY	#	DESCRIPTION	P/N	QTY
1	Short Arm (Floor Mount)	5804-01	1	6	Pedal Bracket	5799	1
1	Long Arm (Swing Mount)	5817-02	1	7	Retaining Ring	7622	2
3	Clevis	5806	1	8	Retaining Ring	7623	2
4	Clevis Sleeve	5765	1	9	Rubber Pad	6117	1
5	Pivot Sleeve	5809	1				

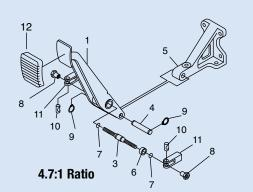


FLOOR MOUNT ASSEMBLIES

 Steel Pedal Arm • Cast Aluminum Pedal Bracket • Billet Aluminum Clevis



Steel P/N 5644-01



BALANCE BAR



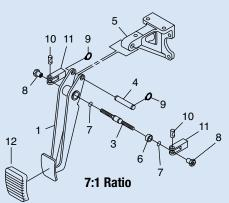
Assembly P/N 5800 Includes two of each of the following: #7, #8, #10, #11, and

SWING MOUNT ASSEMBLIES

- 7:1 (Long) or 4.7:1 (Short) Ratio
- Accepts All Common Master Cylinders
- See Page 90 For Complete Assemblies



Steel P/N 5644-02



Assembly Includes

#	DESCRIPTION	P/N	QTY	#	DESCRIPTION	P/N	QTY
1	Short Arm (Floor Mount)	5804-02	1	7	Retaining Ring	7621	2
1	Long Arm (Swing Mount)	5817-02	1	8	Locking Nut	5807	2
3	Balance Bar	5808	1	9	Retaining Ring	7622	2
4	Pivot Sleeve	5809	1	10	Clevis Pin	5805	2
5	Pedal Bracket	6712	1	11	Clevis	5806	2
6	Spherical Bearing	7374	1	12	Rubber Pad	6117	1

©2019 Winters Performance Products, Inc. See inside rear cover of catalog or visit web site for limited warranty and venue provision.



			<u> </u>	<u>TER CYLINDERS</u>		
			Clutch Cap P/N 6619		Brake Cap P/N 1396	
#	PISTON	P/N MASTER	P/N FLOOR	P/N SWING	P/N FLOOR	P/N SWING
7	DIAMETER 3/4"	CYLINDER 5834	MOUNT CLUTCH 5820-01A	MOUNT CLUTCH 5820-02A	MOUNT BRAKE 5810-01A	MOUNT BRAKE 5810-02A
7	5/8"	5904	5820-01A	5820-02A	5810-01A	5810-02A
8	3/4"	5891	5828-01A	5828-02A	5826-01A	5826-02A
9	3/4"	1656	5828-01B	5828-02B	5826-01B	5826-02B
10	3/4"	6610-03	6978-01A	6978-02A	6783-01A	6783-02A
10	7/8"	6610-02	6978-01B	6978-02B	6783-01B	6783-02B
10	1"	6610-01	6978-01C	6978-02C	6783-01C	6783-02C
11	7/8"	6153	6979-01A	6979-02A	6980-01A	6980-02A
11	1"	6152	6979-01B	6979-02B	6980-01B	6980-02B
	Pedals With Out	Master Cylinder	5643-01	5643-02	5466-01	5466-02

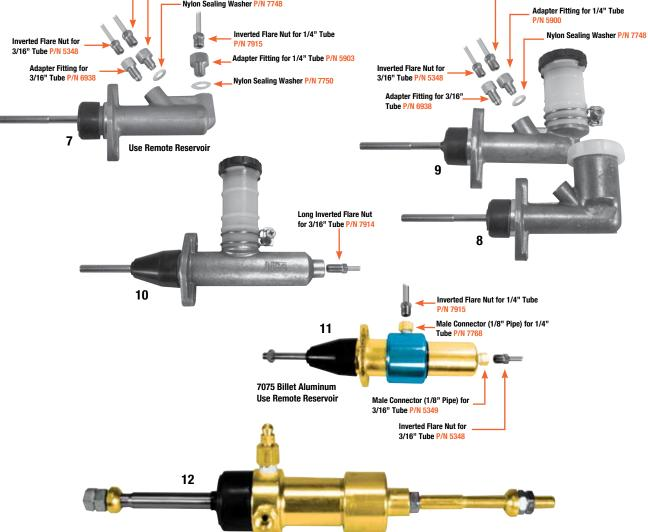
Refers To Master Cylinders On Page 91.

MASTER CYLINDER COMPONENTS



#	DESCRIPTION	P/N
1	Remote Reservoir with Flare Fitting for 1/4" Line	5835
2	Universal Mounting Bracket Assembly	1194
3	Girling [®] M/C Plastic Cap	6619P
4	Replacement Cap, P/N 6610 M/C	1396
5	45° Flare for 1/4" Line	7877
6	1/8" Pipe to #4 AN Fitting	8059






#	DESCRIPTION	P/N
7	Master Cylinder with 3/4" Piston Diameter	5834
7	Master Cylinder with 5/8" Piston Diameter	5904
8	Master Cylinder with 3/4" Piston Diameter	5891
9	Master Cylinder with 3/4" Piston Diameter	1656
10	Master Cylinder with 3/4" Piston Diameter	6610-03
10	Master Cylinder with 7/8" Piston Diameter	6610-02
10	Master Cylinder with 1" Piston Diameter	6610-01
11	Master Cylinder with 7/8" Piston Diameter	6153
11	Master Cylinder with 1" Piston Diameter	6152
12	Slave Cylinder for Hydraulic Clutch (Pull Type)	6147

WINTERS SOLID

s & Stops

		<mark>26"</mark> .775	29" .825
	Premium Heat Treated Steel!	.800 .825	.850 .875
	There Is A Difference!	.850	.900
		.875	.925
	When Ordering, Add Suffix Of Desired Diameter	.900	.950
	Bar To P/N Ex. <mark>P/N 6362-825</mark> =	.925	.975
	29" Bar, .825 Diameter	1.025	1.000
	,	1.050	1.025
e		1.075	1.050
		1.100	1.075
DESCRIPTION P/N			1.100
Solid 29" Bar Available In Various Sizes 6362 Solid 26" Bar Available In Various Sizes 6567			1.125

<u>FORGED TORSION STOPS</u>



#



TORSION BAR INFORMATION

TO USE THESE TABLES

Locate the scale that corresponds to the overall length of the torsion bar in your set-up. Find the effective bar diameter in the left column. Read across to the spring rate in the column that corresponds to the length of the arm.

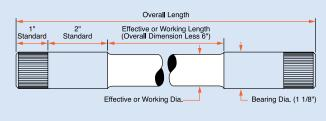
Example: 29" overall bar length, 1,000 inch diameter, 10 inch arm = 490 pounds per inch of travel

29)" Bar	S		Arm L ng Ra	•		ches : Per I	nch		
	•	10"	11"	12"	13"	14"	15"	16"	17"	18"
	.875	288	238	200	170	147	128	112	100	89
	.900	322	266	224	190	164	143	126	111	99
	.925	359	297	250	213	183	160	140	124	111
Diameter	.950	400	330	278	237	204	178	156	138	123
Ĕ	.975	444	367	308	262	226	197	173	153	137
<u>.</u>	1.000	490	406	341	290	250	218	192	170	152
	1.025	542	448	378	321	276	241	212	187	167
Ba	1.050	597	493	414	353	304	265	233	206	184
	1.075	656	542	455	388	334	291	256	227	202
	1.100	719	594	499	425	367	319	281	249	222
	1.125	786	650	546	465	401	349	307	272	243

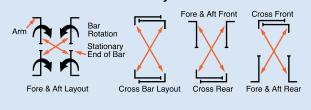
26	" Bar	S	Arm Length in Inches							
Г			Spring Rate - Pounds Per Inch							
		10"	11"	12"	13"	14"	15"	16"	17"	18"
	.875	331	274	230	196	169	147	129	115	102
	.900	370	306	257	219	189	165	145	128	114
<u>.</u>	.925	413	342	287	245	211	184	161	143	128
r Diameter	.950	460	380	319	272	235	204	180	159	142
Ĕ	.975	510	422	354	302	260	227	199	177	158
ia	1.000	565	467	392	334	288	251	221	195	174
민문	1.025	623	515	433	369	318	277	243	216	192
Ba	1.050	686	567	477	406	350	305	268	237	212
	1.075	754	623	523	446	385	335	295	261	233
	1.100	827	683	574	489	422	367	323	286	255
	1.125	904	747	628	535	461	402	353	313	279

3	0" Bar	S		Arm l ng Ra	•			nch		
	. ↓	10"	11"	12"	13"	14"	15"	16"	17"	18"
	.875	276	228	191	163	141	123	108	95	85
	.900	309	255	214	183	157	137	121	107	95
	.925	344	284	239	204	176	153	135	119	106
Por Diamotor	.950	383	316	266	227	195	170	150	133	118
	.975	425	351	295	252	217	189	166	147	131
	1.000	470	388	327	278	240	209	184	163	145
15	1.025	519	428	361	307	265	231	203	180	160
	1.050	572	472	397	338	292	254	223	198	176
	1.075	628	518	436	372	321	279	245	217	194
	1.100	689	568	478	408	351	306	269	238	213
	1.125	754	622	523	446	384	335	294	261	233

This figure will help you order Torsion Bars. On the left side of the illustration you will see the standard spline and bearing length. All bar lengths are expressed in overall length.



Care should be taken when relocating bars around the chassis that the new location will not result in the bar rotating in the opposite direction from its original location. For example, once a torsion bar has been stressed or settled by twisting in a clock-wise direction (e.g. right front installation on a longitudinal or fore & aft layout), to relocate the bar to the left front would cause it to be twisted in the opposite or counter-clockwise direction. This unwinding would not only cause the bar to have less spring action, but fractures in the turned or effective length would soon occur and the bar would ultimately break.



To determine the effective length of torsion bar arms. measure as follows:

Conventional or Mono Ball Arms Measure the center distance between the bearing and the

splined hole. **Floating or Blank Arms**

Measure the distance between the center of the splined hole and the point where the floating end of the arm contacts the axle roller.





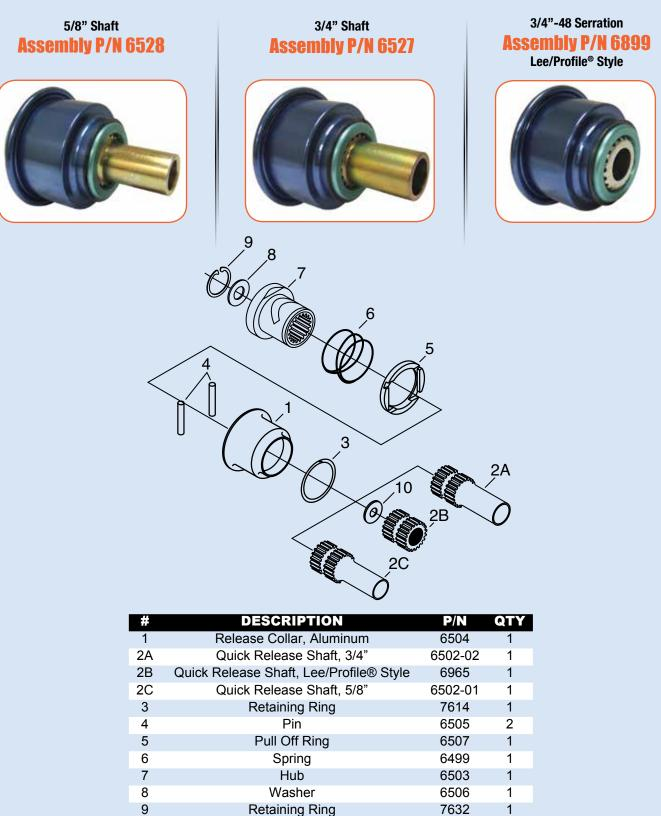


Bar Dia O N Bar Length Bar End

Arm

The "Cadillac" of Splined Quick Releases

Steering Quick Release



1

7909

Belleville Washer

10

TOOLS & LUBRICANTS



2-1/2" GN Spindle Nut Socket P/N 5319

Double Sided Socket P/N 3153M 1-3/8" 1-7/8" 1/2" Square Drive. For Side Bell Inspection Plugs & 007 Screw-On Dust Cap Thing-A-Ma-Jig P/N 2391 This 10 Spline Block Bolts to a Work Bench or **Clamps in a Vise** to Hold a Pinion **10 Spline Quick Change Gear Box Available Colors** P/N 12024B (Blue) P/N 12024BLK (Black) P/N 12024R (Red) P/N 12024W (White) **SHP Grease** /N 1158

For SDS Please Call or Visit our Website.





©2019 Winters Performance Products, Inc. See inside rear cover of catalog or visit web site for limited warranty and venue provision.

7" & XTREMELINER QUICK CHANGE GEARS



7" QUICK CHANGE GEARS


P/N 3800 SERIES (1" WIDE)

SAE 8620 Steel, Crown Cut, 7" Quick Change Gears. When ordering add prefix '38' to set number. Example: 3801 | A full sized poster version of this chart is available. Order P/N Poster-7 Remember to refill gear cavity with good quality gear lube after gear changes.

GFARING FORMILLAS

To Determine Gear RPM Change: (RPM) ÷ (Gear Ratio) × (New Ratio) = (New RPM) Example 8000 ÷ 5.58 x 5.35 = 7670





To Determine Final Drive:

(# Teeth Top Gear) ÷ (# Teeth Bottom Gear) x R&P Ratio = Final Drive

NUMERICA	L RATIO LISTED)				P Ratio Teeth)		&P Ratio Teeth)		&P Ratio Teeth)
GEAR SET #	LOW SPUR RATIO	HIGH SPUR RATIO	D # OF TEETH	LOW	HIGH	LOW	HIGH	LOW	HIGH
01	1.00	1.00	25/25	3.78	3.78	4.57	4.57	5.13	5.13
02	.96	1.05	23/22	3.63	3.97	4.39	4.80	4.92	5.39
03	.92	1.08	26/24	3.48	4.08	4.20	4.94	4.72	5.54
04	.90	1.11	21/19	3.40	4.20	4.11	5.07	4.62	5.69
05	.88	1.14	24/21	3.33	4.31	4.02	5.21	4.51	5.85
06	.85	1.17	27/23	3.21	4.42	3.88	5.35	4.36	6.00
07	.83	1.20	30/25	3.14	4.54	3.79	5.48	4.26	6.16
08	.82	1.22	22/18	3.10	4.61	3.75	5.58	4.21	6.26
09	.80	1.25	25/20	3.02	4.73	3.66	5.71	4.10	6.41
10	.79	1.27	28/22	2.99	4.80	3.61	5.80	4.05	6.52
11	.77	1.29	31/24	2.91	4.88	3.52	5.90	3.95	6.62
12	.74	1.35	23/17	2.80	5.10	3.38	6.17	3.80	6.93
13	.73	1.37	26/19	2.76	5.18	3.34	6.26	3.74	7.03
14	.72	1.38	29/21	2.72	5.22	3.29	6.31	3.69	7.08
14A	.71	1.40	21/15	2.70	5.29	3.26	6.40	3.66	7.18
14B	.70	1.42	27/19	2.66	5.37	3.22	6.49	3.61	7.29
14C	.69	1.44	23/16	2.62	5.44	3.18	6.57	3.57	7.37
14D	.68	1.47	22/15	2.57	5.54	3.12	6.70	3.50	7.52
15	.67	1.50	30/20	2.53	5.67	3.06	6.86	3.44	7.70
15B	.64	1.57	36/23	2.42	5.92	2.92	7.15	3.28	8.03
15A	.63	1.58	30/19	2.39	5.97	2.89	7.22	3.25	8.10
15C	.62	1.61	37/23	2.35	6.08	2.84	7.35	3.19	8.25
15D	.59	1.68	37/22	2.25	6.36	2.72	7.69	3.05	8.63


XTREMELINER QUICK CHANGE GEARS

P/N 30800 SERIES (1-3/8" WIDE)

SAE 8620 Steel, Crown Cut, Xtremeliner Quick Change Gears. When ordering add prefix '308' to set number. Example: 30801 A full sized poster version of this chart is available. Order P/N Poster-X

Remember to refill gear cavity with good quality gear lube after gear changes.

(NUMERICAL RATIO LISTED) 2.00 R&P Ratio 3.08 R&P Ratio (17-34 Teeth) (12-37 Teeth)										
GEAR SET #	LOW SPUR RATIO	HIGH SPUR RATIO	# OF TEETH	LOW	HIGH	LOW	HIGH			
01	1.00	1.00	21/21	2.00	2.00	3.08	3.08			
15	0.95	1.05	19/20	1.90	2.10	2.93	3.23			
25	0.90	1.10	20/22	1.82	2.20	2.77	3.39			
17A	0.85	1.16	24/28	1.71	2.33	2.62	3.57			
03	0.80	1.24	25/31	1.61	2.48	2.46	3.82			
16	0.75	1.33	18/24	1.50	2.67	2.31	4.11			
14	0.71	1.39	23/32	1.44	2.78	2.19	4.28			
36	0.68	1.47	17/25	1.36	2.94	2.09	4.53			
21	0.65	1.52	19/29	1.31	3.05	2.00	4.68			
28	0.63	1.57	19/30	1.27	3.16	1.94	4.83			
31	0.60	1.66	21/35	1.20	3.33	1.84	5.11			





P/N 4400 SERIES (1" WIDE) P/N 4500 SERIES (1-3/8" WIDE)

SAE 8620 Steel, Crown Cut, 6 Spline Quick Change Gears. When ordering 1" Wide Gears add prefix '44' to set number. When ordering 1-3/8" Wide Gears add prefix '45' to set number. Example: 4401 or 4501

> A full sized poster version of this chart is available. Order P/N Poster-6 Remember to refill gear cavity with good quality gear lube after gear changes.









(NUMERICAL	RATIO LISTED)			3.78 R8 (9-34 1			P Ratio Teeth)		&P Ratio Teeth)
•	•	HIGH SPUR RATIO	# OF TEETH		HIGH	LOW	HIGH	LOW	HIGH
01	1.000	1.000	24/24	3.78	3.78	4.11	4.11	4.33	4.33
02	.958	1.043	23/24	3.62	3.94	3.94	4.29	4.15	4.52
03	.920	1.087	23/25	3.48	4.11	3.78	4.47	3.98	4.71
03B	.895	1.118	17/19	3.38	4.22	3.68	4.59	3.87	4.84
03A	.880	1.136	22/25	3.33	4.30	3.62	4.67	3.81	4.92
04	.846	1.182	22/26	3.20	4.47	3.48	4.86	3.66	5.12
05	.808	1.238	21/26	3.05	4.68	3.32	5.09	3.50	5.36
05A	.792	1.263	19/24	2.99	4.77	3.25	5.19	3.43	5.47
06	.778	1.286	21/27	2.94	4.86	3.20	5.28	3.37	5.57
24	.767	1.304	23/30	2.90	4.93	3.15	5.36	3.32	5.65
25	.750	1.333	18/24	2.84	5.04	3.08	5.48	3.25	5.77
07	.741	1.350	20/27	2.80	5.10	3.04	5.55	3.21	5.85
23	.727	1.375	16/22	2.75	5.20	2.99	5.65	3.15	5.95
08	.714	1.400	20/28	2.70	5.29	2.94	5.75	3.09	6.06
22	.704	1.421	19/27	2.66	5.37	2.89	5.84	3.05	6.15
09	.696	1.438	16/23	2.63	5.43	2.86	5.91	3.01	6.22
10	.682	1.467	15/22	2.58	5.54	2.80	6.03	2.95	6.35
11	.667	1.500	18/27	2.52	5.67	2.74	6.17	2.89	6.50
12	.655	1.526	19/29	2.48	5.77	2.69	6.27	2.84	6.61
13	.652	1.533	15/23	2.47	5.80	2.68	6.30	2.82	6.64
14	.636	1.571	14/22	2.41	5.94	2.62	6.46	2.76	6.80
15	.625	1.600	15/24	2.36	6.05	2.57	6.58	2.71	6.93
16	.615	1.625	16/26	2.33	6.14	2.53	6.68	2.66	7.04
17	.600	1.667	18/30	2.27	6.30	2.47	6.85	2.60	7.22
18	.591	1.692	13/22	2.23	6.40	2.43	6.96	2.56	7.33
18A	.571	1.750	16/28	2.16	6.62	2.35	7.19	2.47	7.58
19	.560	1.786	14/25	2.12	6.75	2.30	7.34	2.42	7.73
20	.556	1.800	15/27	2.10	6.80	2.28	7.40	2.41	7.79
27	.542	1.846	13/24	2.05	6.98	2.23	7.59	2.35	7.99
21	.531	1.882	17/32	2.01	7.12	2.18	7.74	2.30	8.15
28	.528	1.895	19/36	2.00	7.16	2.17	7.79	2.29	8.20
29	.522	1.917	12/23	1.97	7.25	2.14	7.88	2.26	8.30
26	.517	1.933	15/29	1.96	7.31	2.13	7.95	2.24	8.37
30	.500	2.000	20/40	1.89	7.56	2.06	8.22	2.17	8.66
31	.488	2.050	20/41	1.84	7.75	2.00	8.43	2.11	8.88
32	.475	2.105	19/40	1.80	7.95	1.95	8.65	2.06	9.12



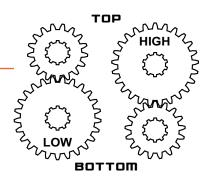
GEARING FORMULAS

To Determine Gear RPM Change: (RPM) ÷(Gear Ratio) × (New Ratio) = (New RPM) Example 8000 ÷ 6.59 x 6.35 = 7708

To Determine Final Drive:

(# Teeth Top Gear) ÷ (# Teeth Bottom Gear) x R&P Ratio = Final Drive





Ratio x MPH Tire DIA x 336 = RPM

or
Ratio = <u>RPM x Tire DIA</u>

MPH x 336

(NUMERICA	L RATIO LISTED)				P Ratio Teeth)		&P Ratio Teeth)		P Ratio Teeth)
GEAR SET #	LOW SPUR RATIO HI	GH SPUR RATIO	D # OF TEETH	LOW	HIGH	LOW	HIGH	LOW	HIGH
01	1.000	1.000	24/24	4.88	4.88	5.13	5.13	5.38	5.38
02	.958	1.043	23/24	4.68	5.09	4.92	5.35	5.16	5.61
03	.920	1.087	23/25	4.49	5.30	4.72	5.58	4.95	5.85
03B	.895	1.118	17/19	4.37	5.45	4.59	5.73	4.81	6.01
03A	.880	1.136	22/25	4.29	5.55	4.51	5.83	4.73	6.11
04	.846	1.182	22/26	4.13	5.77	4.34	6.06	4.55	6.36
05	.808.	1.238	21/26	3.94	6.04	4.14	6.35	4.35	6.66
05A	.792	1.263	19/24	3.86	6.16	4.06	6.48	4.26	6.80
06	.778	1.286	21/27	3.80	6.27	3.99	6.60	4.18	6.92
24	.767	1.304	23/30	3.74	6.37	3.93	6.69	4.12	7.02
25	.750	1.333	18/24	3.66	6.51	3.85	6.84	4.04	7.17
07	.741	1.350	20/27	3.61	6.59	3.80	6.93	3.99	7.26
23	.727	1.375	16/22	3.55	6.71	3.73	7.05	3.91	7.40
08	.714	1.400	20/28	3.49	6.83	3.66	7.18	3.84	7.53
22	.704	1.421	19/27	3.43	6.93	3.61	7.29	3.79	7.65
09	.696	1.438	16/23	3.39	7.02	3.57	7.37	3.74	7.73
10	.682	1.467	15/22	3.33	7.16	3.50	7.52	3.67	7.89
11	.667	1.500	18/27	3.25	7.32	3.42	7.70	3.59	8.07
12	.655	1.526	19/29	3.20	7.45	3.36	7.83	3.52	8.21
13	.652	1.533	15/23	3.18	7.48	3.35	7.87	3.51	8.25
14	.636	1.571	14/22	3.11	7.67	3.26	8.06	3.42	8.45
15	.625	1.600	15/24	3.05	7.81	3.21	8.21	3.36	8.61
16	.615	1.625	16/26	3.00	7.93	3.16	8.34	3.31	8.74
17	.600	1.667	18/30	2.93	8.13	3.08	8.55	3.23	8.97
18	.591	1.692	13/22	2.88	8.26	3.03	8.68	3.18	9.10
18A	.571	1.750	16/28	2.79	8.54	2.93	8.98	3.07	9.42
19	.560	1.786	14/25	2.73	8.71	2.87	9.16	3.01	9.61
20	.556	1.800	15/27	2.71	8.78	2.85	9.23	2.99	9.68
27	.542	1.846	13/24	2.64	9.01	2.78	9.47	2.91	9.93
21	.531	1.882	17/32	2.59	9.19	2.73	9.66	2.86	10.13
28	.528	1.895	19/36	2.58	9.25	2.71	9.72	2.84	10.19
29	.522	1.917	12/23	2.55	9.35	2.68	9.83	2.81	10.31
26	.517	1.933	15/29	2.52	9.43	2.65	9.92	2.78	10.40
30	.500	2.000	20/40	2.44	9.76	2.57	10.26	2.69	10.76
31	.488	2.050	20/41	2.38	10.00	2.50	10.52	2.62	11.03
32	.475	2.105	19/40	2.32	10.27	2.44	10.80	2.56	11.33

P/N 8500 SERIES (1-3/8" WIDE) P/N Poster-10

REM B2180CG Option Option N 12024B (Blue) P/N 12024B (Blue) P/N 12024B (Blue) P/N 12024B (Black) P/N 12024B (Black) P/N 12024B (Black) P/N 12024W (White)

Change Gears

				4 4 2 8 8		4 67 8 9	DDOM	4 96 89	P Ratio
(NUMERICA)	L RATIO LISTED)			4.12 Ro (8-33 1		4.57 Ke (7-32			Teeth)
•	,	HIGH SPUR RATIO	# OF TEETH	LOW	HIGH	LOW	HIGH	LOW	HIGH
01	1.000	1.000	21/21	4.12	4.12	4.57	4.57	4.86	4.86
02	.964	1.037	27/28	3.97	4.27	4.41	4.74	4.69	5.04
05	.960	1.042	24/25	3.96	4.29	4.39	4.76	4.67	5.06
15A	.955	1.048	21/22	3.93	4.32	4.36	4.79	4.64	5.09
15	.950	1.053	19/20	3.91	4.34	4.34	4.81	4.62	5.11
26	.931	1.074	27/29	3.84	4.43	4.26	4.91	4.53	5.22
06	.920	1.087	23/25	3.79	4.48	4.20	4.97	4.47	5.28
25	.909	1.100	20/22	3.75	4.53	4.16	5.03	4.42	5.34
12	.897	1.115	26/29	3.69	4.60	4.10	5.10	4.36	5.42
07	.885	1.130	23/26	3.65	4.66	4.04	5.17	4.30	5.49
07A	.875	1.143	21/24	3.61	4.71	4.00	5.22	4.25	5.55
17	.867	1.154	26/30	3.57	4.75	3.96	5.27	4.21	5.60
17A	.857	1.167	24/28	3.53	4.81	3.92	5.33	4.17	5.67
08A	.852	1.174	23/27	3.51	4.84	3.89	5.37	4.14	5.70
08	.846	1.182	22/26	3.49	4.87	3.87	5.40	4.11	5.74
19	.840	1.190	21/25	3.46	4.91	3.84	5.44	4.08	5.78
09A	.833	1.200	25/30	3.43	4.94	3.81	5.48	4.05	5.83
09	.826	1.211	19/23	3.40	4.99	3.78	5.53	4.02	5.88
11	.815	1.227	22/27	3.36	5.06	3.72	5.61	3.96	5.96
03	.806	1.240	25/31	3.32	5.11	3.69	5.67	3.92	6.02
13	.800	1.250	20/25	3.30	5.15	3.66	5.71	3.89	6.07
18	.793	1.261	23/29	3.27	5.20	3.62	5.76	3.85	6.12
18A	.786	1.273	22/28	3.24	5.24	3.59	5.82	3.82	6.18
04A	.783	1.278	18/23	3.22	5.26	3.58	5.84	3.80	6.21
20A	.778	1.286	21/27	3.20	5.30	3.55	5.88	3.78	6.25
04	.774	1.292	24/31	3.19	5.32	3.54	5.90	3.76	6.27
20	.769	1.300	20/26	3.17	5.36	3.52	5.94	3.74	6.31
22	.760	1.316	19/25	3.13	5.42	3.47	6.01	3.69	6.39
16	.750	1.333	18/24	3.09	5.49	3.43	6.09	3.65	6.48
10	.739	1.353	17/23	3.05	5.57	3.38	6.18	3.59	6.57
10A	.733	1.364	22/30	3.02	5.62	3.35	6.23	3.56	6.62
34A	.727	1.375	16/22	3.00	5.67	3.32	6.28	3.54	6.68
34	.724	1.381	21/29	2.97	5.69	3.31	6.31	3.52	6.71
14	.719	1.391	23/32	2.96	5.73	3.29	6.36	3.49	6.76

GEARING FORMULAS

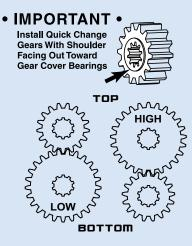
To Determine Gear RPM Change: (RPM) ÷ (Gear Ratio) × (New Ratio) = (New RPM) Example 8000 ÷ 6.59 x 6.40 = 7769

To Determine Final Drive:

(# Teeth Top Gear) ÷ (# Teeth Bottom Gear) x R&P Ratio = Final Drive

<u>Ratio x MPH</u> Tire DIA *or*

Ratio = $\frac{\text{RPM x Tire DIA}}{\text{MPH x 336}}$



AND THE R.	

	RATIO LISTED)				P Ratio Teeth)		&P Ratio Teeth)		&P Ratio Teeth)
•	•	HIGH SPUR RATIO	# OF TEETH		HIGH	LOW	HIGH	LOW	HIGH
14A	.714	1.400	# OF TEETIN 20/28	2.94	5.77	3.26	6.40	3.47	6.80
35	.708	1.400	17/24	2.94	5.82	3.20	6.45	3.47	6.86
32	.704	1.412	19/27	2.92	5.86	3.24	6.49	3.44	6.90
32A	.697	1.435	23/33	2.90	5.91	3.19	6.56	3.39	6.97
24	.690	1.450	20/29	2.84	5.97	3.15	6.63	3.35	7.04
36	.680	1.471	17/25	2.80	6.06	3.15	6.72	3.35	7.14
37	.677	1.476	21/31	2.80	6.08	3.10	6.75	3.29	7.14
23	.667	1.500	22/33	2.79	6.18	3.05	6.86	3.29	7.29
23									
	.655	1.526	19/29	2.70	6.29	2.99	6.98	3.18	7.41
21A	.652	1.533	15/23	2.69	6.32	2.98	7.01	3.17	7.45
27	.647	1.545	22/34	2.67	6.37	2.96	7.06	3.15	7.51
43	.640	1.563	16/25	2.64	6.44	2.93	7.14	3.11	7.59
28	.633	1.579	19/30	2.61	6.51	2.89	7.22	3.08	7.67
28A	.630	1.588	17/27	2.59	6.54	2.88	7.26	3.06	7.71
29	.625	1.600	15/24	2.58	6.59	2.86	7.31	3.04	7.77
39	.621	1.611	18/29	2.56	6.64	2.84	7.36	3.02	7.83
30	.615	1.625	16/26	2.54	6.70	2.81	7.43	2.99	7.89
40	.613	1.632	19/31	2.53	6.72	2.80	7.46	2.98	7.93
41	.607	1.647	17/28	2.50	6.81	2.76	7.53	2.95	8.00
31	.600	1.667	21/35	2.47	6.87	2.74	7.62	2.92	8.10
33A	.593	1.688	16/27	2.44	6.95	2.71	7.71	2.88	8.20
33	.588	1.700	20/34	2.42	7.00	2.69	7.77	2.86	8.26
31A	.583	1.714	21/36	2.40	7.06	2.67	7.83	2.84	8.33
30A	.577	1.733	15/26	2.38	7.14	2.64	7.92	2.80	8.42
50	.571	1.750	20/35	2.35	7.21	2.61	8.00	2.78	8.50
51	.567	1.765	17/30	2.34	7.27	2.59	8.07	2.75	8.57
52	.563	1.778	18/32	2.32	7.32	2.57	8.12	2.73	8.64
53	.559	1.789	19/34	2.30	7.37	2.55	8.18	2.72	8.69
54	.556	1.800	15/27	2.29	7.42	2.54	8.23	2.70	8.74
55	.552	1.813	16/29	2.27	7.47	2.52	8.28	2.68	8.80
56	.548	1.824	17/31	2.26	7.51	2.51	8.33	2.67	8.86
57	.533	1.875	16/30	2.20	7.73	2.44	8.57	2.59	9.11
58	.531	1.882	17/32	2.19	7.76	2.43	8.60	2.58	9.14

NOTE: Gear Set Numbers 50-58 Are For Limited Horsepower Applications Only

Winters offers a wide array of optional Ring & Pinion Ratios to help you customize your rear end. Ratios marked with a star '*' are available for your rear end. 4.86 Ratio Ring & Pinion Standard in 10" Full Size Rears. 3.78 Ratio Ring & Pinion Standard in V8, 8-3/8" / Mini and 7" Rears.

Ring & Pinion Ratios

		-Sprint Center (10")	-Heavy Duty (10")	⁻ Enduro (10")	Front Quick Change (10")	-Non-Quick Change (10")	-Xtremeliner (10")	-V8/ Mini Quick Change (8 3/8")	-8" Quick Change	-7» Ouick Change
OPTION	DESCRIPTION									
8111 8111R	4.12 Ratio	Ť.	Ť	1		1				
8111-8S	4.12 Ratio, Reverse Rotation 4.11 Ratio		T	T	T	T				
81200	2.00 Ratio									
81308	3.08 Ratio						1			
81378-7	3.78 Ratio						_			
81378	3.78 Ratio							+		- T
81378R	3.78 Ratio. Reverse Rotation							Ĵ.		
81428	4.28 Ratio					+		Ť		
81442	4.42 Ratio					-				
81457	4.57 Ratio	*	*	*		Ŧ				
81457-7	4.57 Ratio	- Î	Î	Î		Ĩ				
81462	4.62 Ratio					*				
81471	4.71 Ratio					*				
81486	4.86 Ratio, HD Flanged "Spread" Bearing 4.86 Ratio, Reverse Rotation	*	*	*		*				
81486R	4.86 Ratio, Reverse Rotation	*	*	*	*	*				
81487	4.87 Ratio	*	*	*		*				
81500	5.00 Ratio					*				
81513	5.13 Ratio									*
81514	5.14 Ratio					*				
81528	5.28 Ratio					*				
81533	5.33 Ratio					*				
81542	5.42 Ratio					*				
81550	5.50 Ratio					*				
81566	5.66 Ratio					*				
81583	5.83 Ratio					*				
81600	6.00 Ratio					*				
81617 81633	6.17 Ratio 6.33 Ratio					T				
81633	4.33 Ratio									
8164	6.50 Ratio							T		
8165	4.88 Ratio									
8166	5.13 Ratio							1		
81667	6.67 Ratio							- Î		
8167	5.38 Ratio					•		+		
8169	4.11 Ratio							÷		
0100								T	ور الم	

<u>REM® PROCESS</u>

Option 8218-RP

Winters offers an in-house REM® Process, REM® Chemicals, Inc. are innovators of the Isotropic Superfinish (ISF) Process. The ISF Process is a physicochemical process, using high density, non-abrasive ceramic media and conventional vibratory finishing equipment. The ISF Process removes the surface asperities inherent in machining processes. By safely removing these microscopic peaks, the ISF Process leaves a highly uniform surface, which reduces friction and allows for increased lubrication capability. While the dimensional integrity remains intact, the result is an improved component that will operated at lower temperatures, have increased durability, quieter operation and increased time between maintenance.

CRYOGENIC PROCESSING

Cryogenic Processing is the process through which the material being treated is slowly lowered to -320°F, held for an extended period (20-40 hours), then slowly brought back to room temperature. This process is done in a computer controlled, vacuum insulated Cryoprocessor. The benefits of cryogenics are- Increased abrasive wear resistance (dimensional stability and durability), Homogenization of hardness over the entire structure, Transformation of retained austenite into martensite, Decreased residual stresses, Increased resistance to fatigue failure and chipping and Optimal microstructure alignment to increase strength.

Reduce Rotating & Unsprung Weight! EDM Ring Gear Option 8202-XXX






REAR END ASSEMBLY OPTIONS

Winters offers a wide array of options to help you customize your rear end. Options marked with a star ' \star ' are available for your rear end.

OPTION	DESCRIPTION	Ľ
8104	Pinion Posi-Lock Assembly	-
8104S	Pinion Posi-Lock Assembly, Steel Nut	E
8106	Heat Treated Lower Shaft	3
8110	Oil Pump, Standard Shaft	Б
8110-FQC	Oil Pump, Front Quick Change	
8111	4.12 Ring & Pinion	E
8111-8	4.11 Ring & Pinion	3
8111-8S	4.11 Ring & Pinion, Short	E
8115	31 Spline Aluminum Spool	3
8115-28	28 Spline Aluminum Spool	
8117	Magnesium Side Bell	3
8121P	31 Spline Winters Track, Preloaded	B
8121W	31 Spline Winters Track	3
8121W-200	Winters Track, 2.00 Ratio	
8126	Titanium Thrubolts	,
8126-NQC	Titanium Thrubolts, Non-Quick Change	
8130	Ultralight Aluminum Spool	7
8131	Turned Down Side Tubes	
1/2 8131	Turned Down Side Tubes, One Side Only	7
8132	Aluminum 8 Bolt Tubes (Spindles Not Included)	
1/2 8132	Aluminum 8-Bolt Tubes, One Side Only (Spindles Not Included)	
8133	Sprint Center	
8133-8S	Sprint Center, Short, 2nd Generation	
8133-8S-6	Sprint Center, Short, 2nd Generation, 6 Bolt	
8133-10-6	Sprint Center, 6 Bolt	_
8136P	Lightweight 4 Rib Bells with Inspection Plug	
8137	Heavy Duty Gear Cover	
8138	Aluminum Tubes with Steel Spindles	
1/2 8138	Aluminum Tubes with Steel Spindles, One Side Only	
8139	8 Bolt Spindles, Wide 5	
8139HT	Heat Treated 8 Bolt Spindles, Wide 5	_
8140	1 Piece Aluminum Tubes	E
1/2 8140	1 Piece Aluminum Tubes, One Side Only	_2
8140EL	1 Piece Aluminum Tubes, Ex Long (35" + Longer)	P
1/2 8140EL	1 Piece Aluminum Tubes, Ex Long (35" + Longer), One Side Only	2
8140-1TON 8141	Wide 5 Aluminum Tubes, 1 Ton Front Open Tube Special Bearing	P
8143	Roller Bearing on Pinion Nose	2
8154	Closed Drive	
8155P	Heavy Duty 8 Rib Bells with Inspection Plug	2
8155PHD	Heavy Duty Permanent Mold 8 Rib Bells with Inspection Plug	9
8155PM	Lightweight 8 Rib Bells with Inspection Plug	2
8155PMHD	HD Permanent Mold 8 Rib Bells with Inspection Plug, Contoured	9
8168	Big Bearing Gear Cover, Sprint Center	e d
8171	Billet Aluminum Differential, Locker	•
8171HSG	Billet Aluminum Differential, Locker, Housing Only	é
8171L	Lightweight Billet Aluminum Differential, Locker	5
8171LHSG	Lightweight Billet Aluminum Differential, Locker, Housing Only	E
8171M-28	Billet Aluminum Differential, Locker, Mini, 28 Spline	-
8171M-31	Billet Aluminum Differential, Locker, Mini, 20 Opinio	
8180	Urethane Differential	٦
8181L05D	0.5° Camber, Left (Down)	Þ



Winters offers a wide array of options to help you customize your rear end. Options marked with a star ' \star ' are available for your rear end.

Assembly Options

		Sp	He	E	Fro	No	Xtr	V8	۳7
OPTION	DESCRIPTION								
8181L05U	0.5° Camber, Left (Up)	*	*	*	*	*		*	
8181L10D	1° Camber, Left (Down)	*	*	*	*	*		*	*
8181L10U	1° Camber, Left (Up)	*	*	*	*	*		*	*
8181L15D	1.5° Camber, Left (Down)	*	*	*	*	*		*	
8181L15U	1.5° Camber, Left (Up)	*	*	*	*	*		*	
8181L18D	1.8° Camber, Left (Down)	*	*	*	*	*		*	
8181L18U	1.8° Camber, Left (Up)	*	*	*	*	*		+	
8181L20D	2° Camber, Left (Down)	1	Ŧ	Ť	+	Ŧ		1	
8181L20U	2° Camber, Left (Up)	+	+	+	+	+		Ŧ	
8181R05D	0.5° Camber, Right (Down)	1 to the second	÷	÷	÷	÷		÷	
8181R05U	0.5° Camber, Right (Up)	*	*	*	*	*		Ŧ	
8181R10D	1° Camber, Right (Down)	1	Ŧ	÷	÷	÷		1	
8181R10U	1° Camber, Right (Up)	*	*	*	*	*		Ŧ	
8181R15D	1.5° Camber, Right (Down)		-	÷	÷	+		Ĵ.	
8181R15U	1.5° Camber, Right (Up)	+	+	+	+	+		1	
8181R18D	1.8° Camber, Right (Down)	F	1	1	-	1		Ĵ.	
8181R18U	1.8° Camber, Right (Up)	Ŧ	Ŧ	Ŧ	Ŧ	Ŧ		1	
8181R20D	2° Camber, Right (Down)		*	+	÷.	+		1 in	
8181R20U	2° Camber, Right (Up)	*	*	*	*	*		+	
8181R25D	2.5° Camber, Right (Down)	1	*	*	*			÷	
8181R25U	2.5° Camber, Right (Up)	*	*	*	*	*		+	
8182B	Aluminum Drive Yoke with Stainless Steel Sleeve	*	*	*		*		1	*
8182B-32	32 Spline Aluminum Drive Yoke with Stainless Steel Sleeve	*	*	*					
8183	Aluminum Triple Track Differential		1	1	+	+			
8183M	Aluminum Triple Track Differential, Mini	-						*	
8184	Gundrilled Lower Shaft	*	*	*					
8185	Standard Lightweight Aluminum Gear Cover, Tumbled	*							
8186P	Heavy Duty Permanent Mold 6 Rib Bell with Inspection Plug	1	*	*	*	*			
8190	Thin Flanged 8 Bolt Tubes (Spindles Not Included)	*	*	*	*	*		*	*
1/2 8190	Thin Flanged 8 Bolt Tubes, One Side Only (Spindles Not Included)		Ŧ	Ŧ	+	÷		1	Î
8190A	Thin Flanged 8 Bolt Aluminum Tubes (Spindles Not Included)	*	*	*	*	*		Ŧ	Ŧ
1/2 8190A	Thin Flanged 8 Bolt Alum Tubes, One Side Only (Spindles Not Included)	1	+	÷	*	÷		÷	÷
8191	Flanged Bearing, Pinion	*	*	*	*	*			
8194M-28	Wedgelock, 28 Spline							*	*
8194M-31	Wedgelock, 31 Spline							*	*
8195-28	28 Spline Aluminum Spool, 4.11 Ring & Pinion							*	
8195-31	31 Spline Aluminum Spool, 4.11 Ring & Pinion							*	
8197	Ball Bearing Support, Open Drive					*			
8198	Ball Bearing Support, Closed Drive					*			
8199	Viton Seal, Seal Plate	*	*	*	*			*	*
8201	Aluminum Tube Seal	*	*	*	*	*	*	*	*
8201S	Steel Tube Seal	*	*	*	*	*		*	
8202-XXX	EDM Ring Gear, Specify Ratio					*			
8202-V8	EDM Ring Gear 8" 4.11 R&P In Full Size 10" Housing								
8207-A	Polished Aluminum Tubes	*	*	*	*	*		*	
8208	Thermal Dispersant Coating, Complete Rear	*	*	*	*	*	*	*	*
8208-02	Thermal Dispersant Coating, Center Section	*	*	*	*	*		*	
8208-B	Thermal Dispersant Coating, Bell	*	*	*	*	*		*	
8208-C	Thermal Dispersant Coating, Cover	*	*	*	*			*	
8210	Steel High Nuts, Gear Cover	*						*	
8210-AC	Acorn Nuts, Gear Cover	*						*	
8210-C	Steel High Nuts, Chrome, Gear Cover	*						*	
8210-FL	Flanged Nuts, Gear Cover	*						*	
8210S	Short High Nuts, Gear Cover	*						*	\star
8213	2-1/2" Wide 5 Aluminum Tubes	*	*	*	*	*		*	*
1/2 8213	2-1/2" Wide 5 Aluminum Tubes, One Side Only	*	*	*	*	*		*	*
8214-58	Locker Springs, 58 lbs	*	*	*	*	*		*	*
8214-68	Locker Springs, 68 lbs	*	*	*	\star	*		*	$\mathbf{\star}$

Mini Quick Change (8 3/8")

Nuick Change

meliner (10")

t Quick Change (10' Quick Change (10'')

int Center (10")

vy Duty (10")

uro (10")



Winters offers a wide array of options to help you customize your rear end. Options marked with a star ' \star ' are available for your rear end.

OPTION	DESCRIPTION
8214-90	Locker Springs, 90 lbs
8216	Magnesium Center
8216M	Heavy Duty Center, Mini
8217	Heavy Duty Cover Gasket
8218-A	REM [®] Finish, Axle
8218-BRG	REM [®] Finish, Bearing (# is per Bearing)
8218-DG	REM [®] Finish, Differential Gears
8218-LIA	REM [®] Finish, Locker Internal Assembly
8218-MBB	MicroBlue® Bearing
8218-QCG	REM [®] Finish, Quick Change Gears
8218-RP	REM [®] Finish, Ring & Pinion
8223	42 Spline Aluminum Tubes, Steel Spindles
1/2 8223	42 Spline Aluminum Tubes, Steel Spindles, One Side Only
8225	Internal Bearing Retainer, Gear Cover
8227	Yoke, 1310 Series
8228	Axles, Gundrilled (Use with 8270 Options)
8231-01	Track Star
8232	Front Quick Change
8233	Yoke, Strap Design
8234	Side Bell Stud Kit, Titanium, 8-3/8" & 7"
8235	Gear Cover with Coolant Pump
8236	Short Wide 5 Tubes
1/2 8236	Short Wide 5 Tubes, One Side Only
8237	Tube & Bell Lock Nut Assembly, 4 & 6 Rib
1/2 8237	
8237-8	Tube & Bell Lock Nut Assembly, One Side Only Tube & Bell Lock Nut Assembly, 8 Rib
8238	
	Splined Tubes Aluminum 2-7/8" Wide 5 Tubes
8239 8240	
8240	Rotor Option, .810 x 12-1/8", P/N 2394 Rotor Option, .810 x 11-3/4", P/N 2394GM
8241L	Rotor Option, .810 x 11-3/4", Lightweight, P/N 2394GM Rotor Option, 1.25 x 11-3/4", P/N 6608GM
8243	
8243L	Rotor Option, 1.25 x 11-3/4", Drilled, P/N 6608GM
8244S-CT	Low Drag Bearings, Differential, Steel
8244S-P	Low Drag Bearings, Pinion, Steel
8249	Thrubolts, 6" (Specify Pattern/Qty.)
8249L	Thrubolts, 6-1/2" (Specify Pattern/Qty.)
8252	Sprint Gear Cover, Big Bearing with Retainers
8252B	Billet Sprint Gear Cover, Big Bearing with Retainers
8253	6 Rib Bell with Inspection Plug (For Pump Use)
8254-TIM	Bearing, Timken [®] , Pinion Cup & Cones
8263	Steel 2-7/8" Wide 5 Tubes
8263-55	Steel 2-7/8" GN 5 on 5 Tubes
8264	Aluminum Sprint Gear Cover Pump
8268	Solid Seal Plate
8270	Adds Hubs, Rotors & Axles, 2-1/2" GN, 5 x 5
8270-4750	Adds Hubs, Rotors & Axles, 2-1/2" GN, 5 x 4-3/4"
8275	Yoke, 1350 Series
8298	Low Drag Carrier Seals
8299	Gundrilled Pinion Shaft
9117	2-7/8" Tubes with Spacers
9119	2-7/8" Tetrad Tubes
9119-1TON	Aluminum Tetrad Tubes, Wide 5 Spindles, 1 Ton
9120	5 on 5 Hub, Platinum Series Upgrade
9122	Low Friction Seal (P/N 7201LF), 5 on 5 & 5 on 4-3/4" Hubs
9125	One Piece Aluminum Tubes, 1 Ton

**************************************			Front Quick Change (10")		-Xtremeliner (10")	++	*************************************	
*	*	*	*	*		*	×	
						*		
*	*	*	*	*	*	*	*	
*	*	+	+	*	*	*	*	
÷.	÷.	*****	*****	÷.		*****	÷.	
¥	¥	*	Ť		*	÷	Ť	
*	*	*	*		*			
ł	*	*	*	*		*	*	
Î					*	Î		
×	¥	*	*	*	*			
	*							
						*		
*	*	*	*	*				
×	÷.	*	*		*	*	*	
*	*	*	*	*	*	*	*	
*	*	*	*	*		*		
Î	1							
*	*	1	1	*		*	*	
Ť	Ì	Ì	1	Ì		Î		
×	*	*		*				
*	*	*		*				
*	*		*					
¥	*	*	*	*	*	¥		
×	*	*						
*	*	*	*	*	*	*		
+	1	1	Ţ	Ţ	Ţ	Ţ		
******	******	** *****	****	*	*	1		
*	*	*	*	*****	****	*		
*	*	*	*	*	*	* * *		
X	*	t	1	*	*	Ì		
	T	T	T	T	T	T	T	

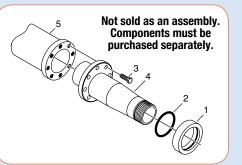


<u>8 BOLT SPINDLE AND TUBE ACCESSORIES</u>

AVAILABLE CAMBER

Specify "Up" or "Down" (See Definition of Camber diagram below)

Wide 5	2" GN	<u>2-1/2" GN</u>
0.5°	0.5° 1.0°	1.5°
1.0°	1.5° 2.0°	
1.5°	2.5°	



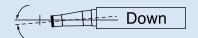
#	DESCRIPTION	APPLICATION	P/N
1	Seal Sleeve	Wide 5	6993
1	Seal Sleeve	2" GN	1440
1	Seal Sleeve	2-1/2" GN	1441
2	O'Ring	Wide 5 & 2" GN	7464
2	O'Ring	2-1/2" GN	7446
3	Spindle Bolts	Steel Tube Thick Flange	7873
3	Spindle Bolts	Aluminum Tube Thick Flange	7774
3	Spindle Bolts	Steel Tube Thin Flange	7970
3	Spindle Bolts	Aluminum Tube Thin Flange	7970A
4*	See pg. 56 for 8 Bolt Tubes	-	
5*	See pg. 57 for 8 Bolt Spindles		

*Wide 5 Thin Flange Shown

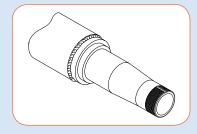
DEFINITION OF CAMBER

Because of the varying definitions of camber, Winters uses the designations up & down. "Up" refers to the threaded end of the spindle pointing up towards the sky. "Down" refers to the threaded end of the spindle pointing down toward the ground.





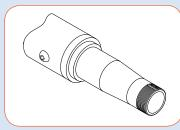
Steel Tube and Spindle Assembly



Winters fabricated steel side tube and cambered spindles are available for the following applications: Wide 5 (14), 2" GN (15), 2-1/2" GN (16), Baby Grand (18), and Super Speedway (19). Third and forth digit of part number indicates degree of camber.

> Example: 1405 for 0.5° (Wide 5) 1410 for 1.0° (Wide 5)

Aluminum Tube with Steel Spindle Assembly



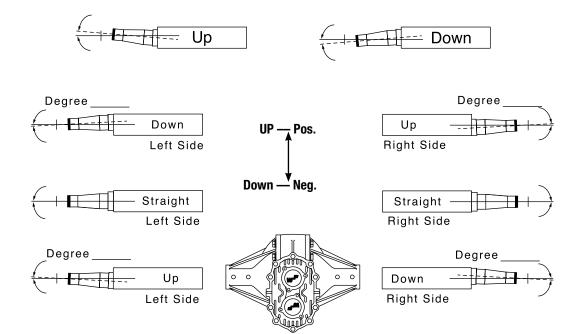
Winters Aluminum side tube with cambered steel spindles are available for the same applications as the steel side tubes. Use the same part number as "steel" and add the suffix 'A.'

> Example: 1405A for 0.5° (Wide 5) 1410A for 1.0° (Wide 5)





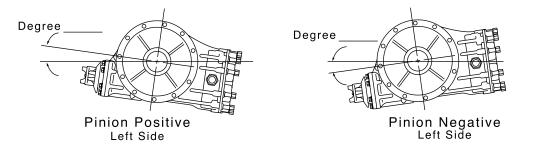
Please Note: Because of the varying definitions of camber, Winters uses the designations up and down. "UP" refers to the threaded end of the spindle pointing up toward the sky. "DOWN" refers to the threaded end of the spindle pointing down toward the ground.



As shown above, there are various choices for direction of camber. It is essential that we are given the correct information in order to assemble your rear properly.

Please circle the type of camber and note the degree of camber desired for both right and left sides. Please note if no camber is desired on one side.

Also shown is degree of pinion tilt. If no tilt is required and the pinion is parallel to the ground, enter 0° for pinion tilt.



Sign, Date and Return this form by FAX (717-764-0617) or mail to Winters.

Customer Name	Customer No
Address	
Phone	FAX
Signature	Date

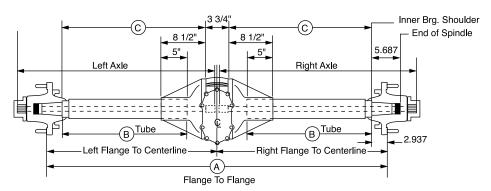
P/N 5270 HEAVY DUTY P/N 3570 ENDURO P/N 4270 NON-QUICK CHANGE

AXLE LENGTH FORMULAS

	ker, Winters Track & Triple Track Flange to Flange + 3.6875" + Offset 2
Left Axle =	Flange to Flange + 3.6875" - Offset 2
Lightweight /	lluminum Locker
Right Axle =	Flange to Flange + 4.9375" + Offset
	Flange to Flange + 2.4375" - Offset
Spool	
Right Axle =	Flange to Flange + 3.1875" + Offset 2
Left Axle =	Flange to Flange + 3.1875" - Offset
Urethane Diff	erential
	<u>Flange to Flange</u> + 4.1875" + Offset 2
Left Axle =	Flange to Flange + 2.1875" - Offset
Track Star	
Right Axle =	Flange to Flange + 5.6875" + Offset
Left Axle =	<u>Flange to Flange</u> + 1.6875" - Offset 2

<u>WIDE 5</u>

Please Note: Popular Dimensions Shown. All Dimensions Available.



А	В	C	DOUBLE SPLINED AXLE LENGTH (W/SPOOL)	TUBE END TO END LENGTH (FOR REFERENCE ONLY)
69-5/8	26.500	30.000	38	32.187
67-5/8	25.500	29.000	37	31.187
65-5/8	24.500	28.000	36	30.187
63-5/8	23.500	27.000	35-1/8	29.187
61-5/8	22.500	26.000	34-1/8	28.187
59-3/8	21.375	24.875	33	27.062
58-5/8	21.000	24.500	32-5/8	26.687
57-3/8	20.375	23.875	32	26.062
55-3/8	19.375	22.875	31	25.062
52-7/8	18.125	21.625	29-3/4	23.812
49-7/8	16.625	20.125	28-1/4	22.312

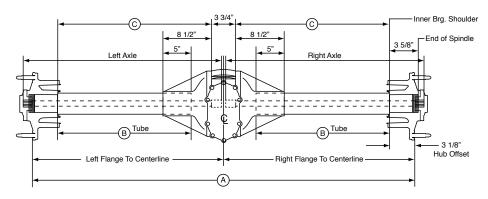
WIDE 5 DIRT MODIFIED 2-7/8"

P/N 5280 HEAVY DUTY P/N 3580 ENDURO P/N 4280 NON-QUICK CHANGE

AXLE LENGTH FORMULAS

Aluminum Locker, Winters Track & Triple Track Right Axle = <u>Flange to Flange</u> + 0.500" + Offset 2
Left Axle = Flange to Flange + 0.500" - Offset
Lightweight Alum Locker Right Axle = <u>Flange to Flange</u> + 1.875" + Offset 2
Left Axle = Flange to Flange + 0.625" - Offset
Spool Right Axle = <u>Flange to Flange</u> + 0.500" + Offset
Left Axle = Flange to Flange + 0.500" - Offset
Track Star Right Axle = Flange to Flange 2 + 2.625" + Offset
Left Axle = Flange to Flange + 1.375" - Offset

Please Note: Popular Dimensions Shown. All Dimensions Available.



Α	В	C		TUBE END TO END LENGTH (FOR REFERENCE ONLY)
62	22.500	26.000	31.500	26.125
60	21.500	25.000	30.500	25.125
58	20.500	24.000	29.500	24.125

Keep in mind...with off-set rears, your right tube is longer than the left tube. Example: 1" off-set moves the rear assembly over 1". To do this, the right tube will be 2" longer than the left.



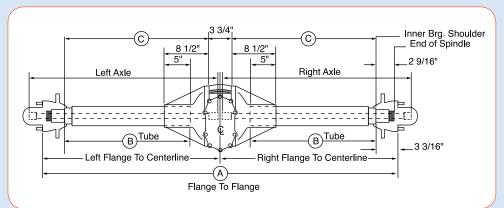
2-1/2" GRAND NATIONAL 5x5

P/N 5063 HEAVY DUTY P/N 3563 ENDURO P/N 4063 NON-QUICK CHANGE

AXLE LENGTH FORMULAS

Spool, Aluminum Locker, Winters Track & Triple Track Right Axle = Hange to Flange 2 + 0.500" + Offset
Left Axle = Flange to Flange + 0.500" - Offset
Lightweight Aluminum Locker Right Axle = Flange to Flange + 1.750" + Offset 2
Left Axle = Flange to Flange - 0.750" - Offset
Track Star Right Axle = Flange to Flange + 2.500" + Offset 2
Left Axle = Flange to Flange - 1.500" - Offset

When ordering tread width... Your rear assembly may be straight-up, meaning both tubes are the same length.



Α	В	C	DOUBLE SPLINED AXLE LENGTH (W/SPOOL)	TUBE END TO END LENGTH (FOR REFERENCE ONLY)
65	23.938	27.438	33	26.500
63-1/4	23.062	26.562	32-1/8	25.625
62	22.437	25.937	31-1/2	25.000
61-3/4	22.312	25.812	31-3/8	24.875
60	21.437	24.937	30-1/2	24.000
59-1/2	21.188	24.688	30-1/4	23.750
58-1/2	20.688	24.188	29-3/4	23.250

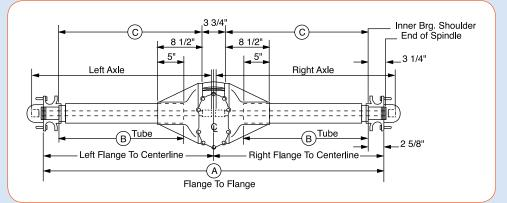
<u>2" GRAND NATIONAL</u>

P/N 6790 HEAVY DUTY P/N 3590 ENDURO P/N 4290 NON-QUICK CHANGE

AXLE LENGTH FORMULAS

Aluminum Locker, Winters Track & Triple Track
$Right Axle = \frac{Flange to Flange}{2} + 2.125" + Offset$
Left Axle = $\frac{\text{Flange to Flange}}{2}$ + 2.125" - Offset
Lightweight Aluminum Locker
$Right Axle = \frac{Flange to Flange}{2} + 3.375" + Offset$
Left Axle = <u>Flange to Flange</u> - 0.875" - Offset
Proof
Spool
$Right Axle = \frac{Flange to Flange}{2} + 1.625'' + Offset$
Left Axle = $\frac{\text{Flange to Flange}}{2} + 1.625" - \text{Offset}$
Track Star
Right Axle = Flange to Flange + 4.125" + Offset
Left Axle = Flange to Flange + .125" - Offset

Please Note: Popular Dimensions Shown. All Dimensions Available.



А	В	C	DOUBLE SPLINED AXLE LENGTH (W/SPOOL)	TUBE END TO END LENGTH (FOR REFERENCE ONLY)
66-3/4	25.500	29.000	35-1/8	28.750
64-3/4	24.500	28.000	34-1/8	27.750
62	23.125	26.625	32-5/8	26.375
60-3/4	22.500	26.000	32	25.750
58-3/4	21.500	25.000	31	24.750

Please Note: Popular Dimensions Shown. All Dimensions Available.

SUPER SPEEDWAY

P/N 2810

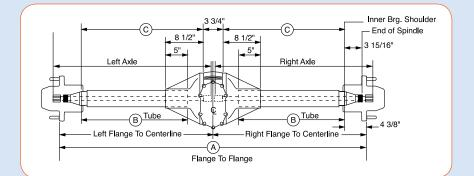
Please Note: Popular Dimensions Shown. All Dimensions Available.

AXLE LENGTH FORMULAS

Dimensional Data

	um Locker, Winters T Flange to Flange 2	
Left Axle =	Flange to Flange 2	+ 0.375" - Offset
Track Star Right Axle =	Flange to Flange 2	+ 2.375" + Offset

Left Axle = $\frac{\text{Flange to Flange}}{2}$ - 1.625" - Offset



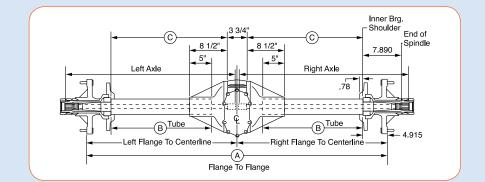
А	В	C		TUBE END TO END LENGTH (FOR REFERENCE ONLY)
60	20.250	23.750	30-3/8	24.1875
58	19.250	22.750	29-3/8	23.1875
56	18.250	21.750	28-3/8	22.1875

ELIMINATOR HUB (PAGE 80)

Please Note: Popular Dimensions Shown. All Dimensions Available.

AXLE LENGTH FORMULAS

Aluminum Locker, Winters Track & Triple Track
$Right Axle = \frac{Flange to Flange}{2} + 4.1875" + Offset$
Left Axle = $\frac{\text{Flange to Flange}}{2}$ + 4.1875" - Offset
Lightweight Aluminum Locker
Right Axle = Flange to Flange + 5.4375" + Offset
Left Axle = Flange to Flange + 2.9375" - Offset
Spool
Right Axle = Flange to Flange + 3.6875" + Offset
Left Axle = Flange to Flange + 3.6875" - Offset
Urethane Differential
Right Axle = Flange to Flange + 4.6875" + Offset
Left Axle = Flange to Flange + 2.6875" - Offset
Track Star
$Right Axle = \frac{Flange to Flange}{2} + 6.1875" + Offset$
Left Axle = Flange to Flange + 2.1875" - Offset



В	C	DOUBLE SPLINED AXLE LENGTH (W/SPOOL)	TUBE END TO END LENGTH (FOR REFERENCE ONLY)
24.530	28.085	38-1/2	32.420
23.530	27.085	37-1/2	31.420
22.530	26.085	36-1/2	30.420
21.530	25.085	35-5/8	29.420
20.530	24.085	34-5/8	28.420
19.030	22.585	33-1/8	26.920
18.405	21.960	32-1/2	26.295
17.405	20.960	31-1/2	25.295
16.155	19.710	30-1/4	24.045
14.655	18.210	28-3/4	22.545
	24.530 23.530 22.530 20.530 19.030 18.405 17.405 16.155	24.530 28.085 23.530 27.085 22.530 26.085 21.530 25.085 20.530 24.085 19.030 22.585 18.405 21.960 17.405 20.960 16.155 19.710	B C LENGTH (W/SPOOL) 24.530 28.085 38-1/2 23.530 27.085 37-1/2 22.530 26.085 36-1/2 21.530 25.085 35-5/8 20.530 24.085 34-5/8 19.030 22.585 33-1/8 18.405 21.960 32-1/2 17.405 20.960 31-1/2 16.155 19.710 30-1/4

Keep in mind...with off-set rears, your right tube is longer than the left tube. Example: 1" off-set moves the rear assembly over 1". To do this, the right tube will be 2" longer than the left.



P/N 5063-MOD MODIFIED P/N K5063-MOD MODIFIED, MAGNESIUM P/N 5063-PROMOD PRO-MOD P/N K5063-PROMOD PRO-MOD, MAGNESIUM

AXLE LENGTH FORMULAS

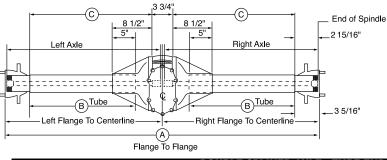
 Spool, Aluminum Locker, Winters Track & Triple Track

 Right Axle =
 Flange to Flange

 2
 + 0.500" + 0ffset

Left Axle =	Flange to Flange 2	- 0.500" - Offset
Lightweight A	luminum Locker	
Right Axle =	Flange to Flange 2	+ 1.750" + Offset
Left Axle =	Flange to Flange 2	+ 0.750" - Offset
Track Star		
Right Axle =	Flange to Flange 2	+ 2.500" + Offset
Left Axle =	Flange to Flange 2	+ 1.500" - Offset

<u> PRO ELIMINATOR 2-7/8" 5 x 5</u>





Α	В	C	DOUBLE SPLINED AXLE LENGTH (W/SPOOL)	TUBE END TO END LENGTH (FOR REFERENCE ONLY)
65	23.812	27.312	32	26.750
63-1/4	22.937	26.437	31-1/8	25.875
62	22.312	25.812	30-1/2	25.250
61-3/4	22.187	28.625	30-3/8	25.125
60	21.312	25.687	29-1/2	24.250
59-1/2	21.062	24.812	29-1/4	24.000
58-1/2	20.562	24.062	28-3/4	23.500

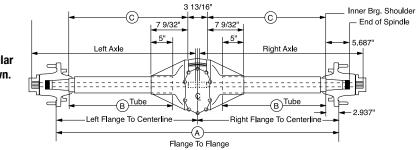
<u>WIDE 5 V8</u>

P/N V8-5270 HEAVY DUTY P/N V8-3570 ENDURO P/N V8-4270 NON-QUICK CHANGE

AXLE LENGTH FORMULAS

Aluminum Locker Right Axle = $\frac{\text{Flange to Flange}}{2}$ + 1.250" + Offset Left Axle = $\frac{\text{Flange to Flange}}{2}$ - 0.250" - Offset Spool & Triple Track (4.11 Only) Right Axle = $\frac{\text{Flange to Flange}}{2}$ + 0.500" + Offset Left Axle = $\frac{\text{Flange to Flange}}{2}$ + 0.500" - Offset Wedgelock Right Axle = $\frac{\text{Flange to Flange}}{2}$ + 0.875" + Offset Left Axle = $\frac{\text{Flange to Flange}}{2}$ + 0.375" - Offset



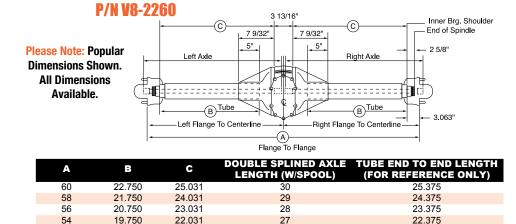


Α	В	C	DOUBLE SPLINED AXLE LENGTH (W/SPOOL)	TUBE END TO END LENGTH (FOR REFERENCE ONLY)
69-5/8	27.688	29.969	38	33.375
67-5/8	26.688	28.969	37	32.375
65-5/8	25.688	27.969	36	31.375
63-5/8	24.688	26.969	35-1/8	30.375
61-5/8	23.688	25.969	34-1/8	29.375
58-5/8	22.188	24.469	32-5/8	27.875
57-3/8	21.563	23.844	32	27.250
55-3/8	20.563	22.844	31	26.250
52-7/8	19.313	21.594	29-3/4	25.000

BABY GRAND V8

AXLE LENGTH FORMULAS

Aluminum Locker	
Right Axle = Flange to Flange + 1.250" + 0	ffset
Left Axle = Flange to Flange - 0.250" - Off	set
Spool & Triple Track (4.11 Only)	
$Right Axle = \frac{Flange to Flange}{2} + 0.500" + 0$	ffset
Left Axle = Flange to Flange + 0.500" - Of	fset
Wedgelock	
Right Axle = <u>Flange to Flange</u> + 0.875" + 0	ffset
Left Axle = <u>Flange to Flange</u> + 0.375" - 0	ffset



2-1/2" GRAND NATIONAL V8 5 x 5

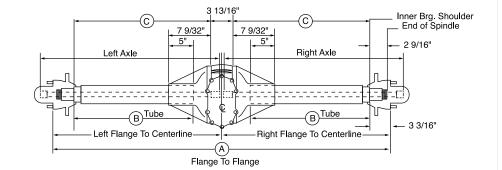
IRTR

Please Note: Popular Dimensions Shown. All Dimensions Available.

P/N V8-5063 HEAVY DUTY P/N V8-3563 ENDURO P/N V8-4063 NON-QUICK CHANGE

AXLE LENGTH FORMULAS

Aluminum Locker Right Axle = Flange to Flange + 1.250" + Offset 2
Left Axle = Flange to Flange - 0.250" - Offset
Spool & Triple Track (4.11 Only) Right Axle = Flange to Flange 2 + 0.500" + Offset
Left Axle = Flange to Flange + 0.500" - Offset
Wedgelock Right Axle = Flange to Flange 2 + 0.875" + Offset
Left Axle = Flange to Flange + 0.375" - Offset



А	В	C	DOUBLE SPLINED AXLE LENGTH (W/SPOOL)	TUBE END TO END LENGTH (FOR REFERENCE ONLY)
65	25.125	27.406	33	27.6875
63-1/4	24.250	26.531	32-1/8	26.8125
62	23.625	25.906	31-1/2	26.1875
61-3/4	23.500	25.781	31-3/8	26.0625
60	22.625	24.906	30-1/2	25.1875
59-1/2	22.375	24.656	30-1/4	24.9375
58-1/2	21.875	24.156	29-3/4	24.4375

When ordering tread width... Your rear assembly may be straight-up, meaning both tubes are the same length.

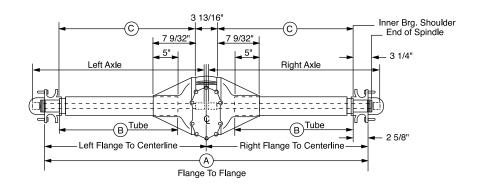
<u>2" GRAND NATIONAL V8</u>

Please Note: Popular Dimensions Shown. All Dimensions Available.

P/N V8-6790 HEAVY DUTY P/N V8-3590 ENDURO P/N V8-4290 NON-QUICK CHANGE

AXLE LENGTH FORMULAS

Aluminum Locker Right Axle = Flange to Flange 2	+ 1.250" + Offset
Left Axle = Flange to Flange 2	- 0.250" - Offset
Spool & Triple Track (4.11 Only)Right Axle =Flange to Flange2	+ 0.500" + Offset
Left Axle = Flange to Flange 2	+ 0.500" - Offset
Wedgelock Right Axle = Flange to Flange 2	+ 0.875" + Offset
Left Axle = Flange to Flange	+ 0.375" - Offset



Α	В	С		TUBE END TO END LENGTH (FOR REFERENCE ONLY)
66-3/4	26.562	28.844	35-1/8	29.312
64-3/4	25.562	27.844	34-1/8	28.812
62	24.188	26.469	32-5/8	27.438
60-3/4	23.562	25.844	32	26.812
58-3/4	22.562	24.844	31	25.812



10"& 8" SET-UP

Do Not Torch

350°F plus and heat treat is permanently lost. Localized hot spots cause permanent distortion and loss of critical alignments. Castings will "crack" if subjected to torching.

Magnesium can be ignited - Exercise CAUTION!

Preparatory To Installing Pinion Into Case (Center Section)

- 1 Retain pinion nose bearing on to the pinion gear with fast dry thread lock to insure the bearing does not fall off during installation into the center section.
- 2 Check and remove any nicks or burrs in the center section pinion bore. Make sure center is clean and free of chemicals or flammable materials.
- 3 Heat the "clean" center to 270°- 300°F in an oven. (D0 NOT over heat as loss of heat treatment or distortion will occur.)

Installing Pinion Into Case

Remove heated center section from the oven and lubricate the pinion bearing bores and bearings. Install "chilled" pinion, then use a urethane (soft) hammer to insure the pinion is seated.


Install the lower shaft and bearings while the center is still hot (don't burn yourself).

- 1 Lubricate all bearing bores.
- 2 Start front ball bearing into case bore approximately 1/8."
- **3** Install lower shaft through center section from rear to front into ball bearing.
- 4 Slide rear ball bearing over installed shaft and carefully tap rear bearing evenly into place. Pinion spacer P/N 5020 and pinion retainer P/N 6269A should now be installed using (6) P/N 7110 HHCS 3/8-16 x 1" torqued to 20-25 ft lbs.

Note: All bolts threaded into magnesium or aluminum should be treated with an anti-seize product.

- 5 Front ball bearing can now be evenly tapped into place. Note: The above assembly procedure is to insure that bearings do not "cock" sideways in center section.
- 6 Front seal plate may now be installed and retaining bolts torqued to 20-25 ft lbs.

Allow assembled unit to cool to room temperature 68-72°F before attempting to adjust pinion bearing preload.





0" & 8" Set-Up

1 When adjusting pinion bearing posi-lock with new bearings, torque the posi nut to obtain 15-20 in lbs, pinion bearing rotational preload. 3-5 in lbs for REM® Bearings. 8-10 in lbs for used bearings. Lubricate O'Ring in posi-lock retaining cap. Install retaining cap (use finger pressure only). If it resists engagement, remove cap from pinion and rotate to next spline on 10 spline shaft and re-install. 10 splines = 10 combinations...Try each spline for the best "no resistance" fit. Above preloads are set at 68°-72°F



Posi-Lock Assembly P/N 6498R

Angular Contact Bearing Pinion Preload

After pinion is installed and case has cooled down to room temperature (68°-72°F), torque the pinion nut to 80-100 Ft Lbs (approximate) Pinion preload is set. Lubricate O'Ring in posi-lock retaining cap. Install retaining cap (use finger pressure only). If it resists engagement, remove cap from pinion and rotate to next spline on 10 spline shaft and re-install.

Carrier Assembly and Ring Gear

- 1 Adjusting Carrier preload is next. Remove seals and O'Rings from bells. Do not install ring gear onto carrier or spool as of yet.
- 2 Stand left side bell and tube vertically with bell up. Install checking bearing on ring gear end of carrier or spool (refer to chart on page 115 for proper checking bearing).
- **3** Set carrier and bearing into left vertical bell.
- 4 Set center section assembly on bell, making sure center section is setting flat against bell flange without bell seals and O'Rings.
- 5 Install second checking bearing on carrier.

Whether using tapered roller bearings or angular contact bearings, side bell preload remains the same.

Note: Winters spools are manufactured to use approximately .080 shims for initial preload.

- 6 Right bell should now be put into position on top of center section. If bell flange has full contact with center section, shims should be added until right bell flange is held above center section approximately .015 for steel spool and steel Triple Track, .012 for Winters Track and Track Star, .010 for aluminum locker, and .010 for Winters aluminum spools and aluminum Triple Track. See figure 1 on page 115 for carrier bearing preload "crush."
- 7 Now that proper shim pack thickness has been determined, the shim pack should be removed and set aside for step number 9.
- 8 Ring gear should now be installed on carrier or spool making sure contact surfaces are perfectly clean. Install all 12 bolts and torque nuts alternating in a crisscross pattern in steps to 35 ft lbs (Use 60 ft lbs for threaded W/P type ring gear bolts using belleville washers). Loctite® adhesive should be used on these bolts.
- 9 Place one shim at a time under checking bearing on ring gear side of carrier. Placing carrier and ring gear assembly in left bell, set center section on left bell and check for ring gear/pinion backlash. Make sure adjustable ring gear pad in left bell is backed out far enough so that is does not make contact with the ring gear. (If you remove the wear pad completely D0 NOT forget to replace it before tightening the thru bolts or complete rear will have to be disassembled to re-install the pad.) Carefully add shims until backlash has been removed. The remaining shims from the original shim pack should be installed on the opposite side of carrier. Put the right bell in place and bolt together. Check backlash. It should be between .004 and .006. If backlash is too much, shims from the right side must be moved to the left side. Once proper backlash is reached, the checking bearings can be removed and regular bearings installed, with shims in place.

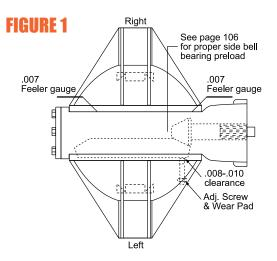


Carrier Assembly and Ring Gear Continued

- 10 Install new side bell seals (P/N 7205) and O'Rings (4 & 6 rib bells P/N 7403T, 8 rib bells P/N 7403). Lubricate seals generously. Reassemble, install thrubolts, washers and nuts. Be sure to torque thrubolts in steps until a final torque of 35 ft lbs is reached using an alternating crisscross sequence. Spin the pinion over several times checking the backlash at several intervals. Backlash should be between .004 and .006. If backlash is not correct, the rear must be torn apart and the shims swapped from side to side until proper backlash is obtained. Tight spots are not acceptable.
- 11 Adjust ring gear wear pad by running wear pad in against the ring gear with force of 5 in lbs, then back off approximately 1/4 turn to obtain .008 to .010 clearance between ring gear and wear pad. Tighten jam nut on adjusting screw being careful not to turn adjusting screw any further.



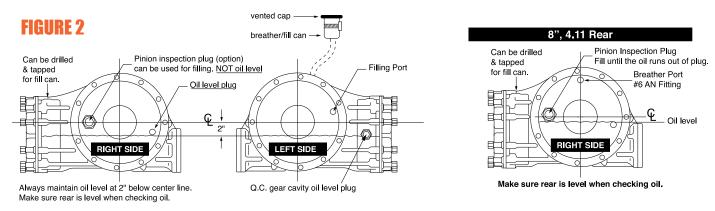
Note: Assembly Temperature: 68°-72°F



Whether using tapered roller bearings or angular contact bearings, side bell preload remains the same.

COMMONLY USED REPLACEMENT PARTS

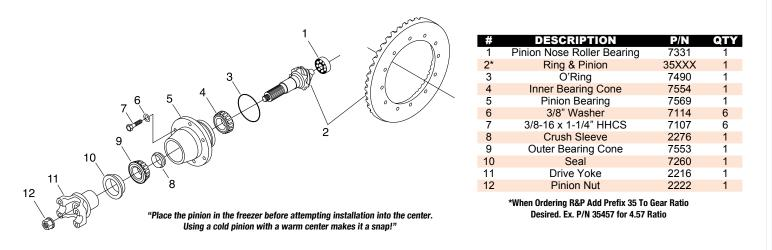
BECODIDITION	elze	D/N
DESCRIPTION	SIZE	P/N
Carrier Bearing, Steel Carrier	2.000	7309
Carrier Bearing, Aluminum Carrier	2.031	7340
Checking Bearing, Angular Contact, Steel Carrier	2.000	7309ACB
Checking Bearing, Angular Contact, Aluminum Carrier	2.031	7340ACB
Checking Bearing, Steel Carrier	2.000	5138
Checking Bearing, Aluminum Carrier	2.031	5294
Carrier Shim Kit, Steel	2.000	5097
Carrier Shim Kit, Aluminum	2.031	5295
Side Bell Seals		7205
0.375 Front Yoke Seal		7204
0.750 Front Yoke Seal		7204T
0.750 Front Yoke Viton Seal		7204V
Gear Cover Gasket, 10 Bolt		6729
Heavy Duty Gear Cover Gasket, 10 Bolt		6729HD
O'Ring, Bell, 4 & 6 Rib		7403T
O'Ring, Bell, 8 Rib		7403
Winters Threaded Ring Gear Bolts w/ Washers, 12 each		7868
Winters 80-90-140 Semi Synthetic Gear Oil w/ Moly		1730



Important! Over-filling can cause problems as well as under-filling.

2ND GENERATION PINION

ange Set-Up



1 Install 2 each 3/8-16 x 3" guide pins into the center section pinion flange to assure holes line up when pinion is installed.

- 2 Check and remove any nicks or burrs in the center section pinion bore. Make sure center is clean and free of chemicals or flammable materials. Magnesium can be ignited Exercise CAUTION!
- **3** Heat the "clean" center to 270°- 300°F in an oven. (Do not over heat! Loss of heat treat and distortion will occur).
- 4 Lubricate pinion bearing bore and bearings.
- **5** Install "chilled" pinion using a urethane (soft) hammer to insure pinion is seated.
- 6 Allow assembly to cool to room temperature (68°-72°F) before attempting to adjust the pinion bearing preload.
- 7 Back off pinion nut two turns.
- 8 With a soft punch (brass or aluminum) and a steel hammer, tap (not strike) on the yoke end of pinion to position pinion nose bearing into it's bore properly.
- 9 Using a yoke spanner and 3/4 drive, 1-1/16" 6 point socket, tighten pinion nut gradually while rotating pinion to allow bearings to align. Adjust pinion bearing preload to 20-25 in. lbs.
- 10 Remove guide studs and install bearing retaining bolts (using anti-seize). Torque to 20-25 ft. lbs.

Pinion installation is now complete.

(See Carrier Assembly and Ring Gear instructions on pages 114 & 115)



V8/MINI 8-3/8" & 7" SET-UP

Use specifications below when assembling the V8 / Mini Closed Tube. Use instructions starting on pages 113-115 for proper sequence.

Do Not Torch

350°F plus and heat treat is permanently lost. Localized hot spots cause permanent distortion and loss of critical

alignments. Castings will "crack" if subjected to torching.

Magnesium can be ignited - Exercise CAUTION!

Pinion Installation

Make sure center is clean and free of chemicals or flammable materials. Heat center to 270°-300°F in an oven. (DO NOT over heat as loss of heat treatment or distortion will occur.) Remove heated center from oven, lubricate pinion bearing bore and bearings. Install "chilled" pinion, using a soft hammer to ensure the pinion is seated.


Pinion Preload	After pinion is installed and case has cooled down to room temperature (68-72°F), torque the pinion retainer bolts to 25 Ft Lbs. Preload <u>New</u> pinion bearings, 15 In Lbs max. Preload <u>Used</u> bearings to 8-10 In Lbs.
Shim Starting Point	.085
Side Bell Preload	<u>without</u> Seals or O' Rings. .005 Spool, Aluminum Locker & Triple Track .007 Wedgelock Whether using tapered roller bearings or angular contact bearings, side bell preload remains the same.
Back Lash (Ring/Pinion)	.004006 (<u>NO</u> tight spots when rotated)
Torque Specifications	 Pinion Retainer Bolts - 25 Ft Lbs. Gear Cover Bearing Retaining Caps - 60 In Lbs (5 Ft Lb). ★ Slotted Ring Gear Bolt w/Locknut - 35 Ft Lbs. ★ Threaded WP Ring Gear Bolts with Belleville Washers Final Torque (steel) 60 Ft Lbs. (use thread lock) ★ Side Bell Nuts - 30 Ft Lbs. ★ High Nuts - 20 Ft Lbs.

★ Torque alternating in a crisscross pattern in steps to specified final torque. Note: All torque specs are the same for both Steel and Titanium unless specified otherwise.

After Ring Gear is installed and back lash is of absolute minimum and the bolts/nuts torqued, the total preload of the assembly should be: Preload <u>New</u> pinion bearings and seals, 20-25 In Lbs. Preload Used pinion bearings and seals, 15-20 In Lbs.

LOW DRAG YOUR <u>Entire</u> race car!!!

Angular Contact Bearings



RACE-BRED TECHNOLOGY FROM WINTERS! LOW DRAG ANGULAR CONTACT BEARINGS AND SEALS!

Winters Low Drag Angular Contact Bearings generate less heat, less lubrication required and less energy consumption resulting in cooler operation. Available with steel balls.

Silicon nitride balls have 50% higher modulus of elasticity resistance to deformation and 15 - 20% increase in elasticity while having 3-4 times the service life of conventional bearings.

Available for various applications and products! Call for availability.

P/N	DESCRIPTION	APPLICATION	OPTION
7301ACS	13/32" With 18 Steel Balls	Rear Wheel Hub, 2-1/2" GN, 5x5, 2-1/2" Wide 5	8254S-25
7309ACS	7/16" with 16 Steel Balls	Rear Wheel Hub, 2" GN 5x5, 2" Bearing	8254S-2
7324ACS	7/16" with 16 Steel Balls	Wide 5 Hub Inner	8254S-W5
7325ACS	7/16" with 15 Steel Balls	Wide 5 Hub Outer	8254S-W5
7325ACS	7/16" with 15 Steel Balls	Baby Grand Hub	8254S-BG
7340ACS	7/16" with 16 Steel Balls, Differential	10", 8-3/8", Non-QC, Xtremeliner, 7", V8, 2.031 Brg. Journal	8244S-CT
8642ACS	7/16" with 30 Steel Balls	Pinion, 10" Quick Change	8244S-P
8658ACS	5/16" with 26 Steel Balls	2-7/8" Hub	8254S-287
7309ACB	2.00 Checking Bearing, Angular Contact, Steel Carrier		
7340ACB	2.031 Checking Bearing, Angular Contact, Aluminum Carrier		

NOTE: Ceramic Balls Available For Light Duty Applications

P/N	DESCRIPTION	APPLICATION	OPTION
7283V	Low Drag Seal, Differential	10", 8-3/8", Non-QC, Xtremeliner, 7", V8, 2.031 Brg. Journal	
7210V	Low Drag Seal	Wide 5 Hub	
7201LF	Low Drag Seal	2-1/2" GN	9122

<u>Hub Assemblies</u>

When using angular contact bearings in hub assembly, pack bearings with wheel bearing grease as normal. Snug bearing locknut removing all bearing play. Do not over torque nut assembly. Hub should spin freely with no end play (zero preload). Secure locknut.

Angular Contact Bearing Pinion Preload

After pinion is installed and case has cooled down to room temperature (68°-72°F), torque the pinion nut to 80-100 Ft Lbs (approximate) Pinion preload is set. Lubricate O'Ring in posi-lock retaining cap. Install retaining cap (use finger pressure only). If it resists engagement, remove cap from pinion and rotate to next spline on 10 spline shaft and re-install. Whether using tapered roller bearings or angular contact bearings, side bell preload remains the same. (see pages 113-117)

<u>REM® PROCESS</u>

Option 8218-BRG

Winters offers an in-house REM® Process, REM® Chemicals, Inc. are innovators of the Isotropic Superfinish (ISF) Process. The ISF Process is a physiochemical process, using high density, non-abrasive ceramic media and conventional vibratory finishing equipment. The ISF Process removes the surface asperities inherent in machining processes. By safely removing these microscopic peaks, the ISF Process leaves a highly uniform surface, which reduces friction and allows for increased lubrication capability. While the dimensional integrity remains intact, the result is an improved component that will operated at lower temperatures, have increased durability, quieter operation and increased time between maintenance.

IMPORTANT INFORMATION

SPREADER BOLT INSTALLATION

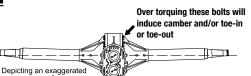
KIT P/N 4607

Axles are to be positioned by means of spreader bolts as shown below. Use grade 8 (minimum) bolt with jam nut. Install into opposing ends of axles and adjust for 1/8-3/16" total clearance with both axle retaining plates installed. Torque jam nuts to 30 Ft. Lbs.

BELL TORQUING PROCEDURE

Caution

Over torguing can induce permanent and unwanted angularities as shown in illustration at right. When attaching suspension brackets, exercise care when torguing thru bolts. Use a torque wrench to tighten bolts in steps. Tighten in a criss cross pattern to 35 ft. lbs.



1/8 - 3/16'

007 & 2-7/8" WIDE 5 HUB OIL LEVEL

Imnortant

Proper oil level is critical to the performance of these hubs. To fill, rotate the hub so the Oil Fill/Level Plug is positioned at 8 o'clock.

FRONT: Fill until oil level reaches the bottom of the Oil Fill/Level Plug. Approx. 3-1/2-4 oz.

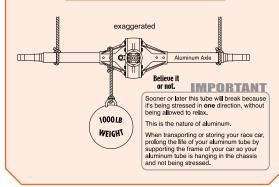
REAR: Fill until oil level reaches the bottom of the Spindle. Approx. 3-1/2-4 oz. Over-filling will result in oil entering your side tubes.

Use Winters P/N 1730 SAE 80W/90 or Mobil 1[®] 75-90 Oil.

DOWN PROCEDURE

FRONT

 \cap



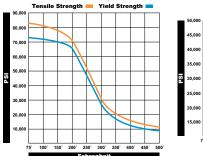
BREAK-IN PROCEDURE

As with any new or rebuilt product, be it an engine, transmission or rear end, it is important to avoid premature wear on the gears and bearings by avoiding full throttle loads and high RPM conditions for at least 20 miles. Start break in at 30% power and gradually increase not to exceed 80% power.

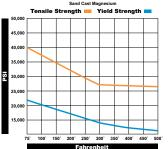
Return the car to the pits, drain and refill the gear lube in both the rear end and the quick change gear cavity to the proper oil levels with the car sitting level. (over filling will cause excessive heat)

If car is equipped with an oil circulator pump, it is advisable to use an inline filter (change oil and filter after each event) Winters recommends the continued use of Winters P/N 1730 with Moly, semi synthetic lubricant or Mobil 1[®] for the life of your rear end.

TYPICAL TENSILE PROPERTIES AT VARIOUS TEMPERATURES



m 7075-T6, T651



The following typical properties are not guaranteed since in most cases they are averages for various sizes.

This data is intended only as a guide when determining metals that best suit your requirements.

Refer to Machinery Handbook for strengths of metals, published by Industrial Press, Inc., New York.

FACT: Titanium is 60% the weight of steel.

FACT: Aluminum is approx. FACT: Magnesium is 66% 33% the weight of steel. the weight of aluminum.

ALUMINUM	TENSILE STRENGTH	YIELD STRENGTH
7075-T6	83000	73000
2024-T3	70000	50000
6061-T6	45000	40000





What type of oil should I use in my Winters Rear End?

Use a good quality lube, such as Winters 80-90-140 semi synthetic with moly or Mobil 1 Hypoid 70-90 (GL5) synthetic.

IIIASITATIS

What oil level should I maintain in my Winters Rear End?

Do Not over-fill!! Too much lube causes excessive heat! (see illustration below)

Full Size Rears 10"

Always maintain oil level at 2" below axle center line. Make sure the rear is level when checking oil.

<u>Mini / V8 8-3/8", 7"</u>

Always maintain oil level at 1-3/4" below axle center line. Make sure the rear is level when checking oil.

<u>8", 4.11</u>

Always maintain oil level at 1/2" below axle center line. Make sure the rear is level when checking oil.

How do I fill my Winters Rear End with oil?

The fill plug is located on the left side bell. Optional pinion inspection plug, right bell, may be used to fill, however, DO NOT USE to determine fluid level. To determine fluid level, fill until the oil runs out the oil level plug in the front of the right side bell. (see illustration at right)

Ring gear bolt torque specifications.

Threaded Ring Gear Bolts-60 Ft. Lbs. using red thread lock. Non-Threaded Ring Gear Bolt and Locknut-35 Ft. Lbs.

Side bell stud torque specifications.

Full size rears, 10" (7/16" studs) 35 Ft Lbs. Mini / V8 8-3/8", 7" (3/8" studs) 30 Ft Lbs.

What is the correct way to install quick change gears?

The machined lip faces out.

Can I use Helical Gears in my Winters Rear End?

Not in extreme applications. Helical gears create excessive and destructive thrust loads on all shafts and bearings. Helical gears have their advantages, but not in this application.

Can I use Wide Gears in my Winters Rear End?

No. It's a fact – wide quick change gears will cause over-heating in long races.

How do I remove my pinion?

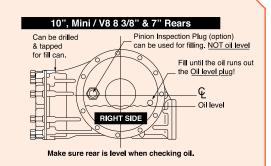
Make sure that the center is clean and free of chemicals or flammable materials. Use an oven to heat your center to 270°- 300°F. Magnesium can be ignited - Exercise CAUTION! Torching your center will damage the casting and ring & pinion life will be adversely affected.

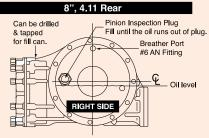
Can I use Quick Change side bells on my Non-Quick Change?

Yes. However, the side bells are rotated 180° forward. This will affect mounting brackets, etc., that are welded to the tubes.

Can I determine R&P ratio without opening up the rear?

Yes. Elevate the car (engine off). Remove quick change gears. Chalk mark the tire at the 12 o'clock position. Chalk mark the pinion at the 12 o'clock position. Rotate the tire by hand 1 complete revolution. Count pinion rotation as tire is rotated. Just past 4 revolutions = 4.11/4.12, 4-1/2 revolutions = 4.57, almost 5 revolutions = 4.86.





Make sure rear is level when checking oil.

Fact: Titanium is 60% the weight of steel

Fact: Aluminum is approx. 33% the weight of steel

Fact: Magnesium is 66% the weight of aluminum

See Machinery Handbook for strengths of metals, published by Industrial Press Inc., New York

Stock Car & Superspeedway Components

REAR WHEEL HUBS



P/N	DESCRIPTION			
SW7157	Set Screw for Stud (1/4-28 x 5/16")			
SW7254	Spindle Seal			
SW7255	Hub Seal			
SW7681	Hub Seal Retaining Ring			
SW7980-01	Spindle Locknut, Right Hand, N-11			
SW7980-02	Spindle Locknut, Left Hand, NL-11			
SW7983	Locknut Washer, W-11			

P/N SW1915-61W



Specifications

- Forged Steel
- Pre-Heat Treated to Rc32-36 Then Machined
- ARP[®] Wheel Studs Preferred
- Outer Bearing -Cone: Timken® #387A
- -Cup: Timken® #382A • Inner Bearing -Cone: Timken® #28995
 - -Cup: Timken® #28921

REAR DRIVE FLANGES

Manufactured Since 1999. Thousands Sold



P/N SW1926-69

Specifications

- Forged 4340 Steel
- Heat Treated For Best Durability
- Race Proven

SPINDLES

STRAIGHT SPINDLE



P/N SW1912-8901 Right Thread P/N SW1912-8902 Left Thread

CAMBERED SPINDLE



P/N SW1914-74-XX R or L P/N SW1914-7405L P/N SW1914-7405R P/N SW1914-7410L P/N SW1914-7410R P/N SW1914-7415L P/N SW1914-7415R P/N SW1914-7418L P/N SW1914-7418R P/N SW1914-7420L P/N SW1914-7420R

Stock Car & Superspeedway Components





SPINDLE SET

SET P/N SW1942-61



Specifications

- Partially Machined
- Forged 4340 Steel
- Pre-Heat Treated to Rc32-36 Then Machined
- Will EDM To Customers Specs
- Optional Shot-Peening Available
- Finish Ground Available In Any State Of Completion
- Or Send Us Your Specs (Prints) For Completion
- Optional Magnafluxed And X-Rayed Inspection With Authentication Papers Available

SPINDLE KIT

KIT P/N SW1934-70

Specifications

- Universal Left & Right Spindles With Steering Arms Forming To Regulations
 - Forged 4340 Steel
 - Pre-Heat Treated to Rc32-36 Then Machined
 - Optional Shot-Peening And/Or Nitriding

• Optional Magnafluxed And X-Rayed Inspection With Authentication Papers Available



SPINDLE NUT AND WASHER

P/N SW1936-67 Specifications

-2

Spindle Nut

- 4340 Steel
- Heat Treated To 40-45 RC



P/N SW1936-68

Specifications

- Spindle Washer
- Steel
- Zinc Plated



SOLID DOUBLE SPLINED AXLES

Superspeedway Components

P/N SW1950-69 (Specify Length)

Specifications

- Hy-Tuf® Spec Steel
- 31-24 Splines
- REM[®] Process Is Standard
- The Most Popular Axle In The Industry

Available Lengths

26 ¾" **27** " **27** ¼" **27** ½" **27** ¾" **28** ¼" **28** ¾" **29** ½" **30** ½" **31** ½" **32**" **32** ¼"

P/N SW1943-58

Specifications

- 4337 Steel
- "Short Track" Heat Treated To Rc40-44
 - 2-1/2" Under The Head
 - Knurl Size: 0.651" Major Diameter 44 Serrations

P/N SW1943-59

Construction of the local distances

"Superspeedway"

Specifications

- 4337 Steel
- Heat Treated To Rc40-44
- 3-3/8" Under The Head
- Knurl Size: 0.651" Major Diameter 44 Serrations

PITMAN ARMS

STUDS

P/N SW1937-09


P/N SW1937-10



P/N SW1937-10 Shown From Above

Specifications

- P/N SW1937-09 Splined @ 0°
- P/N SW1937-10 Splined @ 2.33°
- Forged 4340 Steel
- Machined In The Heat Treated State
 To Avoid Heat Treat Distortion
- Custom Offsets Available



Radius Splines Accommodate Camber



LIMITED WARRANTY

Background

Winters Performance Products, Inc., referred to herein as "Winters", manufactures parts and equipment which are purchased by persons in various industries, who may install and use Winters parts and equipment in applications which may not be suitable for that Purchaser's intended purpose. Purchaser understands, recognizes and acknowledges that all parts and equipment manufactured or sold by Winters are exposed to many, varied and unforeseeable uses and conditions. As a consequence, Winters can make no promise, warranty, affirmation or representation as to the performance of its parts or equipment, nor does Winters make any description of the parts or equipment sold to Purchaser, nor does Winters make any description or affirmation of fact concerning any sample or model of parts or equipment except as specifically set forth in this Limited Warranty. As further consideration for Purchaser using Winters' parts or equipment, Purchaser acknowledges that, due to differing conditions and circumstances under which all parts and equipment are installed and used, Purchaser is not relying on Winters' skill and judgment to select or furnish the proper part or equipment. Purchaser expressly affirms that it is relying on its own expertise, skill, and judgment to select, purchase, and install parts or equipment which are suitably safe and durable for their intended purpose. Purchaser assumes all risks associated with the performance of Winters' parts.

Limited Warranty

Winters warrants to Purchaser that any part or equipment manufactured by Winters ("a Part") will conform to the description of such Part contained in the catalog most recently published by Winters prior to the time of sale of such part or equipment to Purchaser ("the Description"). WINTERS MAKES NO OTHER WARRANTY, EITHER EXPRESS OR IMPLIED WITH RESPECT TO ANY PART. WINTERS EXPRESSLY DISCLAIMS ANY WARRANTY OF MERCHANTABILITY OR FITNESS FOR ANY PARTICULAR USE OR PURPOSE AND EXPRESSLY DISCLAIMS ANY WARRANTY AS TO PERFORMANCE OF ANY PART. The liability of Winters for breach of the foregoing warranty is limited to repair or replacement of any Part determined to fail to conform to its Description prior to installation and use. The burden of establishing that any Part fails to conform to its Description shall be upon Purchaser. In order to be entitled to repair or replacement of any Part, Purchaser must (i) inspect the Part upon receipt; and (ii) notify Winters in writing of the defect PRIOR TO INSTALLATION OF THE PART. In no event shall Winters be liable hereunder for any Part which has been installed. Purchaser assumes all risk relating to a Part once such Part is installed. WINTERS SHALL NOT BE LIABLE FOR ANY CONSEQUENTIAL, SPECIAL OR INDIRECT DAMAGES (INCLUDING BUT NOT LIMITED TO LOST PROFITS) OR FOR LOSS OR DAMAGE DIRECTLY OR INDIRECTLY ARISING FROM THE USE OF A PART. Every claim under this Limited Warranty shall be deemed waived unless made in writing within ninety (90) days of delivery of the Part by Winters to Purchaser. Purchaser acknowledges that, due to the multiple uses of Parts, it is impossible for Winters to predict the performance of any Parts once installed or the suitability of any Parts for any particular use. Purchaser expressly acknowledges its obligation to inform all users (customers) of the above disclaimer.

Indemnity Against Third Party Claims

PURCHASER HEREBY AGREES TO INDEMNIFY AND HOLD HARMLESS WINTERS FROM AND AGAINST ANY AND ALL CLAIMS, LIABILITY, LOSS AND DAMAGES, INCLUDING ATTORNEYS FEES, MADE BY ANY THIRD PARTY AGAINST WINTERS RELATING TO A PART OR THE USE OF ANY PART. Purchaser understands and agrees that no officer, director, employee or agent of Winters (including but not limited to any vendor, dealer, or distributor) has any authority to make any statements contrary to the terms of this Limited Warranty. Winters specifically disavows any statements contrary to what is above written.

Choice of Law/Venue

This Limited Warranty shall be governed by and construed in accordance with the laws of the Commonwealth of Pennsylvania. Any legal action which may arise as a result of disputes, controversies, or claims arising out of or related to this Limited Warranty or the purchase or use of any Part shall be litigated exclusively in the Court of Common Pleas of York County, Pennsylvania or the United States District Court for the Middle District of Pennsylvania.


Miscellaneous

This writing constitutes the full, complete and final statement of Winters' Limited Warranty for Parts. All prior oral and written correspondence, test data, negotiations, representations, understandings and the like regarding Parts are merged in this writing and extinguished by it. This Limited Warranty may not be altered, amended, extended or modified except by a writing signed by the President or Vice President of Winters. Winters' failure at any time to enforce any of the terms and conditions stated herein shall not constitute a waiver of any of the provisions herein. This Limited Warranty shall not be assigned by Purchaser. Winters responsibility for merchandise shipped via common carrier ceases upon delivering the order to the carrier. Winters is not responsible for merchandise lost or damaged in transit. Purchaser must file a claim with the delivery carrier for merchandise lost or damaged during transit. Winters will assist Purchaser by supplying any information necessary for submission of a claim. It is the responsibility of the Purchaser to comply with all laws and regulations, Federal, State and Local, governing resale of products sold by Winters. NSF Charge: \$38.00 per returned check/ payment. Repayments must be by cashier check or money order.

On request, all parts in Winters Performance Products, Inc. inventory and/or catalog are available in super strength heat treated steel (300,000/350,000 P.S.I. tensile strength) @ extra cost and special order. Refer to machinery handbook for strengths of other materials.

RACING IS A DANGEROUS SPORT THAT CAN RESULT IN SERIOUS INJURY OR DEATH. THE ULTIMATE RESPONSIBILITY FOR PARTICIPANT AND VEHICLE SAFETY LIES WITH THE PARTICIPANT.







We invite you to explore our other winning product lines.

Winters Performance 1580 Trolley Road York, PA 17408 USA P: 717-764-9844 F: 717-764-0617 wintersperformance.com Catalog #WP2, VOL. 8



